KONGU ENGINEERING COLLEGE

(Autonomous Institution Affiliated to Anna University, Chennai)

PERUNDURAI ERODE – 638 060

TAMILNADU INDIA



REGULATIONS, CURRICULUM & SYLLABI - 2020 (CHOICE BASED CREDIT SYSTEM) (For the students admitted during 2020 - 2021 and onwards)

BACHELOR OF SCIENCE DEGREE IN SOFTWARE SYSTEMS

DEPARTMENT OF COMPUTER TECHNOLOGY-UG

7K©NGU

Amuring the Best



INDEX

SI.No.	Contents	Page No.
1.	VISION AND MISSION OF THE INSTITUTE	2
2.	QUALITY POLICY	2
3.	VISION AND MISSION OF THE DEPARTMENT	2
4.	PROGRAM EDUCATIONAL OBJECTIVES (PEOs)	2
5.	PROGRAM OUTCOMES (POs)	3
6.	PROGRAM SPECIFIC OUTCOMES (PSOs)	4
7.	REGULATIONS 2020	5
8.	CURRICULUM BREAKDOWN STRUCTURE	21
9.	CATEGORISATION OF COURSES	22
10.	SCHEDULING OF COURSES	24
11.	MAPPING OF COURSES WITH PROGRAM OUTCOMES	25
12.	CURRICULUM OF BSc – COMPUTER SYSTEMS AND DESIGN	27
13.	DETAILED SYLLABUS	34

KONGU ENGINEERING COLLEGE PERUNDURAI ERODE – 638 060 (Autonomous)

INSTITUTE VISION

To be a centre of excellence for development and dissemination of knowledge in Applied Sciences, Technology, Engineering and Management for the Nation and beyond.

INSTITUTE MISSION

We are committed to value based Education, Research and Consultancy in Engineering and Management and to bring out technically competent, ethically strong and quality professionals to keep our Nation ahead in the competitive knowledge intensive world.

QUALITY POLICY

We are committed to

- Provide value based quality education for developing the student as a competent and responsible citizen.
- Contribute to the nation and beyond through the state-of-the-art technology.
- Continuously improve our services.

DEPARTMENT OF COMPUTER TECHNOLOGY -UG

VISION

To become a technologically competent centre in the domain of Computer Science to take care of the global industrial needs.

MISSION

Department of Computer Technology-UG is committed to:

- MS1: Develop inventive, proficient, ethical and quality conscious Software professionals
- MS2: Produce stake holders who can contribute to technological development and social upliftment
- MS3: Provide students with the state-of-art technologies to excel in academics to meet the IT industrial needs

PROGRAM EDUCATIONAL OBJECTIVES (PEOs)

Graduate of Software Systems will:

- PEO1: Flourish in Software profession and/or pursue post-graduation
- PEO2: Exhibit professional competency and contribute to the intellectual foundation of software engineering discipline
- PEO3: Live and work as contributing, well-rounded member of society

MS\PEO	PEO1	PEO2	PEO3
MS1	3	3	3
MS2	3	3	2
MS3	3	3	2
	1 Clicht O Ma	danata 2 Cubata	untial

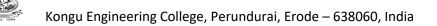
MAPPING OF MISSION STATEMENTS (MS) WITH PEOs

1 -Slight, 2 -Moderate, 3 -Substantial

PROGRAM OUTCOMES (POs)

Graduates of Software Systems will:

- **PO1** Engineering knowledge: Apply the knowledge of mathematics, science, engineering fundamentals, and an engineering specialization to the solution of complex engineering problems
- **PO2 Problem analysis:** Identify, formulate, research literature, and analyze complex engineering problems reaching substantiated conclusions using first principles of mathematics, natural sciences, and engineering sciences
- **PO3 Design/development of solutions:** Design solutions for complex engineering problems and design system components or processes that meet the specified needs with appropriate consideration for the public health and safety, and the cultural, societal, and environmental considerations
- **PO4** Conduct investigations of complex problems: Use research-based knowledge and research methods including design of experiments, analysis and interpretation of data, and synthesis of the information to provide valid conclusions
- **PO5** Modern tool usage: Create, select, and apply appropriate techniques, resources, and modern engineering and IT tools including prediction and modeling to complex engineering activities with an understanding of the limitations
- **PO6** The engineer and society: Apply reasoning informed by the contextual knowledge to assess societal, health, safety, legal and cultural issues and the consequent responsibilities relevant to the professional engineering practice
- **PO7** Environment and sustainability: Understand the impact of the professional engineering solutions in societal and environmental contexts, and demonstrate the knowledge of, and need for sustainable development
- **PO8** Ethics: Apply ethical principles and commit to professional ethics and responsibilities and norms of the engineering practice
- **PO9** Individual and team work: Function effectively as an individual
- **PO10** Communication: Communicate effectively on complex engineering activities with the engineering community and with society at large
- **PO11 Project management and finance:** Demonstrate knowledge and understanding of the engineering and management principles and apply these to one's own work
- **PO12** Life-long learning: Recognize the need for and have the preparation and ability to engage in independent and life-long learning in the broadest context of technological change



PROGRAM SPECIFIC OUTCOMES (PSOs)

Graduates of Software Systems will:

- **PSO1** Design, develop and manage the problems in the field of Software engineering using Programming, project management and analysis skills.
- **PSO2** Create, provide robust solutions for the complex industrial problems using effective project management skills.

PEO\P O	PO1	PO2	PO3	PO4	PO5	PO6	PO7	PO8	PO9	PO1 0	PO1 1	PO1 2	PSO 1	PSO 2
PEO1	2	3	3	1	1	1	2	3	3	2	2	1	3	2
PEO2	1	2	3	1	1	2	1	1	2	2	1	2	2	3
PEO3	1	1	1	1	1	1	1	3	2	2	1	3	3	2

MAPPING OF PEOS WITH POS AND PSOS

1 -Slight, 2 -Moderate, 3 -Substantial



KONGU ENGINEERING COLLEGE, PERUNDURAI, ERODE – 638060

(An Autonomous Institution Affiliated to Anna University)

REGULATIONS 2020

CHOICE BASED CREDIT SYSTEM AND OUTCOME BASED EDUCATION

BACHELOR OF SCIENCE (BSc) DEGREE PROGRAMMES

These regulations are applicable to all candidates admitted into BSc Degree programmes from the academic year 2020 – 2021 onwards.

1. DEFINITIONS AND NOMENCLATURE

In these Regulations, unless otherwise specified:

- i. "University" means ANNA UNIVERSITY, Chennai.
- ii. "College" means KONGU ENGINEERING COLLEGE.
- iii. "Programme" means Bachelor of Science (BSc) Degree programme
- iv. "Branch" means specialization or discipline of BSc Degree Programme, like Computer Systems and Design, Information Systems and Software Systems.
- v. "Course" means a Theory / Theory cum Practical / Practical course that is normally studied in a semester like Mathematics, C Programming, etc.
- vi. "Credit" means a numerical value allocated to each course to describe the candidate's workload required per week.
- vii. "Grade" means the letter grade assigned to each course based on the marks range specified.
- viii. "Grade point" means a numerical value (0 to 10) allocated based on the grade assigned to each course.
- ix. "Principal" means Chairman, Academic Council of the College.
- x. "Controller of Examinations" means authorized person who is responsible for all examination related activities of the College.
- xi. "Head of the Department" means Head of the Department concerned of the College.

2. PROGRAMMES AND BRANCHES OF STUDY

The BSc programmes and branches of study approved by Anna University, Chennai are offered by the College.

Programme	Branch
	Computer Systems and Design
BSc	Information Systems
	Software Systems

3. ADMISSION REQUIREMENTS

Candidates for admission to the first semester of the BSc Programme shall be required to have passed the Higher Secondary Examination (academic / vocational) of the (10+2) curriculum prescribed by the appropriate authority of Govt. of Tamil Nadu or any examination of any other authority accepted by the Anna University, Chennai as equivalent thereto

4. STRUCTURE OF PROGRAMMES

4.1 Categorisation of Courses

The BSc programme shall have a curriculum with syllabi comprising of theory, theory cum practical, practical courses in each semester, professional skills training, project work, internship, etc. that have been approved by the Board of Studies and Academic Council of the College. All the programmes have well defined Programme Outcomes (PO), Programme Specific Outcomes (PSO) and Programme Educational Objectives (PEOs) as per Outcome Based Education (OBE). The content of each course is designed based on the Course Outcomes (CO). The courses shall be categorized as follows:

- i. Humanities and Social Sciences (HS) including Management Courses
- ii. Basic Science (BS) Courses
- iii. Engineering Science (ES) Courses
- iv. Professional Core (PC) Courses
- v. Professional Elective (PE) Courses
- vi. Open Elective (OE) Courses
- vii. Employability Enhancement Courses (EC) like Project work, Professional Skills/Industrial Training, Entrepreneurships/Start ups and Internship in Industry or elsewhere
- viii. Audit Courses (AC)
- ix. Mandatory Courses (MC) like Induction Training Program

4.2 Credit Assignment

4.2.1. Credit Assignment

Each course is assigned certain number of credits as follows:

Contact period per week	Credits
1 Lecture / Tutorial Period	1
2 Practical Periods	1
2 Project Work Periods	1
40 Training / Internship Periods	1

The minimum number of credits to complete the BSc programme is 130.

4.3 Employability Enhancement Courses

A candidate shall be offered with the employability enhancement courses like project work, internship, professional skills training/ industrial training, internship and entrepreneurships/start ups during the programme to gain/exhibit the knowledge/skills.

4.3.1 Professional Skills Training/Industrial Training/ Entrepreneurships/Start Ups

A candidate may be offered with appropriate training courses imparting programming skills, communication skills, problem solving skills, aptitude skills, etc. It is offered in two phases as phase I in third semester and phase II in fourth semester including vacation periods and each phase can carry two credits.

(OR)

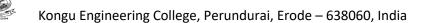
A candidate may be allowed to go for training at research organizations or industries for a required number of hours in third semester vacation period. Such candidate can earn two credits for this training course in place of Professional Skills Training course II in fourth semester. He/She shall attend Professional Skills Training Phase I in third semester and can earn two credits.

(OR)

A candidate may be allowed to set up a start up and working part-time for the start ups by applying his/her innovations and can become a student entrepreneur during BSc programme. Candidates can set up their start up from third semester onwards either inside or outside of the college. Such student entrepreneurs may earn a maximum of 2 credits per semester for two semesters each in place of either Professional Skills Training I or Professional Skills Training II. The area in which the candidate wants to initiate a start up may be interdisciplinary or multidisciplinary. The progress of the startup shall be evaluated by a panel of members constituted by the Principal through periodic reviews.

4.3.2 Internships

The curriculum enables a candidate to go for full time internship during a part of fifth semester and/or entire final semester and can earn credits through it for



his/her academics vide clause 7.6, 7.7 and clause 7.11.

A candidate is permitted to go for full time internship in fifth semester with the following condition: The candidate shall complete a part of the fifth semester courses with a total credit of about 50% of the total credits of fifth semester including Project Work I in the first two months from the commencement of the seventh semester under fast track mode. The balance credits required to complete the fifth semester shall be earned by the candidate through either approved Value Added Courses /Online courses / Self Study Courses or Add/Drop courses as per clause 4.4 and clause 4.5 respectively.

A candidate is permitted to go for full time internship during sixth semester in place of Project Work II. Such candidate shall earn the minimum number of credits required to complete sixth semester other than project/internship through either approved Value Added Courses /Online courses / Self Study Courses or Add/Drop courses as per clause 4.4 and clause 4.5 respectively. The number of credits for the internship same as that of Project Work in the final semester.

Assessment procedure is to be followed as specified in the guidelines approved by the Academic Council.

4.4 Value Added Courses / Online Courses / Self Study Courses

The candidate may optionally undergo Value Added Courses / Online Courses / Self Study Courses as elective courses.

- **4.4.1 Value Added Courses:** Value Added courses each with One / Two credits shall be offered by the college with the prior approval from the Board of Studies. Candidates can earn a maximum of three credits through value added courses during the entire duration of the programme.
- **4.4.2 Online Courses:** Candidates may be permitted to earn credits for online courses, offered by NPTEL / SWAYAM / a University / Other Agencies, approved by the Board of Studies.
- **4.4.3** Self Study Courses: The Department may offer an elective course as a self study course. The syllabus of the course shall be approved by the Board of Studies. However, mode of assessment for a self study course will be the same as that used for other courses. The candidates shall study such courses on their own under the guidance of member of the faculty. Self study course is limited to one per semester.
- **4.4.4** The elective courses in the final year may be exempted if a candidate earns the required credits vide clause 4.4.1, 4.4.2 and 4.4.3 by registering the required number of courses in advance (up to fifth semester).
- **4.4.5** A candidate can earn a maximum of 24 credits through all value added courses, online courses and self study courses.

4.5 Flexibility to Add or Drop Courses

- **4.5.1** A candidate has to earn the total number of credits specified in the curriculum of the respective programme of study in order to be eligible to obtain the degree. However, if the candidate wishes, then the candidate is permitted to earn more than the total number of credits prescribed in the curriculum of the candidate's programme.
- **4.5.2** From the fourth to sixth semesters the candidates have the option of registering for additional elective courses or dropping of already registered additional elective courses within two weeks from the start of the semester. Add / Drop is only an option given to the candidates. Total number of credits of such courses during the entire programme of study cannot exceed six.
- **4.6** Maximum number of credits the candidate can enroll in a particular semester cannot exceed 30 credits.
- **4.7** The blend of different courses shall be so designed that the candidate at the end of the programme would have been trained not only in his / her relevant professional field but also would have developed to become a socially conscious human being.
- **4.8** The medium of instruction, examinations and project report shall be English.

5. DURATION OF THE PROGRAMME

- **5.1** A candidate is normally expected to complete the BSc Degree programme in 6 consecutive semesters/3 Years, but in any case not more than 10 semesters/5 Years.
- **5.2** Each semester shall consist of a minimum of 90 working days including continuous assessment test period. The Head of the Department shall ensure that every teacher imparts instruction as per the number of periods specified in the syllabus for the course being taught.
- **5.3** The total duration for completion of the programme reckoned from the commencement of the first semester to which the candidate was admitted shall not exceed the maximum duration specified in clause 5.1 irrespective of the period of break of study (vide clause 11) or prevention (vide clause 9) in order that the candidate may be eligible for the award of the degree (vide clause 16). Extension beyond the prescribed period shall not be permitted.

6. COURSE REGISTRATION FOR THE EXAMINATION

6.1 Registration for the end semester examination is mandatory for courses in the current semester as well as for the arrear courses failing which the candidate will not be permitted to move on to the higher semester. This will not be applicable for the courses which do not have an end semester examination.



- **6.2** The candidates who need to reappear for the courses which have only continuous assessment shall enroll for the same in the subsequent semester, when offered next, and repeat the course. In this case, the candidate shall attend the classes, satisfy the attendance requirements (vide clause 8), earn continuous assessment marks. This will be considered as an attempt for the purpose of classification.
- **6.3** If a candidate is prevented from writing end semester examination of a course due to lack of attendance, the candidate has to attend the classes, when offered next, and fulfill the attendance requirements as per clause 8 and earn continuous assessment marks. If the course, in which the candidate has a lack of attendance, is an elective, the candidate may register for the same or any other elective course in the subsequent semesters and that will be considered as an attempt for the purpose of classification.

7. ASSESSMENT AND EXAMINATION PROCEDURE FOR AWARDING MARKS

7.1 The BSc programmes consist of Theory Courses, Theory cum Practical courses, Practical courses, Project Work, Industrial / Professional Training, Internship and Entrepreneurships/ Start ups. Performance in each course of study shall be evaluated based on (i) Continuous Assessments (CA) throughout the semester and (ii) End Semester Examination (ESE) at the end of the semester except for the courses which are evaluated based on continuous assessment only. Each course shall be evaluated for a maximum of 100 marks as shown below:

Sl. No.	Category of Course	Continuous Assessment Marks	End Semester Examination Marks
1.	Theory / Practical	50	50
2.	Theory cum Practical	The distribution of marks based on the credit weigh theory and practical compo	ntage assigned to
3.	Professional Skills Training / Industrial Training / Entrepreneurships / Start ups / Internships/Mandatory Course	100	
4.	Project Work I / Project Work II	50	50
5.	Value Added Course	The distribution of marks shall be decided based on	
6.	All other Courses	the credit weightage assigned	

7.2 Examiners for setting end semester examination question papers for theory courses, theory cum practical courses and practical courses and evaluating end semester examination answer scripts, project works, internships and entrepreneurships/start ups shall be appointed by the Controller of Examinations after obtaining approval from the Principal.

7.3 Theory Courses

For all theory courses out of 100 marks, the continuous assessment shall be 50 marks and the end semester examination shall be for 50 marks. However, the end semester examinations shall be conducted for 100 marks and the marks obtained shall be reduced to 50. The continuous assessment tests shall be conducted as per the schedule laid down in the academic schedule. Three tests shall be conducted for 50 marks each and reduced to 30 marks each. The total of the continuous assessment marks and the end semester examination marks shall be rounded off to the nearest integer.

Sl. No.	Туре	Max. Marks	Remarks
	Test - I	30	
1.	Test - II	30	Average of best two
	Test - III	30	
2.	Tutorial	15	Should be of Open Book/Objective Type. Average of best 4 (or more, depending on the nature of the course, as may be approved by Principal)
3.	Assignment / Paper Presentation in Conference / Seminar / Comprehension / Activity based learning / Class notes	05	To be assessed by the Course Teacher based on any one type.
	Total	50	Rounded off to the one decimal place

7.3.1 The assessment pattern for awarding continuous assessment marks shall be as follows:

However, the assessment pattern for awarding the continuous assessment marks may be changed based on the nature of the course and is to be approved by the Principal.

- **7.3.2** A reassessment test or tutorial covering the respective test or tutorial portions may be conducted for those candidates who were absent with valid reasons (Hospitalised / Sports or any other reason approved by the Principal).
- **7.3.3** The end semester examination for theory courses shall be for duration of three hours.

7.4 Theory cum Practical Courses

For courses involving theory and practical components, the evaluation pattern as per the clause 7.1 shall be followed. Depending on the nature of the course, the end semester examination shall be conducted for theory and the practical components. The apportionment of continuous assessment and end semester examination marks shall be decided based on the credit weightage assigned to theory and practical components.

7.5 Practical Courses

For all practical courses out of 100 marks, the continuous assessment shall be for 50 marks and the end semester examination shall be for 50 marks. Every exercise / experiment shall be evaluated based on the candidate's performance during the practical class and the candidate's records shall be maintained.

7.5.1 The assessment pattern for awarding continuous assessment marks for each course shall be decided by the course coordinator based on rubrics of that particular course, and shall be based on rubrics for each experiment.

7.6 **Project Work II**

- **7.6.1** Project work shall be assigned to a single candidate or to a group of candidates not exceeding 4 candidates in a group. Candidates can opt for full time internship (vide clause 7.11) in lieu of project work II. The project work is mandatory for all the candidates.
- **7.6.2** The Head of the Department shall constitute review committee for project work. There shall be two assessments by the review committee during the semester. The candidate shall make presentation on the progress made by him/her before the committee.
- **7.6.3** The continuous assessment and end semester examination marks for Project Work and the Viva-Voce Examination shall be distributed as below.

		Continuous (Max. 5	End Semester Examination (Max. 50 Marks)						
Zeroth	1 Review	Review I (Max 20 Marks)		Review II (Max. 30 Marks)		Report Evaluation (Max. 20 Marks)	Viva - Voce (Max. 30 Marks)		
Rv. Com	Guide	Review Committee (excluding guide)	Guide	Review Committee (excluding guide)	Guide	Ext. Exr.	Guide	Exr.1	Exr.2
0	0	10	10	15	15	20	10	10	10

- **7.6.4** The Project Report prepared according to approved guidelines and duly signed by the Guide and Project Co-ordinator shall be submitted to Head of the Department. The candidate(s) must submit the project report within the specified date as per the academic schedule of the semester. If the project report is not submitted within the specified date then the candidate is deemed to have failed in the Project Work and redo it in the subsequent semester.
- **7.6.5** If a candidate fails to secure 50% of the continuous assessment marks in the project work, he / she shall not be permitted to submit the report for that particular semester and shall have to redo it in the subsequent semester and satisfy attendance requirements.
- **7.6.6** The project work shall be evaluated based on the project report submitted by the candidate in the respective semester and viva-voce examination by a committee consisting of two examiners and guide of the project work.
- 7.6.7 If a candidate fails to secure 50 % of the end semester examination marks in the



project work, he / she shall be required to resubmit the project report within 30 days from the date of declaration of the results and a fresh viva-voce examination shall be conducted as per clause 7.6.6.

7.6.8 A copy of the approved project report after the successful completion of viva-voce examination shall be kept in the department library.

7.7 **Project Work I**

The Project Work I shall be evaluated based on continuous assessment and end semester examinations. The evaluation method shall be same as that of the Project Work II as per clause 7.6.

7.8 Industrial Training

After completion of Industrial training, the candidate shall submit a brief report on the training undergone and a certificate obtained from the organization concerned. The evaluation will be made based on this report and a Viva-Voce Examination. A copy of the certificate (issued by the Organization) submitted by the candidate shall be attached to the mark list and sent to Controller of Examinations by the respective Head of the Department.

Continuous Assessment (Max. 100 Marks)						
Report Evaluation (Max. 40 Marks)	Viva - Voce (Max. 60 Marks)					
Review Committee	Guide	Review Committee				
40	20	40				

7.9 Professional Skills Training

Phase I training shall be conducted for minimum 80 hours in 2nd semester vacation and during 3rd semester. Phase II training shall be conducted for minimum 80 hours in 3rd semester vacation and during 4th semester. The evaluation procedure shall be approved by the board of the offering department and Principal.

7.10 Innovations/ Entrepreneurships/ Start ups

A start up/business model may be started by a candidate individually or by a group of maximum of three candidates during the programme vide clause 4.3.1. The head of the department concerned shall assign a faculty member as a mentor for each start up.

A review committee shall be formed by the Principal for reviewing the progress of the start ups / business models, innovativeness, etc. The review committee can recommend the appropriate grades for academic performance for the candidate(s) involved in the start ups. This course shall carry a maximum of two credits in third semester and two credits in fourth semester respectively and shall be evaluated through continuous assessments for a maximum of 100 marks vide clause 7.1. A report about the start ups to be submitted to the review committee for evaluation for each start up and the marks will be given to Controller of Examinations after getting approval from Principal.



Kongu Engineering College, Perundurai, Erode – 638060, India

7.11 Internships

Each candidate shall submit a brief report about the internship undergone and a certificate issued from the organization concerned at the time of Viva-voce examination to the review committee. The evaluation method shall be same as that of the Project Work II as per clause 7.6.

7.12 Value Added Course

Two assessments shall be conducted during the value added course duration by the offering department concerned.

7.13 Online Course

The Board of Studies will provide methodology for the evaluation of the online courses. The Board can decide whether to evaluate the online courses through continuous assessment and end semester examination or through end semester examination only. In case of credits earned through online mode from NPTEL / SWAYAM / a University / Other Agencies approved by Chairman, Academic Council, the credits may be transferred and grades shall be assigned accordingly.

7.14 Self Study Course

The member of faculty approved by the Head of the Department shall be responsible for periodic monitoring and evaluation of the course. The course shall be evaluated through continuous assessment and end semester examination. The evaluation methodology shall be the same as that of a theory course.

7.15 Audit Course

A candidate may be permitted to register for specific course not listed in his/her programme curriculum and without undergoing the rigors of getting a 'good' grade, as an Audit course, subject to the following conditions.

The candidates can register only one Audit course in a semester starting from second semester subject to a maximum of two courses during the entire programme of study. Such courses shall be indicated as 'Audit' during the time of Registration itself. Only courses currently offered for credit to other branches candidates can be audited.

A course appearing in the curriculum of a candidate cannot be considered as an audit course. However, if a candidate has already met the Professional Elective and Open Elective credit requirements as stipulated in the curriculum, then, a Professional Elective or an Open Elective course listed in the curriculum and not taken by the candidate for credit can be considered as an audit course.

Candidates registering for an audit course shall meet all the assessment and examination requirements (vide clause 7.3) applicable for a credit candidate of that course. Only if the candidate obtains a performance grade, the course will be listed in the semester Grade Sheet and in the Consolidated Grade Sheet along with the grade SF (Satisfactory). Performance grade will not be shown for the audit course.

Since an audit course has no grade points assigned, it will not be counted for the purpose of GPA and CGPA calculations.

7.16 Mandatory Course

A candidate shall attend and complete the induction training program of duration three weeks at the beginning of the first semester. It is mandatory for all candidates who have joined in various branches of BSc programme. No credits shall be given for such courses and shall be evaluated through continuous assessment tests only vide clause 7.1 for a maximum of 100 marks each. Since these courses have no grade points assigned, these courses will not be counted for the purpose of GPA and CGPA calculations.

8. REQUIREMENTS FOR COMPLETION OF A SEMESTER

- **8.1** A candidate who has fulfilled the following conditions shall be deemed to have satisfied the requirements for completion of a semester and permitted to appear for the examinations of that semester.
 - **8.1.1** Ideally, every candidate is expected to attend all classes and secure 100 % attendance. However, a candidate shall secure not less than 80 % (after rounding off to the nearest integer) of the overall attendance taking into account the total number of working days in a semester.
 - **8.1.2** A candidate who could not satisfy the attendance requirements as per clause 8.1.1 due to medical reasons (hospitalization / accident / specific illness) but has secured not less than 70 % in the current semester may be permitted to appear for the current semester examinations with the approval of the Principal on payment of a condonation fee as may be fixed by the authorities from time to time. The medical certificate needs to be submitted along with the leave application. A candidate can avail this provision only once during the entire duration of the degree programme.

A candidate who could not satisfy the attendance requirements as per clause 8.1.1 due to his/her entrepreneurships/ start ups activities, but has secured not less than 60 % in the current semester can be permitted to appear for the current semester examinations with the approval of the recommendation of review committee and Principal.

- **8.1.3** In addition to clause 8.1.1 or 8.1.2, a candidate shall secure not less than 60 % attendance in each course.
- **8.1.4** A candidate shall be deemed to have completed the requirements of study of any semester only if he/she has satisfied the attendance requirements (vide clause 8.1.1 to 8.1.3) and has registered for examination by paying the prescribed fee.
- 8.1.5 Candidate's progress is satisfactory.
- **8.1.6** Candidate's conduct is satisfactory and he/she was not involved in any indisciplined activities in the current semester.
- **8.2.** The candidates who do not complete the semester as per clauses from 8.1.1 to 8.1.6 except 8.1.3 shall not be permitted to appear for the examinations at the end of the semester and not be permitted to go to the next semester. They have to repeat the incomplete semester in next academic year.
- **8.3** The candidates who satisfy the clause 8.1.1 or 8.1.2 but do not complete the course as per clause 8.1.3 shall not be permitted to appear for the end semester examination of that course alone. They have to repeat the incomplete course in the subsequent semester when it is offered next.

9. REQUIREMENTS FOR APPEARING FOR END SEMESTER EXAMINATION

- **9.1** A candidate shall normally be permitted to appear for end semester examination of the current semester if he/she has satisfied the semester completion requirements as per clause 8, and has registered for examination in all courses of that semester. Registration is mandatory for current semester examinations as well as for arrear examinations failing which the candidate shall not be permitted to move on to the higher semester.
- **9.2** When a candidate is deputed for a National / International Sports event during End Semester examination period, supplementary examination shall be conducted for such a candidate on return after participating in the event within a reasonable period of time. Such appearance shall be considered as first appearance.
- **9.3** A candidate who has already appeared for a course in a semester and passed the examination is not entitled to reappear in the same course for improvement of letter grades / marks.

10. PROVISION FOR WITHDRAWAL FROM EXAMINATIONS

- **10.1** A candidate may, for valid reasons, be granted permission to withdraw from appearing for the examination in any regular course or all regular courses registered in a particular semester. Application for withdrawal is permitted only once during the entire duration of the degree programme.
- **10.2** The withdrawal application shall be valid only if the candidate is otherwise eligible to write the examination (vide clause 9) and has applied to the Principal for permission prior to the last examination of that semester after duly recommended by the Head of the Department.
- **10.3** The withdrawal shall not be considered as an appearance for deciding the eligibility of a candidate for First Class with Distinction/First Class.
- **10.4** If a candidate withdraws a course or courses from writing end semester examinations, he/she shall register the same in the subsequent semester and write the end semester examinations. A final semester candidate who has withdrawn shall be permitted to appear for supplementary examination to be conducted within reasonable time as per clause 14.
- **10.5** The final semester candidate who has withdrawn from appearing for project viva-voce for genuine reasons shall be permitted to appear for supplementary viva-voce examination within reasonable time with proper application to Controller of Examinations and on payment of prescribed fee.

Kongu Engineering College, Perundurai, Erode – 638060, India

11. PROVISION FOR BREAK OF STUDY

- **11.1** A candidate is normally permitted to avail the authorised break of study under valid reasons (such as accident or hospitalization due to prolonged ill health or any other valid reasons) and to rejoin the programme in a later semester. He/She shall apply in advance to the Principal, through the Head of the Department, stating the reasons therefore, in any case, not later than the last date for registering for that semester examination. A candidate is permitted to avail the authorised break of study only once during the entire period of study for a maximum period of one year. However, in extraordinary situation the candidate may apply for additional break of study not exceeding another one year by paying prescribed fee for the break of study.
- **11.2** The candidates permitted to rejoin the programme after break of study / prevention due to lack of attendance shall be governed by the rules and regulations in force at the time of rejoining.
- **11.3** The candidates rejoining in new Regulations shall apply to the Principal in the prescribed format through Head of the Department at the beginning of the readmitted semester itself for prescribing additional/equivalent courses, if any, from any semester of the regulations in-force, so as to bridge the curriculum in-force and the old curriculum.
- **11.4** The total period of completion of the programme reckoned from the commencement of the semester to which the candidate was admitted shall not exceed the maximum period specified in clause 5 irrespective of the period of break of study in order to qualify for the award of the degree.
- **11.5** If any candidate is prevented for want of required attendance, the period of prevention shall not be considered as authorized break of study.
- **11.6** If a candidate has not reported to the college for a period of two consecutive semesters without any intimation, the name of the candidate shall be deleted permanently from the college enrollment. Such candidates are not entitled to seek readmission under any circumstances.

12. PASSING REQUIREMENTS

- **12.1** A candidate who secures not less than 50 % of total marks (continuous assessment and end semester examination put together) prescribed for the course with a minimum of 45 % of the marks prescribed for the end semester examination in all category of courses vide clause 7.1 except for the courses which are evaluated based on continuous assessment only shall be declared to have successfully passed the course in the examination.
- **12.2** A candidate who secures not less than 50 % in continuous assessment marks prescribed for the courses which are evaluated based on continuous assessment only shall be declared to have successfully passed the course. If a candidate secures less than 50% in the continuous assessment marks, he / she shall have to re-enroll for the same in the subsequent semester and satisfy the attendance requirements.



12.3 For a candidate who does not satisfy the clause 12.1, the continuous assessment marks secured by the candidate in the first attempt shall be retained and considered valid for subsequent attempts. However, from the fourth attempt onwards the marks scored in the end semester examinations alone shall be considered, in which case the candidate shall secure minimum 50 % marks in the end semester examinations to satisfy the passing requirements, but the grade awarded shall be only the lowest passing grade irrespective of the marks secured.

13. REVALUATION OF ANSWER SCRIPTS

A candidate shall apply for a photocopy of his / her semester examination answer script within a reasonable time from the declaration of results, on payment of a prescribed fee by submitting the proper application to the Controller of Examinations. The answer script shall be pursued and justified jointly by a faculty member who has handled the course and the course coordinator and recommended for revaluation. Based on the recommendation, the candidate can register for revaluation through proper application to the Controller of Examinations. The Controller of Examinations will arrange for revaluation and the results will be intimated to the candidate concerned. Revaluation is permitted only for Theory courses and Theory cum Practical courses where end semester examination is involved.

14. SUPPLEMENTARY EXAMINATION

If a candidate fails to clear all courses in the final semester after the announcement of final end semester examination results, he/she shall be allowed to take up supplementary examinations to be conducted within a reasonable time for the courses of final semester alone, so that he/she gets a chance to complete the programme.

Range of % of Total Marks	Letter Grade	Grade Point
91 to 100	O (Outstanding)	10
81 to 90	A+ (Excellent)	9
71 to 80	A (Very Good)	8
61 to 70	B+ (Good)	7
50 to 60	B (Average)	6
Less than 50	RA (Reappear)	0
Satisfactory	SF	0
Withdrawal	W	-
Absent	AB	-
Shortage of Attendance in a course	SA	-

15. AWARD OF LETTER GRADES



The Grade Point Average (GPA) is calculated using the formula:

$$GPA = \frac{\sum [(course credits) \times (grade points)] \text{ for all courses in the specific semester}}{\sum (course credits) \text{ for all courses in the specific semester}}$$

The Cumulative Grade Point Average (CGPA) is calculated from first semester to final semester using the formula

CGPA=
$$\frac{\sum [(\text{course credits}) \times (\text{grade points})] \text{ for all courses in all the semesters so far}}{\sum (\text{course credits}) \text{ for all courses in all the semesters so far}}$$

The GPA and CGPA are computed only for the candidates with a pass in all the courses.

The GPA and CGPA indicate the academic performance of a candidate at the end of a semester and at the end of successive semesters respectively.

A grade sheet for each semester shall be issued containing Grade obtained in each course, GPA and CGPA.

A duplicate copy, if required can be obtained on payment of a prescribed fee and satisfying other procedure requirements.

Withholding of Grades: The grades of a candidate may be withheld if he/she has not cleared his/her dues or if there is a disciplinary case pending against him/her or for any other reason.

16. ELIGIBILITY FOR THE AWARD OF DEGREE

A candidate shall be declared to be eligible for the award of the BSc Degree provided the candidate has

- i. Successfully completed all the courses under the different categories, as specified in the regulations.
- ii. Successfully gained the required number of total credits as specified in the curriculum corresponding to the candidate's programme within the stipulated time (vide clause 5).
- iii. Successfully passed any additional courses prescribed by the Board of Studies whenever readmitted under regulations other than R-2020 (vide clause 11.3)
- iv. No disciplinary action pending against him / her.

17. CLASSIFICATION OF THE DEGREE AWARDED

17.1 First Class with Distinction:

- **17.1.1** A candidate who qualifies for the award of the degree (vide clause 16) and who satisfies the following conditions shall be declared to have passed the examination in First class with Distinction:
 - Should have passed the examination in all the courses of all the six semesters in the **First Appearance** within six consecutive semesters excluding the authorized break of study (vide clause 11) after the commencement of his / her study.
 - Withdrawal from examination (vide clause 10) shall not be considered as an appearance.
 - Should have secured a CGPA of not less than 8.50

Kongu Engineering College, Perundurai, Erode – 638060, India

- **17.1.2** A candidate who joins from other institutions on transfer or a candidate who gets readmitted and has to move from one regulations to another regulations and who qualifies for the award of the degree (vide clause 16) and satisfies the following conditions shall be declared to have passed the examination in First class with Distinction:
 - Should have passed the examination in all the courses of all the six semesters in the **First Appearance** within six consecutive semesters excluding the authorized break of study (vide clause 11) after the commencement of his / her study.
 - Submission of equivalent course list approved by the Board of studies.
 - Withdrawal from examination (vide clause 10) shall not be considered as an appearance.
 - Should have secured a CGPA of not less than 9.00

17.2 First Class:

A candidate who qualifies for the award of the degree (vide clause 16) and who satisfies the following conditions shall be declared to have passed the examination in First class:

- Should have passed the examination in all the courses of all six semesters within eight consecutive semesters excluding authorized break of study (vide clause 11) after the commencement of his / her study
- Withdrawal from the examination (vide clause 10) shall not be considered as an appearance.
- Should have secured a CGPA of not less than 7.00

17.3 Second Class:

All other candidates (not covered in clauses 17.1 and 17.2) who qualify for the award of the degree (vide clause 16) shall be declared to have passed the examination in Second Class.

17.4 A candidate who is absent for end semester examination in a course / project work after having registered for the same shall be considered to have appeared for that examination for the purpose of classification.

18. MALPRACTICES IN TESTS AND EXAMINATIONS

If a candidate indulges in malpractice in any of the tests or end semester examinations, he/she shall be liable for punitive action as per the examination rules prescribed by the college from time to time.

19. AMENDMENTS

Notwithstanding anything contained in this manual, the Kongu Engineering College through the Academic council of the Kongu Engineering College, reserves the right to modify/amend without notice, the Regulations, Curricula, Syllabi, Scheme of Examinations, procedures, requirements, and rules pertaining to its BSc programme.



	CURRICULUM BREAKDOWN STRUCTURE								
Summary of Cr	Summary of Credit Distribution								
0.1			Sem	ester		Total	Curriculum Content		
Category	I	II	111	IV	v	VI	number of credits	(% of total number of credits of the program)	
HS	4	4					8	6.2	
BS	4	4					8	6.2	
ES	5	5					10	7.7	
PC	10	10	23	23	16	6	88	67.7	
PE					6	6	12	9.2	
EC			2	2			4	3	
Semesterwise Total	23	23	25	25	22	12	130	100	

Category	Abbreviation
Lecture hours per week	L
Tutorial hours per week	т
Practical, Project work, Internship, Professional Skill Training, Industrial Training hours per week	Р
Credits	C



	CATEGORISATION OF COURSES													
HUN	HUMANITIES AND SOCIAL SCIENCES AND MANAGEMENT STUDIES(HSMS), BASIC SCIENCES (BS),ENGINEERING SCIENCES(ES)													
SI.N o.	Course Code	Course Name	L	Т	Ρ	С	Sem							
1	20BCC11	Communicative English I	3	0	2	4	Ι							
2	20BCC21	Communicative English II	3	0	2	4								
3	20BCT11	Mathematics I	3	1	0	4	Ι							
4	20BCT21	Mathematics II	3	1	0	4	П							
5	20BCT12	Digital Principles and Logic Design	3	0	0	3	Ι							
6	20BCL11	Digital Principles and Logic Design Laboratory	0	0	4	2	Ι							
7	20BCT22	Basics of Electrical and Electronics Engineering	3	0	0	3	П							
8	20BCL21	Electrical and Electronics Engineering Laboratory	0	0	4	2								
		Total Credits to be earned				26								

		PROFESSIONAL CORE					
SI.N o.	Course Code	Course Name	L	Т	Р	С	Sem
1	20BCT13	C Programming	3	0	0	3	I
2	20BCT14	Web Programming	3	0	0	3	I
3	20BCL12	C Programming Laboratory	0	0	4	2	I
4	20BCL13	Web Programming Laboratory	0	0	4	2	I
5	20BCT23	Python Programming	3	0	0	3	
6	20BCT24	Data Structures	3	0	0	3	II
7	20BCL22	Python Programming Laboratory	0	0	4	2	II
8	20BCL23	Data Structures Laboratory	0	0	4	2	
9	20BCT31	Java Programming	3	0	0	3	
10	20BCT32	Operating Systems	3	0	0	3	
11	20BCT33	Database Management Systems	3	0	0	3	
12	20BCT34	Computer Organization	3	1	0	4	
13	20BCT35	Software Engineering	3	1	0	4	
14	20BCL31	Java Programming Laboratory	0	0	4	2	
15	20BCL32	Operating Systems Laboratory	0	0	4	2	
16	20BCL33	Database Management Systems Laboratory	0	0	4	2	
17	20BCT41	Open Source Programming	3	0	0	3	IV
18	20BCT42	Computer Networks	3	1	0	4	IV
19	20BST41	Software Testing	3	0	0	3	IV
20	20BCT44	Data Warehousing and Data Mining	3	1	0	4	IV
21	20BCT45	Object Oriented Analysis and Design	3	0	0	3	IV
22	20BCL41	Open Source Programming Laboratory	0	0	4	2	IV
23	20BSL41	Software Testing Laboratory	0	0	4	2	IV
24	20BCL43	Object Oriented Analysis and Design Laboratory	0	0	4	2	IV
25	20BCT51	Artificial Intelligence and Machine Learning	3	0	0	3	V
26	20BCT52	Mobile Application Development	3	0	0	3	V



27	20BCL51	Machine Learning Laboratory	0	0	4	2	V
28	20BCL52	Mobile Application Development Laboratory	0	0	4	2	V
29	20BSP51	Project Work I	0	0	`12	6	V
30	20BSP61	Project Work II/ Internship	0	0	`12	6	VI
		Total Credits to be earned				88	

		PROFESSIONAL ELECTIVE					
SI.N o.	Course Code	Course Name	L	Т	Ρ	С	Sem
		Elective I					
1	20BCE01	Cloud Computing	3	0	0	3	V
2	20BSE01	Software Quality Assurance	3	0	0	3	V
3	20BSE02	User Interface Design	3	0	0	3	V
		Elective II					
4	20BCE04	Internet of Things	3	0	0	3	V
5	20BSE03	Enterprise Resource Planning	3	0	0	3	V
6	20BSE04	Software Metrics	3	0	0	3	V
		Elective III					
7	20BCE07	Deep Learning	3	0	0	3	VI
8	20BSE05	Ethical Hacking	3	0	0	3	VI
9	20BCE09	Blockchain Technologies	3	0	0	3	VI
		Elective IV					
10	20BCE10	Big Data Analytics	3	0	0	3	VI
11	20BSE06	Agile Software Development	3	0	0	3	VI
12	20BCE12	Software Project Management	3	0	0	3	VI
	•	Total Credits to be earned				12	

	EMPLOYABILITY ENHANCEMENT COURSES (EC)Course CodeCourse NameLTPCSem20GEL31Professional Skills Training I2022III							
SI. No.		Course Name	L	т	Ρ	С	Sem	
1.	20GEL31	Professional Skills Training I	2	0	2	2	Ш	
2.	20GEL41	Professional Skills Training II	2	0	2	2	IV	
		Total Credits to be earned				4		



SCHEDULING OF COURSES - B.Sc. SOFTWARE SYSTEMS (Total Credit : 130)

Sem.	Course 1	Course 2	Course 3	Course 4	Course 5	Course 6	Course 7	Course 8	Course 9	Credit
I	20BCC11 Communicative English I (3-0-2-4)	20BCT11 Mathematics I (3-1-0-4)	20BCT12 Digital Principles and Logic Design (3-0-0-3)	20BCT13 C Programming (3-0-0-3)	20BCT14 Web Programming (3-0-0-3)	20MNT21 Student Induction Program (0-0-0-0)	20BCL11 Digital Principles and Logic Design Laboratory (0-0-4-2)	20BCL12 C Programming Laboratory (0-0-4-2)	20BCL13 Web Programming Laboratory (0-0-4-2)	23
11	20BCC21 Communicative English II (3-0-2-4)	20BCT21 Mathematics II (3-1-0-4)	20BCT22 Basics of Electrical and Electronics Engineering (3-0-0-3)	20BCT23 Python Programming (3-0-0-3)	20BCT24 Data Structures (3-0-0-3)	-	20BCL21 Electrical and Electronics Engineering Laboratory (0-0-4-2)	20BCL22 Python Programming Laboratory (0-0-4-2)	20BCL23 Data Structures Laboratory (0-0-4-2)	23
ш	20BCT31 Java Programming (3-0-0-3)	20BCT32 Operating Systems (3-0-0-3)	20BCT33 Database Management Systems (3-0-0-3)	20BCT34 Computer Organization (3-1-0-4)	20BCT35 Software Engineering (3-1-0-4)	20GEL31 Professional Skills Training I (2-0-2-2)	20BCL31 Java Programming Laboratory (0-0-4-2)	20BCL32 Operating Systems Laboratory (0-0-4-2)	20BCL33 Database Management Systems Laboratory (0-0-4-2)	25
IV	20BCT41 Open Source Programming (3-0-0-3)	20BCT42 Computer Networks (3-1-0-4)	20BST41 Software Testing (3-0-0-3)	20BCT44 Data Warehousing and Data Mining (3-1-0-4)	20BCT45 Object Oriented Analysis and Design (3-0-0-3)	20GEL41 Professional Skills Training II (2-0-2-2)	20BCL41 Open Source Programming Laboratory (0-0-4-2)	20BSL41 Software Testing Laboratory (0-0-4-2)	20BCL43 Object Oriented Analysis and Design Laboratory (0-0-4-2)	25
v	20BCT51 Artificial Intelligence and Machine Learning (3-0-0-3)	20BCT52 Mobile Application Development (3-0-0-3)	Elective I (3-0-0-3)	Elective II (3-0-0-3)	20BCL51 Machine Learning Laboratory (0-0-4-2)	-	20BCL52 Mobile Application Development Laboratory (0-0-4-2)	20BSP51 Project Work I (0-0-12-6)		22
VI	Elective III (3-0-0-3)	Elective IV (3-0-0-3)	20BSP61 Project Work II/ Internship (0-0-12-6)			-				12

MAPPING OF COURSES WITH PROGRAM OUTCOMES AND PROGRAM SPECIFIC OUTCOMES

Sem.	Course Code	Course Title	PO1	PO2	PO3	PO4	PO5	PO6	P07	PO8	PO9	PO10	PO11	PO12	PSO1	PSO2
1	20BCC11	Communicative English I				✓		~		~	✓	✓		✓	✓	✓
1	20BCT11	Mathematics I	~	✓	✓	✓	\checkmark							✓	~	\checkmark
1	20BCT12	Digital Principles and Logic Design	✓	✓	✓	✓		✓							~	\checkmark
1	20BCT13	C Programming	~	✓	✓	✓					~	~	\checkmark	✓	~	\checkmark
1	20BCT14	Web Programming	~	✓	✓	✓	✓	✓			✓				~	\checkmark
1	20MNT21	Student Induction Program						✓		✓				✓	~	\checkmark
1	20BCL11	Digital Principles and Logic Design Laboratory	~	~	~	~									~	~
1	20BCL12	C Programming Laboratory	✓	✓	✓	✓									✓	\checkmark
1	20BCL13	Web Programming Laboratory	\checkmark	✓	✓	✓									~	\checkmark
2	20BCC21	Communicative English II				✓		✓		✓	✓	~		✓	~	\checkmark
2	20BCT21	Mathematics II	~	✓	✓	✓	✓								\checkmark	\checkmark
2	20BCT22	Basics of Electrical and Electronics Engineering	~	~	~	~					~	~	~	~	~	~
2	20BCT23	Python Programming	✓	\checkmark	\checkmark	✓	\checkmark	\checkmark	\checkmark		\checkmark	\checkmark	~	~	\checkmark	\checkmark
2	20BCT24	Data Structures	~	✓	✓	✓									~	✓
2	20BCL21	Electrical and Electronics Engineering Laboratory	~	~	~	~									~	~
2	20BCL22	Python Programming Laboratory	\checkmark	✓	✓	✓									~	\checkmark
2	20BCL23	Data Structures Laboratory	\checkmark	✓	✓	✓									~	\checkmark
3	20BCT31	Java Programming	✓	\checkmark	✓	✓									~	\checkmark
3	20BCT32	Operating Systems	✓	✓	✓	✓	~								~	✓
3	20BCT33	Database Management Systems	~	✓	✓	✓									~	✓
3	20BCT34	Computer Organization	~	✓	✓	✓									~	✓
3	20BCT35	Software Engineering	~	✓	✓	✓									~	✓
3	20GEL31	Professional Skills Training I														
3	20BCL31	Java Programming Laboratory	✓	✓	✓	✓									✓	✓
3	20BCL32	Operating Systems Laboratory	✓	✓	✓	✓									✓	✓

Kongu Engineering College, Perundurai, Erode – 638060, India

3 208CL33 Database Management Systems Laboratory ✓	1984 KO	ngu Enginee	ring College, Perundurai, Erode – 638060, India			1								n	1	
4 20BCT42 Computer Networks ✓ <td>3</td> <td>20BCL33</td> <td>Database Management Systems Laboratory</td> <td>✓</td> <td>✓</td> <td>✓</td> <td>✓</td> <td></td> <td></td> <td></td> <td></td> <td></td> <td></td> <td></td> <td>√</td> <td>✓</td>	3	20BCL33	Database Management Systems Laboratory	✓	✓	✓	✓								√	✓
4 20BT1 Software Testing ·	4	20BCT41	Open Source Programming	✓	✓	\checkmark	✓								\checkmark	~
4 20BCT44 Data Warehousing and Data Mining ·	4	20BCT42	Computer Networks	✓	✓	\checkmark	✓								\checkmark	~
4 20BCT45 Object Oriented Analysis and Design ✓ </td <td>4</td> <td>20BST41</td> <td>Software Testing</td> <td>✓</td> <td>✓</td> <td>\checkmark</td> <td>✓</td> <td></td> <td></td> <td></td> <td></td> <td></td> <td></td> <td></td> <td>\checkmark</td> <td>\checkmark</td>	4	20BST41	Software Testing	✓	✓	\checkmark	✓								\checkmark	\checkmark
4 206CH4 Professional Skills Training –II Image: Section 2 Skills Training –II Image: Secion 2 Skills Training –II Image	4	20BCT44	Data Warehousing and Data Mining	✓	\checkmark	\checkmark	✓	✓	\checkmark		✓				\checkmark	\checkmark
4 20BCL41 Open Source Programming Laboratory ✓ <td>4</td> <td>20BCT45</td> <td>Object Oriented Analysis and Design</td> <td>✓</td> <td>✓</td> <td>\checkmark</td> <td>✓</td> <td>✓</td> <td></td> <td></td> <td></td> <td></td> <td></td> <td></td> <td>~</td> <td>~</td>	4	20BCT45	Object Oriented Analysis and Design	✓	✓	\checkmark	✓	✓							~	~
4 20BSL41 Software Testing Laboratory ·	4	20GEL41	Professional Skills Training –II													
1 208CL43 Object Oriented Analysis and Design Laboratory ✓	4	20BCL41	Open Source Programming Laboratory	✓	\checkmark	~	✓								\checkmark	\checkmark
4 20BCL43 Laboratory V	4	20BSL41	a b	✓	\checkmark	\checkmark	✓	✓							\checkmark	\checkmark
5 20BCT52 Mobile Application Development ·	4	20BCL43		~	~	~	~								~	~
520BCL51Machine Learning Laboratory✓✓✓ <t< td=""><td>5</td><td>20BCT51</td><td>Artificial Intelligence and Machine Learning</td><td>✓</td><td>\checkmark</td><td>\checkmark</td><td>✓</td><td></td><td></td><td></td><td></td><td>√</td><td>~</td><td>✓</td><td>\checkmark</td><td>✓</td></t<>	5	20BCT51	Artificial Intelligence and Machine Learning	✓	\checkmark	\checkmark	✓					√	~	✓	\checkmark	✓
5 20BC1521 Mobile Application Development Laboratory ✓	5	20BCT52	Mobile Application Development	✓	\checkmark	✓	✓								√	✓
520BCP51Project Work I✓✓✓	5	20BCL51	Machine Learning Laboratory	✓	✓	\checkmark	✓	✓							√	✓
620BCP61Internship / Project Work II✓✓✓<	5	20BCL52	Mobile Application Development Laboratory	✓	✓	\checkmark	✓								√	✓
Professional ElectivesImage: Constraint of the second	5	20BCP51	Project Work I	✓	✓	\checkmark	✓								√	✓
520BCE01Cloud Computing✓✓	6	20BCP61	Internship / Project Work II	✓	✓	\checkmark	✓								✓	✓
520BSE01Software Quality Assurance··· <th< td=""><td></td><td></td><td>Professional Electives</td><td></td><td></td><td></td><td></td><td></td><td></td><td></td><td></td><td></td><td></td><td></td><td></td><td></td></th<>			Professional Electives													
520BSE02User Interface Design \checkmark </td <td>5</td> <td>20BCE01</td> <td>Cloud Computing</td> <td>✓</td> <td>✓</td> <td>\checkmark</td> <td>✓</td> <td></td> <td></td> <td></td> <td></td> <td></td> <td></td> <td></td> <td>\checkmark</td> <td>✓</td>	5	20BCE01	Cloud Computing	✓	✓	\checkmark	✓								\checkmark	✓
5 20BCE04 Internet of Things ✓ </td <td>5</td> <td>20BSE01</td> <td>Software Quality Assurance</td> <td>✓</td> <td>✓</td> <td>\checkmark</td> <td>✓</td> <td></td> <td></td> <td></td> <td></td> <td></td> <td></td> <td></td> <td>\checkmark</td> <td>~</td>	5	20BSE01	Software Quality Assurance	✓	✓	\checkmark	✓								\checkmark	~
5 20BSE03 Enterprise Resource Planning ✓	5	20BSE02	User Interface Design	✓	✓	\checkmark	✓								\checkmark	✓
5 20BSE04 Software Metrics ✓ <td>5</td> <td>20BCE04</td> <td>Internet of Things</td> <td>✓</td> <td>✓</td> <td>\checkmark</td> <td>✓</td> <td></td> <td></td> <td></td> <td></td> <td></td> <td></td> <td></td> <td>\checkmark</td> <td>\checkmark</td>	5	20BCE04	Internet of Things	✓	✓	\checkmark	✓								\checkmark	\checkmark
6 20BCE07 Deep Learning ✓	5	20BSE03	Enterprise Resource Planning	✓	✓	\checkmark	✓				✓	\checkmark			\checkmark	✓
6 20BSE05 Ethical Hacking ✓	5	20BSE04	Software Metrics	✓	✓	\checkmark	✓								\checkmark	\checkmark
6 20BCE09 Blockchain Technologies ✓	6	20BCE07	Deep Learning	✓	✓	\checkmark	~								\checkmark	~
6 20BCE10 Big Data Analytics Image: Comparison of the second secon	6	20BSE05	Ethical Hacking	✓	\checkmark	\checkmark	✓						\checkmark		\checkmark	~
	6	20BCE09	Blockchain Technologies	\checkmark	\checkmark	✓	~	\checkmark	✓		✓				\checkmark	~
	6	20BCE10	Big Data Analytics	✓	\checkmark	\checkmark	✓	\checkmark	✓		✓				\checkmark	~
6 20BSE06 Agile Software Development v v v v v v v v v v v v v v v v v v v	6	20BSE06	Agile Software Development	✓	✓	~	✓	✓			✓		✓	✓	✓	✓
6 20BCE12 Software Project Management Image: second se	6	20BCE12	Software Project Management	✓	✓	\checkmark					✓	✓	✓		✓	✓

(For the candidates admitted from academic year 2020-21 onwards)

	Semest	er I							
Course	Course Title	Но	urs/V	Veek	Credit	Maximum Marks			
Code		L	Т	Ρ		CA	ESE	Total	
Theory/Theo	ory with Practical								
20BCC11	Communicative English I	3	0	2	4	50	50	100	
20BCT11	Mathematics I	3	1	0	4	50	50	100	
20BCT12	Digital Principles and Logic Design	3	0	0	3	50	50	100	
20BCT13	C Programming	3	0	0	3	50	50	100	
20BCT14	Web Programming	3	0	0	3	50	50	100	
Practical / E	mployability Enhancement								
20BCL11	Digital Principles and Logic Design Laboratory	0	0	4	2	50	50	100	
20BCL12	C Programming Laboratory	0	0	4	2	50	50	100	
20BCL13	Web Programming Laboratory	0	0	4	2	50	50	100	
20MNT21	Student Induction Program	-	-	-	-	100	0	100	
	Total Credits to be earned				23		•		

(For the candidates admitted from academic year 2020-21 onwards)

	Semester	II							
Course Code	Course Title	Но	urs / V	Veek	Credit	Maximum Mark			
		L	Т	Р		CA	ESE	Total	
Theory/Theor	y with Practical								
20BCC21	Communicative English II	3	0	2	4	50	50	100	
20BCT21	Mathematics II	3	1	0	4	50	50	100	
20BCT22	Basics of Electrical and Electronics Engineering	3	0	0	3	50	50	100	
20BCT23	Python Programming	3	0	0	3	50	50	100	
20BCT24	Data Structures	3	0	0	3	50	50	100	
Practical / Em	ployability Enhancement								
20BCL21	Electrical and Electronics Engineering Laboratory	0	0	4	2	50	50	100	
20BCL22	Python Programming Laboratory	0	0	4	2	50	50	100	
20BCL23	Data Structures Laboratory	0	0	4	2	50	50	100	
	Total Credits to be earned	•			23			-	

(For the candidates admitted from academic year 2020-21 onwards)

	Semeste	er III							
Course	Course Title	Но	urs/V	Veek	Credit	Maximum Marks			
Code		L	Т	Ρ		CA	ESE	Total	
Theory/Theo	ory with Practical								
20BCT31	Java Programming	3	0	0	3	50	50	100	
20BCT32	Operating Systems	3	0	0	3	50	50	100	
20BCT33	Database Management Systems	3	0	0	3	50	50	100	
20BCT34	Computer Organization	3	1	0	4	50	50	100	
20BCT35	Software Engineering	3	1	0	4	50	50	100	
Practical / E	mployability Enhancement								
20BCL31	Java Programming Laboratory	0	0	4	2	50	50	100	
20BCL32	Operating Systems Laboratory	0	0	4	2	50	50	100	
20BCL33	Database Management Systems Laboratory	0	0	4	2	50	50	100	
20GEL31	Professional Skills Training I *	0	0	0	2	100	0	100	
	Total Credits to be earned				25				

*80 hours of training

(For the candidates admitted from academic year 2020-21 onwards)

	Semester	IV							
Course	Course Title	Но	urs/V	Veek	Credit	Maximum Marks			
Code		L	Т	Р		CA	ESE	Total	
Theory/Theo	ory with Practical								
20BCT41	Open Source Programming	3	0	0	3	50	50	100	
20BCT42	Computer Networks	3	1	0	4	50	50	100	
20BST41	Software Testing	3	0	0	3	50	50	100	
20BCT44	Data Warehousing and Data Mining	3	1	0	4	50	50	100	
20BCT45	Object Oriented Analysis and Design	3	0	0	3	50	50	100	
Practical / E	mployability Enhancement								
20BCL41	Open Source Programming Laboratory	0	0	4	2	50	50	100	
20BSL41	Software Testing Laboratory	0	0	4	2	50	50	100	
20BCL43	Object Oriented Analysis and Design Laboratory	0	0	4	2	50	50	100	
20GEL41	Professional Skills Training II *	0	0	0	2	100	0	100	
	Total Credits to be earned				25				

*80 hours of training

KONGU ENGINEERING COLLEGE, PERUNDURAI, ERODE - 638 060

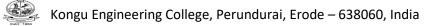
(Autonomous)

B.Sc. SOFTWARE SYSTEMS

CURRICULUM UNDER REGULATIONS 2020

(For the candidates admitted from academic year 2020-21 onwards)

	Semes	ter V						
Course Code	Course Title	Но	Hours / Week			Maximum Marks		
		L	Т	Р	Credit	CA	ESE	Total
Theory/Theo	ory with Practical							
20BCT51	Artificial Intelligence and Machine Learning	3	0	0	3	50	50	100
20BCT52	Mobile Application Development	3	0	0	3	50	50	100
	Elective I	3	0	0	3	50	50	100
	Elective II	3	0	0	3	50	50	100
Practical / E	mployability Enhancement							
20BCL51	Machine Learning Laboratory	0	0	4	2	50	50	100
20BCL52	Mobile Application Development Laboratory	0	0	4	2	50	50	100
20BSP51	Project Work I	0	0	12	6	50	50	100
Total Credits to be earned					22			



(For the candidates admitted from academic year 2020-21 onwards)

Semester VI									
Course Code	Course Title	Hours / Week			Credit	Maximum Marks			
		L	Т	Ρ		CA	ESE	Total	
Theory/Theory with Practical									
	Elective III	3	0	0	3	50	50	100	
	Elective IV	3	0	0	3	50	50	100	
Practical / Employability Enhancement									
20BSP61	Project Work II	0	0	12	6	50	50	100	
Total Credits to be earned					12				

Total Credits: 130

(For the candidates admitted from academic year 2021-22 onwards)

	Semeste	er I						
Course Code	Course Title	Но	Hours / Week			Maximum Marks		
		L	Т	Ρ		CA	ESE	Total
Theory/Theo	ory with Practical							
20BCC11	Communicative English I	3	0	2	4	50	50	100
20BCT11	Mathematics I	3	1	0	4	40	60	100
20BCT12	Digital Principles and Logic Design	3	0	0	3	40	60	100
20BCT13	C Programming	3	0	0	3	100	0	100
20BCT14	Web Programming	3	0	0	3	40	60	100
Practical / E	mployability Enhancement							
20BCL11	Digital Principles and Logic Design Laboratory	0	0	4	2	60	40	100
20BCL12	C Programming Laboratory	0	0	4	2	100	0	100
20BCL13	Web Programming Laboratory	0	0	4	2	60	40	100
20MNT21	Student Induction Program	-	-	-	-	100	0	100
Total Credits to be earned					23			

(For the candidates admitted from academic year 2021-22 onwards)

Semester II								
Course Code	Course Title	Но	Hours / Week			Maximum Marks		
		L	Т	Р		CA	ESE	Total
Theory/Theory with Practical								
20BCC21	Communicative English II	3	0	2	4	50	50	100
20BCT21	Mathematics II	3	1	0	4	40	60	100
20BCT22	Basics of Electrical and Electronics Engineering	3	0	0	3	40	60	100
20BCT23	Python Programming	3	0	0	3	100	0	100
20BCT24	Data Structures	3	0	0	3	40	60	100
Practical / Em	ployability Enhancement							
20BCL21	Electrical and Electronics Engineering Laboratory	0	0	4	2	60	40	100
20BCL22	Python Programming Laboratory	0	0	4	2	100	0	100
20BCL23	Data Structures Laboratory	0	0	4	2	60	40	100
Total Credits to be earned								-

(For the candidates admitted from academic year 2021-22 onwards)

Semester III								
Course Code	Course Title	Но	Hours / Week			Maximum Marks		
		L	Т	Ρ	-	CA	ESE	Total
Theory/Theo	ory with Practical							
20BCT31	Java Programming	3	0	0	3	40	60	100
20BCT32	Operating Systems	3	0	0	3	40	60	100
20BCT33	Database Management Systems	3	0	0	3	40	60	100
20BCT34	Computer Organization	3	1	0	4	40	60	100
20BCT35	Software Engineering	3	1	0	4	40	60	100
Practical / E	mployability Enhancement							
20BCL31	Java Programming Laboratory	0	0	4	2	100	0	100
20BCL32	Operating Systems Laboratory	0	0	4	2	60	40	100
20BCL33	Database Management Systems Laboratory	0	0	4	2	60	40	100
20GEL31	Professional Skills Training I *	0	0	0	2	100	0	100
Total Credits to be earned					25			

*80 hours of training

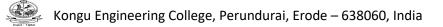
(For the candidates admitted from academic year 2021-22 onwards)

	Semester IV													
Course	Course Title	Но	urs/V	Veek	Credit	Maximum Marks								
Code		Т	Р		CA	ESE	Total							
Theory/Theo	ory with Practical													
20BCT41	Open Source Programming	3	0	0	3	40	60	100						
20BCT42	Computer Networks	3	1	0	4	40	60	100						
20BST41	Software Testing	3	0	0	3	40	40 60							
20BCT44	Data Warehousing and Data Mining	3	1	0	4	40	100							
20BCT45	Object Oriented Analysis and Design	3	0	0	3	40	60	100						
Practical / E	mployability Enhancement													
20BCL41	Open Source Programming Laboratory	0	0	4	2	60	40	100						
20BSL41	Software Testing Laboratory	0	0	4	2	60	40	100						
20BCL43	Object Oriented Analysis and Design Laboratory	0	0	4	2	60	40	100						
20GEL41	Professional Skills Training II *	0	0	0	2	100	0	100						
	Total Credits to be earned				25									

*80 hours of training

(For the candidates admitted from academic year 2021-22 onwards)

	Semeste	er V							
Course	Course Title	Но	urs / V	Veek	Credit	Maximum Marks			
Code		L	Т	Р		CA	ESE	Total	
Theory/Theo	ory with Practical								
20BCT51	Artificial Intelligence and Machine Learning	3	0	0	3	40	60	100	
20BCT52	Mobile Application Development	3	0	0	3	40	60	100	
	Elective I	3	0	0	3	40	60	100	
	Elective II	3	0	0	3	40	60	100	
Practical / E	mployability Enhancement								
20BCL51	Machine Learning Laboratory	0	0	4	2	60	40	100	
20BCL52	Mobile Application Development Laboratory	0	0	4	2	60	40	100	
20BSP51	Project Work I	0	0	12	6	50	50	100	
	Total Credits to be earned				22				

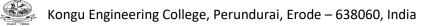


(For the candidates admitted from academic year 2021-22 onwards)

	Semester VI													
Course	Course Title	Но	urs / V	Veek	Credit	Maximum Marks								
Code		L	Т	Ρ		CA	ESE	Total						
Theory/Theo	ry with Practical													
	Elective III	3	0	0	3	40	60	100						
	Elective IV	3	0	0	3	40	60	100						
Practical / E	nployability Enhancement													
20BSP61	Project Work II	0	0	12	6	50	50	100						
	Total Credits to be earned			12										

LIST OF PROFESSIONAL ELECTIVE COURSES

Course		Но	urs/W	eek	Cradit
Code	Course Title	L	Т	Р	Credit
	SEMESTER 5				
	Elective I				
20BCE01	Cloud Computing	3	0	0	3
20BSE01	Software Quality Assurance	3	0	0	3
20BSE02	User Interface Design	3	0	0	3
	SEMESTER 5				
	Elective II				
20BCE04	Internet of Things	3	0	0	3
20BSE03	Enterprise Resource Planning	3	0	0	3
20BSE04	Software Metrics	3	0	0	3
	SEMESTER 6				
	Elective III				
20BCE07	Deep Learning	3	0	0	3
20BSE05	Ethical Hacking	3	0	0	3
20BCE09	Blockchain Technologies	3	0	0	3
	SEMESTER 6				
	Elective IV				
20BCE10	Big Data Analytics	3	0	0	3
20BSE06	Agile Software Development	3	0	0	3
20BCE12	Software Project Management	3	0	0	3



20BCC11 - COMMUNICATIVE ENGLISH I

Programme & Branch	B.Sc & Computer Systems and Design, Information Systems &Software Systems	Sem.	Category	L	Т	Р	Credit
Prerequisites	Nil		HS	3	0	2	4

Preamble To employ techniques of active reading, effective speaking and integrate ideas through writing skills. Learners can gain confidence to communicate in formal forum effectively and write long passages independently.

UNIT –I

Grammar and Vocabulary: Identifying and changing parts of speech - Verbs: main and auxiliary, regular and irregular, Finite and non-finite - Reading: Prediction and Surveying - Writing: Filling an application form - Essays - Activities: Listening: Types of listening - Speaking: Talking about oneself, one's family, friends and favorite persons.

UNIT –II

Grammar and Vocabulary: Tenses - Prefixes and Suffixes - Synonyms and Antonyms - Reading: Types: Skimming, Scanning, Word-by-word and Speed - Writing: Describing persons, places and products and processes - Activities: Listening: Process of listening - Speaking: Presentation.

UNIT– III

Grammar and Vocabulary: Active and Passive voice - Impersonal Passive - Reported Speech – Reading: Reading Comprehension - Paraphrasing - Writing: Warnings and Instructions - Activities: Listening: Effective listening strategies - Speaking: TED talk.

UNIT– IV

Grammar and Vocabulary: Abbreviations and Acronyms – Structure of captions / slogans - Prepositions - Reading: Intensive reading and Note-making - Writing: Informal and Formal Letters: Enquiry and placing order - Activities: Listening: Gap filling activity while listening - Speaking: Narration of an event - Description of a product

UNIT– V

Grammar and Vocabulary: Connectives and Discourse Markers and Text organization - Sentence Patterns in English – Punctuations - Reading: Tongue twisters - Rearranging jumbled sentences - Writing: E-mails – Preparing the transcript for a speech - Activities: Listening: Listening to a lecture and taking notes – Speaking: Describing a picture.

List of Exercises / Experiments :

Liste	ening/ DVD, podcasts and Authentic Videos	Speaking
1	People saying 'hello' and giving personal information; BBC programme about people around the world	Self-introduction, giving personal information and talking about important people in one's life
2	Listening to celebrity talk	Talking about role models, leaders, thinkers, musicians, singers, actors and people in the news
3	Listening to talks related to leisure, hobbies, travel and life in a country; travel shows	Talking about places one has visited and would like to go
4	Listening to discussions of current topics and social issues; people living on the edge	Presentation on a topic of social relevance
5	Listening to models of welcome address, introduction of guests and proposing vote of thanks in a function	Giving welcome address / introduction / vote of thanks for a given context
6	Listening to real or imaginary stories; The Chilean Miners' rescue	Narrating an event or a story
7	Listening to descriptions of technological gadgets; Days that shook the world	Describing a scientific invention or a piece of technology
8	Stand-up comedy; Mr. Beans; Miranda	Anecdotes and examples of wit and humour
9	Learning a new language; study habits	Talking about various aspects of language
10	Goal-setting; motivation, positive thinking and time management	Understanding and explaining the meaning of famous quotes

TEXT BOOK:

Lecture:45, Practical:30, Total:75

9

9

9

9

9

1. Sanjay Kumar and Pushp Lata, "Communication Skills", 2nd Edition, New Delhi: Oxford University Press, 2015.



REFERENCES:

- 1. Raymond Murphy, "Essential English Grammar: Reference and Practice for South Asian Students", 2nd Edition, Cambridge: Cambridge University Press, 2012.
- 2. GlennisPye, "Vocabulary in Practice, Parts 1 and 2", 1stEdition, Cambridge: Cambridge University Press, 2011.
- 3. DVD, podcasts and Authentic Videos

	SE OUTCOMES: npletion of the course, the students will be able to	BT Mapped (Highest Level)
CO1	identify and use content words which carry more meaning	Understanding (K2)
CO2	construct sentences in English	Applying (K3)
CO3	read short, simple messages and texts with complete understanding	Understanding (K2)
CO4	write at the sentence and paragraph level and beyond	Applying (K3)
CO5	speak in a given context	Applying (K3)
CO6	understand the pronunciation of the native speakers (English) about their real time experience after listening to the videos	Understanding (K2), Manipulation (S2)
C07	reconstruct information through writing after effectively listening	Evaluating (K5), Imitation (S1)
CO8	take part in various professional, academic, and cultural and social events	Analyzing (K4), Manipulation (S2)

	Mapping of COs with POs and PSOs													
COs/POs	P01	PO2	PO3	PO4	PO5	PO6	P07	PO8	PO9	PO10	PO11	PO12	PSO1	PSO2
CO1				1		2		1	2	3		3	1	1
CO2				1		2		1	2	3		3	1	1
CO3				1		2		1	3	3		3	1	1
CO4				1		2		1	3	3		3	1	1
CO5				1		2		1	3	3		3	1	1
1 – Slight, 2 –	– Slight, 2 – Moderate, 3 – Substantial, BT– Bloom"s Taxonomy													

	ASSESSMENT PATTERN – THEORY													
Test / Bloom's Category*	Remembering (K1) %	Understanding (K2) %	Applying (K3) %	Analyzing (K4) %	Evaluating (K5) %	Creating (K6) %	Total %							
CAT1	10	10	50	-	-	30	100							
CAT2	10	10	50	-	-	30	100							
CAT3	10	10	50	-	-	30	100							
ESE	10	10	50	-	-	30	100							

* ±3% may be varied (CAT 1, 2, 3 – 50 marks & ESE – 100 marks)

20BCT11 - MATHEMATICS I

Programme & Branch	B.Sc & Computer Systems and Design, Information Systems & Software Systems	Sem.	Category	L	Т	Р	Credit
Prerequisites	Nil		BS	3	1	0	4

Preamble To the course aims to formulate and solve problems using matrices, differential equations and Fitting a best curve to the given data. Eventually the course provides a thorough understanding in solving real world problems using numerical methods

UNIT –I Matrices:

Characteristic Equation of a matrix - Eigen values and Eigen vectors of real matrix - Properties of Eigen values and Eigen vectors(statement and problems only) - Cayley-Hamilton Theorem(statement only) - Orthogonal Matrices - Orthogonal Transformation of Symmetric matrix to diagonal form - Quadratic forms - Reduction of Quadratic form to Canonical form by Orthogonal reduction.

UNIT –II Ordinary Differential Equations:

Linear differential equations of second order with constant coefficients when the RHS is e^{ax}, sin(ax), cos(ax), xⁿ (n>0), e^{ax}sin(bx), e^{ax}cos(bx) - Differential equations with variable coefficients (Euler's Cauchy Type only).

UNIT-III Curve Fitting:

Evaluation of constants by the method of group averages: Fitting a straight line - Equations involving three constants of the form $y=a+bx+cx^2$, $y=ax^b+c$, $y=ab^x+c$ and $y=ae^{bx}+c$ - Method of least squares: Fitting a straight line - Fitting a parabola.

UNIT-IV Solution of Algebraic and Transcendental Equations:

Bisection method - Newton-Raphson method - Regula Falsi method - System of Simultaneous Linear Equations: Direct Methods: Gauss elimination method - Gauss Jordan method. Iterative methods: Gauss Jacobi method - Gauss Seidel method.

UNIT-V Interpolation:

Interpolation with equal intervals: Newton-Gregory forward and backward difference formula - Gauss forward and backward interpolation formula - Newton's divided difference method for unequal intervals - Lagrange's interpolation formula.

Lecture:45, Tutorial:15, Total:60

9+3

9+3

9+3

9+3

9+3

1. Veerarajan T., "Engineering Mathematics for first year", 3rd Edition, Tata McGraw-Hill, New Delhi, 2012 for Units I & II.

2. Kandasamy P., Thilagavathy K., Gunavathy K., "Numerical Methods", 3rd Edition, S.Chand & Co, New Delhi, 2016 for Units III, IV, V.

REFERENCES:

TEXT BOOK:

- 1. Kandasamy P., Thilagavathy K., Gunavathy K., "Engineering Mathematics", S.Chand & Co, New Delhi, 2015.
- 2. Jain M.K., Iyenkar S.R.K., Jain R.K., "Numerical Methods for Scientific and Engineering Computation", 6th Edition, New Age International, New Delhi, 2004.

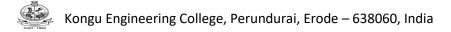


	SE OUTCOMES: npletion of the course, the students will be able to	BT Mapped (Highest Level)
CO1	interpret the basics of matrix and finding the Eigen values and Eigen Vector of a real matrix	Applying (K3)
CO2	solve the second order linear differential equations	Analyzing (K4)
CO3	fitting a curve to the given data using different methods	Applying (K3)
CO4	solve polynomial, transcendental equations numerically	Analyzing (K4)
CO5	illustrate interpolation techniques for equal and unequal intervals	Applying (K3)

	Mapping of COs with POs and PSOs													
COs/POs	P01	PO2	PO3	PO4	PO5	PO6	P07	PO8	PO9	PO10	PO11	PO12	PSO1	PSO2
CO1	3	2	1	1								1	2	3
CO2	3	3	2	2	1							1	3	3
CO3	3	2	1	1								1	2	3
CO4	3	3	2	2	1							1	3	3
CO5	3	2	1	1								1	2	3
1 – Slight, 2 –	Modera	ate, 3 –	Substar	ntial, BT	– Bloom	n"s Taxo	nomy							

	ASSESSMENT PATTERN – THEORY												
Test / Bloom's Category*	Remembering (K1) %	Understanding (K2) %	Applying (K3) %	Analyzing (K4) %	Evaluating (K5) %	Creating (K6) %	Total %						
CAT1	20	30	30	20			100						
CAT2	10	40	30	20			100						
CAT3	20	20	40	20			100						
ESE	20	30	30	20			100						

* ±3% may be varied (CAT 1, 2, 3 – 50 marks & ESE – 100 marks)



20BCT12 - DIGITAL PRINCIPLES AND LOGIC DESIGN

Programme & Branch	B.Sc & Computer Systems and Design, Information Systems & Software Systems	Sem.	Category	L	Т	Р	Credit
Prerequisites	Nil		ES	3	0	0	3

Preamble To deal with the basic principles of number systems and Boolean algebra and to exemplify the fundamental concepts of combinational and synchronous sequential logic circuits.

UNIT –I Digital Systems and Logic Gates:

Digital systems - Binary Numbers -Number Base Conversions - Decimal Numbers - Octal and Hexadecimal Numbers - Complement of Numbers: 1's Complement - 2's Complement. Binary codes - Digital logic gates.

UNIT –II Boolean Algebra and Minimization Techniques:

Introduction to Boolean Algebra - Basic theorems and properties of Boolean Algebra - Boolean Functions - Canonical and Standard Forms. Gate-Level Minimization: The Map method - Two, Three, Four Variable K-Map - Product Of Sums Simplification - Don't care conditions - NAND and NOR Implementation

UNIT– III Combinational Logic:

Introduction - Combinational circuits - Analysis of Combinational Circuits - Design: Half Adder - Full Adder - Half Subtractor - Full Subtractor - Decoders - Encoders - Multiplexers - Demultiplexer.

UNIT-IV Synchronous Sequential Logic:

Introduction - Sequential circuits - Storage Elements - Latches: SR Latch - D latch. Flip-Flops: SR Flip-Flop - D Flip-Flop - JK Flip-Flop - T Flip-Flop. Analysis of Clocked Sequential Circuits: Analysis of D Flip-Flops - Analysis of T Flip-Flops

UNIT– V Registers and Counters:

Registers - Types of Shift Registers: SISO - SIPO - PISO - PIPO - Universal Shift Register - Binary Synchronous Counters using T and D Flip flops - Ring Counters - Johnson Counter.

TEXT BOOK:

Total: 45

9

9

9

9

9

1. Mano M. Morris and Ciletti D. Michael, "Digital Design", 6th Edition, Pearson India Education Pvt.Ltd., Uttar Pradesh, 2019.

REFERENCES:

1. Floyd L.Thomas, "Digital Fundamentals", 11th Edition, Pearson Education, Delhi, 2018.

2. Givone Donald D., "Digital Principles and Design", Tata McGraw-Hill Education, Delhi, 2017.

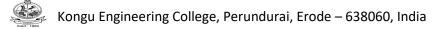
	COURSE OUTCOMES: On completion of the course, the students will be able to						
CO1	solve problems related to number base conversions and binary codes.	Understanding (K2)					
CO2	apply the concept of Boolean algebra and to implement minimization techniques.	Applying (K3)					
CO3	design the basic combinational circuits.	Applying (K3)					
CO4	analyze the functions of basic flip-flops.	Analyzing (K4)					
CO5	apply the concepts of registers and counters.	Applying (K3)					

	Mapping of COs with POs and PSOs													
COs/POs	P01	PO2	PO3	PO4	PO5	PO6	P07	PO8	PO9	PO10	PO11	PO12	PSO1	PSO2
CO1	2	1											1	2
CO2	3	2	1	1		1							2	3
CO3	3	2	1	1		1							2	3
CO4	3	2	1	1		1							2	3
CO5	3	2	1	1		1							2	3
1 – Slight 2 –	- Slight 2 - Moderate 3 - Substantial BT- Bloom"s Taxonomy													

1 – Slight, 2 – Moderate, 3 – Substantial, BT– Bloom^{*}s Taxonomy

		ASSESSMENT P	ATTERN – TH	EORY			ASSESSMENT PATTERN – THEORY												
Test / Bloom's Category*	Remembering (K1) %	Understanding (K2) %	Applying (K3) %	Analyzing (K4) %	Evaluating (K5) %	Creating (K6) %	Total %												
CAT1	30	40	30	-			100												
CAT2	30	30	30	10			100												
CAT3	30	40	20	10			100												
ESE	30	30	30	10			100												

* ±3% may be varied (CAT 1, 2, 3 – 50 marks & ESE – 100 marks)



20BCT13 - C PROGRAMMING

Programme & Branch	B.Sc & Computer Systems and Design, Information Systems & Software Systems	Sem.	Category	L	Т	Р	Credit
Prerequisites	Nil	Ι	PC	3	0	0	3

Preamble This course introduces the c programming and emphasizes on developing c programs using looping and conditional statements, structures, unions, functions, array, pointers and files.

UNIT –I Introduction to C:

Introduction – Structure of C Program – Files Used in C Program – Compiling and Executing C Programs – Comments – Tokens- Character Set and Keywords – Identifiers – Basic Data Types – Variables – Constants – Input / Output Statements – Operators – Type Conversion and Typecasting - Decision Control and Looping Statements: Conditional Branching Statements – Iterative Statements – Nested Loops – Break, Continue and goto Statements.

UNIT –II Functions and Array:

Functions: Introduction – Using Functions – Function Declaration - Function Definition - Function Call, Return Statement – Passing Parameters to Function – Scope of Variables – Storage Classes – Recursive Functions - Arrays: Introduction - Declaration – Accessing Elements –Storing Values – Passing Arrays to Function – Two Dimensional Arrays – Operations on Two Dimensional Arrays – Passing Two Dimensional Array to Functions.

UNIT– III String, Structure, Union and enum Data Types:

Introduction- Reading and Writing Strings – Suppressing Input – String Taxonomy – Arrays of strings – Structure, Union and Enumerated Data Types: Introduction – Nested Structures – Array of Structures - Self-Referential Structures – Unions – Union Inside Structure – Structure Inside Union – Enumerated data types.

UNIT-IV Pointers:

Understanding the Computers' Memory – Introduction to Pointers – Declaring Pointer Variables – Pointer Expression and Arithmetic – Null and Generic Pointers – Passing Arguments to Function – Pointers and Arrays – Difference Between Array Name and Pointer – Pointers and Strings – Array of Pointers – Pointers and 2D Arrays – Pointers to Pointers – Memory Allocation in C Programs – Memory Usage – Dynamic Memory Allocation – Drawbacks of Pointers.

UNIT-V Files:

Introduction –Using files in C – Read Data From Files – Writing Data to Files – Detecting the End-of-file – Error Handling during File Operations – Accepting Command Line Arguments – Functions for Selecting a Record Randomly – Renaming a File – Creating a Temporary File.

TEXT BOOK:

Total: 45

9

9

9

9

9

1. Reema Thareja, "Programming in C ", 2nd Edition, Oxford University Press, New Delhi, 2018. REFERENCES:

1.	Yashavant Kanetkar,"Let us C",	16th Edition, BPB Publications, 2018.

2. Balagurusamy E., "Programming in ANSI C", 7th Edition, Mc Graw Hill Education, 2017.




	COURSE OUTCOMES: On completion of the course, the students will be able to						
CO1	understand the basics of c programming using conditional and iterative statements.	Understanding (K2)					
CO2	apply functions to modularize the problem to provide solution to it and develop applications using array.	Applying (K3)					
CO3	implement structure, union and enum data structures for handling values of different data types and also perform various string operations.	Applying (K3)					
CO4	make use of pointers in functions, array and string.	Applying (K3)					
CO5	create text file, store and retrieve data from it.	Applying (K3)					

	Mapping of COs with POs and PSOs													
COs/POs	PO1	PO2	PO3	PO4	PO5	PO6	P07	PO8	PO9	PO10	PO11	PO12	PSO1	PSO2
CO1	2	1							1	2	2	1	2	3
CO2	3	2	1	1					2	3	3	2	2	3
CO3	3	2	1	1					2	3	3	2	2	3
CO4	3	2	1	1					2	3	3	2	3	2
CO5	3	2	1	1					2	3	3	2	2	3
I – Slight, 2 –	- Slight, 2 – Moderate, 3 – Substantial, BT– Bloom"s Taxonomy													

	ASSESSMENT PATTERN – THEORY												
Test / Bloom's Category*	Remembering (K1) %	Understanding (K2) %	Applying (K3) %	Analyzing (K4) %	Evaluating (K5) %	Creating (K6) %	Total %						
CAT1	20	20	60				100						
CAT2	10	30	60				100						
CAT3	15	25	60				100						
ESE	20	20	60				100						

* ±3% may be varied (CAT 1, 2, 3 – 50 marks & ESE – 100 marks)



20BCT14 - WEB PROGRAMMING

Programme& Branch	B.Sc – Computer Systems and Design, Information Systems & Software Systems	Sem.	Category	L	Т	Ρ	Credit
Prerequisites	Nil		PC	3	0	0	3

Preamble To impart the basic structure and design of webpage using HTML, CSS and scripting. It also emphasizes the client based web design

9

9

9

9

9

Total: 45

Unit– I Introduction to Web and HTML:

Definitions and History - Uniform Resource Locators - Hypertext Transfer Protocol - Web Servers. HTML: HTML Syntax -Structure of HTML Documents - HTML Elements – HTML5 Semantic Structure Elements.

Unit – II HTML Tables, Forms and Web Media:

HTML Tables - Styling Tables – Forms - Form Control Elements - Table and Form Accessibility. Web Media: Digital Representation of Images – Color Models – Image Concepts – File Formats – Audio and Video – HTML5 Canvas.

Unit – III Style Sheet:

Introduction to CSS - CSS Syntax - Location of Styles - Selectors - Interaction with Style Sheet - The Box Model – Background- Borders – Margin and Padding – Box Dimensions - CSS Text Styling.

Unit – IV CSS Layouts:

Normal Flow - Positioning Elements - Floating Elements – Constructing Multicolumn Layouts - Approaches to CSS Layout - Responsive Design – CSS Frameworks.

Unit – V Client Side Scripting and Dynamic HTML:

JavaScript: Introduction to JavaScript - JavaScript Design Principles – Inline, Embedded and External JavaScript - JavaScript Syntax - JavaScript Objects - Document Object Model (DOM) - Nodes - Document Object - Element Node Object - Modifying DOM Element - Additional Properties - JavaScript Events - Forms.

TEXT BOOK:

1. Randy Connolly and Ricardo Hoar, "Fundamentals of web development", 1st Edition, Pearson Education, 2015.

REFERENCES:

1. Robert W. Sebesta, "Programming the World Wide Web", 8th Edition, Pearson Education, 2015.

2. Paul Deitel, Harvey Deitel, Abbey Deitel, "Internet and World Wide Web-How to Program", 6th Edition, Pearson Education, 2020.

	COURSEOUTCOMES: On completion of the course, the students will be able to						
CO1	illustrate web technology concepts and web page designing using basic HTML tags	Understanding (K2)					
CO2	design web pages using tables, forms and web media	Applying (K3)					
CO3	develop web pages and apply styles using CSS	Applying (K3)					
CO4	design a web page with various flexible CSS layouts	Applying (K3)					
CO5	design dynamic pages and perform client validation using javascript	Applying (K3)					

Mapping of Cos with Pos and PSOs													
01 P	PO2	PO3	PO4	PO5	PO6	P07	PO8	PO9	PO10	P011	PO12	PSO1	PSO2
2	1											1	2
3	2	1	2	2	2							2	3
3	2	1	2	3	1							2	3
3	2	1	3	3	3							2	3
3	2	1	2	1	2							2	3
2 3 3	2 3 3 3 3 4 5 5 5 5 5 5 5 5	2 1 3 2 3 2 3 2 3 2	$ \begin{array}{c ccccccccccccccccccccccccccccccccccc$	1 2 3 2 1 2 3 2 1 2 3 2 1 3	1 2 3 2 4 2 5 2 6 2 7 2 7 3 7 3	1 2 2 2 3 2 1 2 2 3 2 1 2 3 1 3 2 1 3 3 3	1 2 2 2 3 2 1 2 2 3 2 1 2 3 1 3 2 1 3 3 3	1 2 1 2 2 2 3 2 1 2 2 2 3 2 1 2 3 1 3 2 1 3 3 3	1 2 1 2 2 2 3 2 1 2 2 2 3 2 1 2 3 1 3 2 1 3 3 3	1 2 2 2 2 3 2 1 2 2 2 3 2 1 2 3 1 3 2 1 3 3 3	1 2 1 2 2 2 3 2 1 2 2 2 1 3 2 1 2 3 1 1 3 2 1 3 3 3 1	1 2 1 2 2 2 3 2 1 2 2 2 3 2 1 2 3 1 3 2 1 3 3 3	1 1 1 1 1 3 2 1 2 2 2 2 3 2 1 2 3 1 2 2 3 2 1 3 3 3 2 2 2

1-Slight,2-Moderate,3-Substantial,BT-Bloom"sTaxonomy

		ASSESSMEN	FPATTERN-1	HEORY			
Test / Bloom's Category*	Remembering (K1)%	Understanding (K2)%	Applying (K3)%	Analyzing (K4)%	Evaluating (K5)%	Creating (K6)%	Total %
CAT1	30	30	36				100
CAT2	20	30	50				100
CAT3	25	35	40				100
ESE	20	30	50				100

*±3%may be varied (CAT 1,2,3–50 marks & ESE–100 marks)



20MNT21 - STUDENT INDUCTION PROGRAM

Programme& Branch	B.Sc - Computer Systems and Design, Information Systems and Software Systems	Sem.	Category	L	т	Р	Credit
Prerequisites	Nil		МС	2	0	0	0

To make the student to understand the meaning of happiness and prosperity for a human being. Also to facilitate the Preamble students to understand the harmony of human living and importance of the physical and mental strength through yoga and meditation.

Unit - I **Overview of College and Department:**

General facilities - Autonomous System - Curriculum Overview & Assessment - Outcome Based Education - Placement and Higher Education Opportunities-Entrepreneurship-Value Added Course-Online Course.

5

10

Unit - II **Universal Human Values:**

Holistic Development & Role of Education - Understanding Happiness - Understanding the Human Being – Self & Body - Understanding the Human Being – Activities of Self - Prosperity - Understanding Relationship Trust - Understanding Relationship Respect Understanding Relationship Other Feelings - Understanding Society - Understanding Nature Existence.

Unit - III Yoga and Meditation: 5 Introduction to Yoga - Objective - Physical Exercises: Need and Objectives of Simplified Physical Exercise - Types of Physical Exercises - Meditation: Qualities acquired through Meditation - Mental Health - Simple Meditation - Stress Management - Human Values: Self control - Self confidence - Honesty - Contentment - Humility - Modesty Tolerance - Adjustment - Sacrifice - Forgiveness Importance of Thought Process – Self Realization. Total: 20

	SE OUTCOMES: npletion of the course, the students will be able to	BT Mapped (Highest Level)
CO1	interpret the values and culture of the Institution	Understanding (K2)
CO2	understand the value of harmonious relationship based on trust, respect and other naturally acceptable feelings in human–human relationships and explore their role in ensuring a harmonious society.	Understanding (K2)
CO3	know the value holistic vision of life and take steps to develop physical and mental health.	Applying (K3)

Mapping of COs with POs and PS	SOs

COs /POs	PO1	PO2	PO3	PO4	PO5	PO6	P07	PO8	PO9	PO10	P011	PO12	PSO1	PSO2
CO1												1		
CO2						3		3				2		
CO3						3		3				3		
1 – Slight,	2 – Mod	lerate. 3	– Substa	antial. BT	- Bloom	n"s Taxo	onomv							

		ASSESSMENT	FPATTERN – T	HEORY				
Test / Bloom's Category*Remembering (K1) %Understanding (K2) %Applying (K3) %Analyzing (K4) %Evaluating (K4) %Creating (K5) %								
CAT	25	75		-	-	-	100	

CAT-100 marks



20BCL11 - DIGITAL PRINCIPLES AND LOGIC DESIGN LABORATORY

Programme& Branch	B.Sc - Computer Systems and Design, Information Systems & Software Systems	Sem.	Category	L	Т	Р	Credit
Prerequisites	NIL	I	ES	0	0	4	2

Preamble To provide the knowledge in the digital circuit design and implementation and to design the combinational and sequential circuits with the use of digital logic gates.

List of Exercises / Experiments:

1.	Verification of Logic Gates.
2.	Verification of Code Convertor.
3.	Verification of Parity Generator.
4.	Verification of Adder.
5.	Verification of Subtractor.
6.	Verification of Encoder and Decoder.
7.	Verification of Multiplexer and Demultiplexer.
8.	Verification of SR and JK Flip-flops.
9.	Verification of T and D Flip-flops.
10.	Verification of Binary and BCD counter.

Total: 60

REFERENCES/MANUAL/SOFTWARE:

Laboratory Manu

1.

Laboratory Manual	
-------------------	--

	RSE OUTCOMES: ompletion of the course, the students will be able to	BT Mapped (Highest Level)			
CO1	demonstrate various digital ICs and understand their operation.	Understanding (K2 Imitation (S1)			
CO2	design basic combinational circuits and verify their functionalities.	Applying (K3), Precision (S3)			
CO3	apply the design procedures to design basic sequential circuits.	Applying (K3), Precision(S3)			

	Mapping of COs with POs and PSOs													
COs/POs	P01	PO2	PO3	PO4	PO5	PO6	P07	PO8	PO9	PO10	PO11	PO12	PSO1	PSO2
CO1	2	1											1	2
CO2	3	2	1	1									2	3
CO3	3	2	1	1									2	3
1 – Slight, 2	2 – Mode	erate, 3	– Subs	tantial,	BT- Blo	om's T	axonon	ıy						



20BCL12 - C PROGRAMMING LABORATORY

Programme& Branch	B.Sc - Computer Systems and Design, Information Systems & Software Systems	Sem.	Category	L	Т	Р	Credit
Prerequisites	Nil		PC	0	0	4	2

Preamble This course provides the knowledge in c programming. It emphasizes on developing c programs by applying c programming concepts and features.

List of Exercises / Experiments:

1.	Implementation of conditional and looping statements:-							
1.	 a. Write a C program to display the cube of the number upto given an integer. b. Write a C program to display the number from 1 to 100 leaving the multiples of 5 using continue statement. 							
	c. Develop a C program to print the Floyd's Triangle. 1 01 101							
	0101 10101							
	d. Write a C program to display Pascal's triangle. 1							
	1 1 1 2 1 1 3 3 1 1 4 6 4 1							
2.	Implementation of conditional and looping statements:-							
	a. Write a C program to display the number in reverse order.							
	 b. Write a C program to find the sum of the series [1+x+x^2/2!+x^3/3!+]. c. Write a C program to read temperature in centigrade and display a suitable message according to temperature state below : 							
	Temp 0-10 then Very Cold weather							
	Temp 10-20 then Cold weather Temp 20-30 then Normal in Temp							
	Temp 30-40 then Its Hot							
	Temp >=40 then Its Very Hot							
	d. Write a C program to find the sum of numbers given as input until zero is entered using while loop and break statements.(If zero is entered break the loop.)							
3.	Implementation of function:							
	 a. Write a program in C to check armstrong and perfect numbers using the functions. b. Write a c program to implement call by value and call by reference to swap the values of two variables. 							
	 Write a C program to implement the recursion for finding the following i. Sum of n numbers 							
	ii. Counting the digits of a given number.iii. Calculating the power of any number							
4.	Implementation of array: a. Write a program in C to count a total number of duplicate elements in an array.							
	 b. Write a program in C to merge two arrays of same size sorted in descending order. c. Write a program in C to count the frequency of each element of an array. 							
5.	Implementation of array:							
	 a. Write a c program to get two matrices as input and perform the matrix multiplication. b. Write a program in C to find a subarray in a given array such that sum of the subarray elements should be equal to n. 							
	c. Write a program in C to find the smallest missing element in the given array after sorting.							
6.	 Implementation of String: a. Write a program in C to count total number of alphabets, digits and special characters in a string. b. Write a program in C to read a sentence and replace lowercase characters by uppercase and vice-versa. c. Write a program in C to Find the Frequency of Characters 							
7.	Implementation of Structure and Union:- a. Write a C program to calculate the salary of the Employee using Structure. Implement the following structure and create the employees as structure variables and calculate the salary. struct Employee							
	P.Sc. Computer Systems and Design Degulation Curriculum and Sullabus P2020 Dage E2							



	<pre>{ int Employee_id; char Employee_name[20]; char Department[20]; }; struct employee_salary { Float bp,da,hra,pf,np,gp; struct Employee e1; }; b. Write a C program to store and retrieve the book details using Union. c. Write a C program to implement the student structure and display the student grade. The Structure is given by union grade_obtained { char grade; ;; struct student { int rno; char name[20],course[10]; grade obtained grading; }; }; }</pre>
8.	 Implementation of Pointers: a. Write a program in C to demonstrate the use of &(address of) and *(value at address) operator. b. Write a program in C to store n elements in an array and print the elements using pointer. c. Write a program in C to print all permutations of a given string using pointers.
9.	 Implementation of Pointers: a. Write a program in C to show how a function returns the result of the function using reference. b. Write a C program to get numbers as input in two arrays of same size and perform their summation using pointers. c. Write a C program to store the games name and the description of the games in two string variables. As the length of the description is not known in advance use the malloc and realloc methods to store the description.
10.	 Implementation of file handling operations: a. Write a program in C to create and store information in a text file. b. Write a program in C to replace a specific line with another text in a file. c. Write a program in C to merge two files and write it in a new file.

REFERENCES/MANUAL/SOFTWARE:

Laboratory Manual

1.

Total: 60

	RSE OUTCOMES: ompletion of the course, the students will be able to	BT Mapped (Highest Level)
CO1	apply conditional statements, iterative statements, functions and array in solving real world problems	Applying(K3), Imitation(S1)
CO2	implement the structure, union, enum data structures based on the application and perform string operations.	Applying(K3), Precision(S3)
CO3	construct programs using pointers and files.	Applying(K3), Manipulation(S2)

	Mapping of COs with POs and PSOs													
COs/POs	PO1	PO2	PO3	PO4	PO5	PO6	P07	PO8	PO9	PO10	PO11	PO12	PSO1	PSO2
CO1	3	2	1	1									2	3
CO2	3	2	1	1									2	3
CO3	3	2	1	1									2	3
1 – Slight, 2	– Slight, 2 – Moderate, 3 – Substantial, BT- Bloom's Taxonomy													

20BCL13 - WEB PROGRAMMING LABORATORY

Programme& Branch	B.Sc - Computer Systems and Design, Information Systems & Software Systems	Sem.	Category	L	Т	Р	Credit
Prerequisites	Nil	Ι	PC	0	0	4	2

Preamble To provide knowledge in the core concepts of web designing for developing static as well as dynamic web applications and also in client side scripting.

List of Exercises / Experiments:

1.	Develop a	static web	page	for your	college	using	HTML.
----	-----------	------------	------	----------	---------	-------	-------

- 2. Design a web page using table formatting and images.
- 3. Develop a web page using form control elements.
- 4. Design a dynamic web page using inline and internal cascading style sheets.
- 5. Design a dynamic web page using external CSS.
- 6. Construct a multicolumn layout web page using CSS with a responsive design.
- 7. Write a javascript to validate the webpage.
- 8. Design a web page to provide alert messages using external and internal javascript.
- 9. Using DOM, add various elements and change the attributes of the web page dynamically when mouse event occurs.
- 10. Design a complete web application for ticket reservation system.

REFERENCES/MANUAL/SOFTWARE:

Total: 60

Laboratory Manual

1.

	COURSE OUTCOMES: On completion of the course, the students will be able to						
CO1	demonstrate the usage of basic HTML tags, tables, frames and forms	Applying(K3), Imitation(S1)					
CO2	implement cascading style sheets and javascript concepts	Applying(K3), Manipulation(S2)					
CO3	develop a simple and real time web application	Applying(K3), Precision(S3)					

	Mapping of COs with POs and PSOs													
COs/POs	PO1	PO2	PO3	PO4	PO5	PO6	P07	PO8	PO9	PO10	PO11	PO12	PSO1	PSO2
CO1	3	2	1	1									2	3
CO2	3	2	1	1									2	3
CO3	3	2	1	1									2	3
1 – Slight, 2	– Slight, 2 – Moderate, 3 – Substantial, BT- Bloom's Taxonomy													

20BCC21 - COMMUNICATIVE ENGLISH II

Programme& Branch	B.Sc - Computer Systems and Design, Information Systems & Software Systems	Sem.	Category	L	т	Р	Credit
Prerequisites	Nil	2	HS	3	0	2	4

Preamble To construct sentences effectively and facilitate to improve interpersonal skills of the learners. It can also provide good exposure in the field of communication.

Unit - I Grammar and Vocabulary:

Analogy - Meaning based classification of sentences - Assertive, Imperative, Interrogative and Exclamatory and Positive, Negative - **Reading:** Passages focusing on factual details, and features of text organization as well as gist, opinions and attitudes - **Writing:** Letter Writing: inviting guests, Job application with resume, seeking permission for Industrial Visit. **Activities: Listening:** Social Conversations - **Speaking:** Presentation

Unit - II Grammar and Vocabulary:

Homonyms and homophones - Subject-verb agreement - **Reading:** Gapped-text exercises - **Writing**: Graphic Presentation and Transcoding - Preparing proposals - **Activities: Listening:** Telephone conversations - **Speaking:** Role-Play.

Unit - III Grammar and Vocabulary :

Articles and determiners- Structure based classification of sentences: Simple, compound and complex - **Reading:** Multiplematching - **Writing:** Checklists – Memorandum – Designing brochures. **Activities: Listening:** Group Discussions -Speaking: Group Discussion.

Unit - IV Grammar and Vocabulary:

Error detection – Gerunds & Infinitives - **Reading:** Business English Certificate (BEC) type exercises - **Writing**: Technical / Standalone report - **Activities: Listening**: Motivational Talks - **Speaking**: Soft skills.

Unit - V Grammar and Vocabulary:

Single word substitution - Definitions – Purpose and function – Interpreting news / advertisement - **Reading:** International English Language Testing System (IELTS) type exercises - **Writing:** Special Reports: Types-Accident / Incident or Event, Trip, Lab and Inspection - **Activities: Listening:** TED Talks - Speaking: Mock-Interviews.

Lecture:45, Practical:30, Total:75

9

9

9

9

9

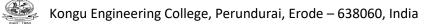
List of Exercises / Experiments : Listening/ DVD, podcasts and Authentic Speaking Videos 1 Professional Presentation: Talking about an unforgettable moment in one's life Preparation 2 Professional Presentation: Delivery Presenting a paper on a topic related to one's area of study 3 **Telephone Conversations** Role play or situational dialogues 4 Films / book excerpts Reviewing a film or a book 5 Group Discussion Participating in a GD 6 Generation of ideas Presenting innovative ideas on a given topic 7 Soft Skills Speaking on goal-setting, motivation, positive thinking, time and stress management, emotional intelligence, working in teams, conflict resolution, negotiation etc. 8 Creative Skills Presenting a poem or a project 9 Becoming an entrepreneur Talking about one's business plans or start-ups 10 Job Interview Answering mock interview questions

TEXT BOOK:

1. Sanjay Kumar and Pushp Lata, "Communication Skills", 2nd Edition, New Delhi: Oxford University Press, 2015.

REFERENCES:

1.	Raymond Murphy, "Intermediate English Grammar: Reference and Practice for South Asian Students", 2nd Edition, Cambridge: Cambridge University Press, 2011.
2.	GlennisPye, "Vocabulary in Practice, Parts 1 and 2", 1st Edition, Cambridge: Cambridge University Press, 2011.
3.	Globarena, Study skill success, Tense buster, Issues in English.



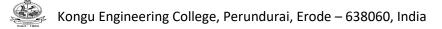
	RSE OUTCOMES: ompletion of the course, the students will be able to	BT Mapped (Highest Level)
CO1	use structural words appropriately in spoken and written texts	Remembering (K1)
CO2	construct different types of sentences	Applying (K3)
CO3	read longer academic and business English texts with maximum understanding	Understanding (K2)
CO4	write beyond the sentence level	Applying (K3)
	communicate effectively in a vast range of personal, professional, academic, and cultural situations	Applying (K3)
CO6	understand the videos through effective listening (Presentation, telephone etiquette, Group Discussion and Soft skills)	Understanding (K2), Manipulation (S3)
CO7	reconstruct information on their own after effectively listening	Evaluating (K5), Imitation (S1)
	take part in Group Discussion, Paper or project presentation, mock interview and acquire knowledge on soft skills	Analyzing (K4), Manipulation (S2)

					Марр	oing of (COs wit	h POs a	and PS	Os				
COs/ POs	PO1	PO2	PO3	PO4	PO5	PO6	P07	PO8	PO9	PO10	P011	PO12	PSO1	PSO2
CO1				1		2		1	2	3		3	1	1
CO2				1		2		1	2	3		3	1	1
CO3				1		2		1	3	3		3	1	1
CO4				1		2		1	3	3		3	1	1
CO5				1		2		1	3	3		3	1	1
CO6				1		2		1	2	3		3	1	1
CO7				1		2		1	2	3		3	1	1
CO8				1		2		1	2	3		3	1	1

113

		ASSESSME	NT PATTERN	- THEORY			
Test / Bloom's Category*	Remembering (K1) %	Understanding (K2) %	Applying (K3) %	Analyzing (K4) %	Evaluating (K5) %	Creating (K6) %	Total %
CAT1	10	10	40	10	-	30	100
CAT2	10	10	50	-	-	30	100
CAT3	10	10	50	-	-	30	100
ESE	10	10	40	10	-	30	100

*±3% may be varied (CAT 1,2,3–50 marks & ESE–100 marks)



20BCT21 - MATHEMATICS II

Programme& Branch	B.Sc - Computer Systems and Design, Information Systems & Software Systems	Sem.	Category	L	Т	Р	Credit
Prerequisites	Nil	2	BS	3	1	0	4

Preamble	To introductory course which inculcate the knowledge of Probability, Statistics and its application in the business and also it gives adequate exposure in the basic concepts of test of hypothesis and control cha	
Unit - I	Probability:	9+3
	inology - Mathematical Probability - Axiomatic Approach to Probability - Addition Theorem on Prob Probability - Multiplication Theorem on Probability - Independence of Events - Total Probability - Baye's Th	
Unit - II	Statistical Measures:	9+3
Measures o Standard de	f central tendency: Mean, Median, Mode. Measures of dispersion: Range - Quartile deviation - Mean devi viation.	ation -
Unit - III	Correlation and Linear Regression:	9+3
	n's Coefficient of Correlation - Rank Correlation - Spearman's Rank Correlation Coefficient - Repeated Ra Line of Y on X - Regression Line of X on Y.	nks -
Unit - IV	Test of Significance for Small Samples:	9+3
the sample	to sampling distributions - Types of sampling - Standard Error - Student's t Test: Test of significance be mean and population mean – Test for difference between two sample means - F-test for difference between variances - Chi-square Test for Goodness of Fit - Chi-square Test for Independence of Attributes.	
Unit - V	Statistical Quality Control:	9+3
Control Cha chart.	rts - Control charts for variables: Mean Chart, R-Chart. Control Charts for attributes: c-Chart, p-Chart	and np

TEXT BOOK:

Lecture:45, Tutorial:15, Total:60

1.	Gupta S.C, Kapoor V.K, "Fundamentals of Mathematical Statistics", 11th Edition, Sultan Chand & Sons, New Delhi,
	2019 for Units I & III.

2. Gupta S.P., "Statistical Methods", 37th Edition, Sultan Chand & Sons, New Delhi, 2018 for Units II, IV and V.

REFERENCES:

1.	Kandasamy P.,	Thilagavathy K.,	Gunavathy K.,	"Probability	Statistics and	Queueing	Theory",	S.Chand	& Co,	New De	lhi,
	2010.										

2. Veerarajan T., "Probability, Statistics and Random Processes", 3rd Edition, Tata McGraw-Hill, New Delhi, 2009.



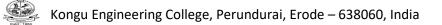
	SE OUTCOMES: mpletion of the course, the students will be able to	BT Mapped (Highest Level)
CO1	make use of the concept of probability to real life scenarios	Analyzing (K4)
CO2	determine the mean, median and mode for ungrouped and grouped data	Applying (K3)
CO3	identify the relation between two variables	Applying (K3)
CO4	analyze the testing of hypothesis and formulate null and alternative hypothesis	Analyzing (K4)
CO5	prepare control charts to monitor the production process	Applying (K3)

				I	Mapping	g of COs	s with P	Os and	PSOs					
COs/POs	P01	PO2	PO3	PO4	PO5	PO6	P07	PO8	PO9	PO10	PO11	PO12	PSO1	PSO2
CO1	3	3	2	2	1								3	3
CO2	3	2	1	1									2	3
CO3	3	2	1	1									2	3
CO4	3	3	2	2	1								3	3
CO5	3	2	1	1									2	3
1 – Slight, 3	2 – Mod	lerate 3	– Subst	antial P	T- Bloo	m"s Tax	onomy							

1 – Slight, 2 – Moderate, 3 – Substantial, BT- Bloom 's Taxonomy

		ASSESSMENT	PATTERN -	THEORY			
Test / Bloom's Category*	Remembering (K1) %	Understanding (K2) %	Applying (K3) %	Analyzing (K4) %	Evaluating (K5) %	Creating (K6) %	Total %
CAT1	20	20	30	30			100
CAT2	20	20	40	20			100
CAT3	10	30	30	30			100
ESE	20	20	30	30			100

* ±3% may be varied (CAT 1,2,3 – 50 marks & ESE – 100 marks)



20BCT22 - BASICS OF ELECTRICAL AND ELECTRONICS ENGINEERING

Programme& Branch	B.Sc - Computer Systems and Design, Information Systems & Software Systems	Sem.	Category	L	Т	Р	Credit
Prerequisites	Nil	2	ES	3	0	0	3

Preamble To emphasize the fundamental concepts and overview of Electrical and Electronics Engineering for beginners. Unit - I Power Generation: 9

Introduction-Conventional Energy: Generating Systems-Schematic arrangements of Steam (Thermal) Power Station, Nuclear power station, Gas turbine power station- Comparison of the power plants. Non-conventional energy: Solar energy.

Unit - II Fundamentals of AC and DC Circuits:

Basic concepts of electric field, Electric Current, Electric Potential, Potential Difference, Electric Work, Electric Power & Electric Energy. Ohm's law, Kirchhoff's law: Kirchhoff's Current Law, Kirchhoff's Voltage Law. Alternating Voltage and Current: Waveform, Cycle, Time period and Frequency, Derivation of RMS value, Average value, Form factor and Peak factor for Sine wave only. Wiring Diagram for Fluorescent Lamp and Staircase.

Unit - III Fundamentals of Electronic Devices:

Basics concept of Conductors, Insulators, Semiconductors. Construction, Characteristics and Applications: PN Junction diode, Zener diode, Bipolar Junction Transistor.

Unit - IV Converters:

Working principles of Half wave rectifier, Full wave Bridge rectifier –Working Operation of Switched Mode Power Supply (SMPS), Uninterrupted Power Supply (UPS) (block diagram only).

Unit - V Electrical Machines:

Faraday's laws, Lenz's law, Fleming's left and right-hand rule. Principle, Construction and Applications of: DC Generator, DC Motor, Single Phase Transformer

TEXT BOOK:

Total:45

9

9

9

9

 Prasad P.V., Sivanagaraju S., Prasad R., "Basic Electrical and Electronics Engineering", 1st Edition, Cengage Learning India Pvt. Ltd., India, 2018.

REFERENCES:

1. Salivahanan S., "Electronic Devices", 2nd Edition, McGraw Hill Education (India) Pvt. Ltd., New Delhi, 2016.

2. Chakrabarti Abhijit, Debnath Sudipta, "Electrical Machines", McGraw Hill Education (India) Pvt. Ltd., New Delhi, 2015.



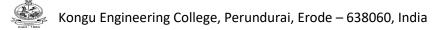
	SE OUTCOMES: npletion of the course, the students will be able to	BT Mapped (Highest Level)
CO1	explain the different sources of energy and types of power plants	Remembering (K1)
CO2	analyze the Direct and Alternating Circuits	Understanding (K2)
CO3	demonstrate the principles of basic electronic devices	Applying (K3)
CO4	apply the electronic devices principles in the design of converters	Applying (K3)
CO5	demonstrate the working of DC machines and AC transformer	Applying (K3)

					Mappir	ng of C	Os with	POs a	nd PSC)s				
COs/POs	PO1	PO2	PO3	PO4	PO5	PO6	P07	PO8	PO9	PO10	PO11	PO12	PSO1	PSO2
CO1	2	1							1	1	2	1	1	1
CO2	2	1							1	1	1	1	1	2
CO3	3	2	1	1					1	1	1	2	2	3
CO4	3	2	1	1					1	1	1	2	2	3
CO5	3	2	1	1					1	1	1	2	2	3
– Slight, 2 -	– Mode	rate 3-	- Subst	antial F	ST- Blo	om"s Ta	axonom	NV						

Slight, 2 – Moderate, 3 – Substantial, BT-Bloom"s Taxonomy Ľ

	ASSESSMENT PATTERN – THEORY										
Test / Bloom's Category*	Remembering (K1) %	Understanding (K2) %	Applying (K3) %	Analyzing (K4) %	Evaluating (K5) %	Creating (K6) %	Total %				
CAT1	40	60					100				
CAT2	20	40	40				100				
CAT3	20	40	40				100				
ESE	20	50	30				100				

* ±3% may be varied (CAT 1,2,3 – 50 marks & ESE – 100 marks)



20BCT23 - PYTHON PROGRAMMING

Programme& Branch	B.Sc - Computer Systems and Design, Information Systems and Software Systems	Sem.	Category	L	Т	Р	Credit
Prerequisites	Nil	2	PC	3	0	0	3

Preamble This course introduces the core python programming. It emphasizes on developing python programs with all data types, functions, classes and objects

Unit - I Problem Solving Strategies and Basics of Python Programming:

Problem Solving Strategies – Program Design Tools – Types of Errors – Testing and Debugging- Basics of Python Programming: Literals – Variables and Identifiers – Data Types - Input Operation – Comments – Reserved Words – Indentation – Operators and Expressions – Decision Control Statements: Introduction – Conditional Branching Statement – Iterative Statements – Nested Loops – Break, Continue and Pass statements – Else in Loops.

Unit - II Functions and Modules:

Functions and Modules: Introduction - Definition – Call – Variable Scope and Lifetime – The return Statement – Function Arguments – Lambda Function – Documentation Strings – Programming Practices - Recursive Functions - Modules – Packages – Standard Library Methods – Function Redefinition.

Unit - III Python String :

Introduction - Concatenation, Append, Multiply on Strings – Strings are Immutable – String Formatting Operator – Built-in String Methods and Functions – Slice Operation – ord() and chr() functions – in and not in Operators – Comparing Strings – Iterating String – String Module – Regular Expressions – match(), search(), sub(), findall() and finditer () Functions – Flag Options.

Unit - IV Data Structures:

Lists- Access Values - Update Values - Nested list - Cloning List - Basic List Operations - List Methods - List Comprehensions - Looping in Lists - Tuple - Create - Utility - Access Values - Update - Delete Elements -Basic Tuple Operations - Tuple Assignments - Returning multiple values - Nested tuples - Checking the Index - Count the Elements -Dictionary - Create - Access - Add and Modify an Item - Delete an Item - Sorting Item - Looping Over - Nested Dictionary -Built-in Functions and Methods – List vs Tuple vs Dictionary.

Unit - V Introduction to OOP:

Classes and Objects: Classes and Objects – Class Method and self Argument – Constructor – Class and Object Variables – Destructor – Public and Private Data Members – Private Methods – Class Method – Static Method - Inheritance: Introduction – Polymorphism and Method Overriding - Types of Inheritance — Containership – Abstract classes and Interfaces - Metaclass.

Total: 45

9

9

9

9

9

TEXT BOOK:

 Reema Thareja, "Python Programming Using Problem Solving Approach", 3rd Edition, Oxford University Press, New Delhi, 2017.

REFERENCES:

1. Nageswara Rao, "Core Python Programming", 2nd Edition, DreamTech Press, New Delhi, 2018

2. Timothy A. Budd, "Exploring Python", Paperback, McGraw Hill Education India Pvt Ltd., 2017.



	SE OUTCOMES: mpletion of the course, the students will be able to	BT Mapped (Highest Level)
CO1	understand the basics of python programming using nested and control statements.	Understanding (K2)
CO2	apply list, tuple and dictionary to handle variety of data.	Applying (K3)
CO3	apply strings and regular expression for searching in a string.	Applying (K3)
CO4	solve the problems using functions and modules.	Applying (K3)
CO5	understand the class and object and apply inheritance in programming.	Applying (K3)

	Mapping of COs with POs and PSOs													
COs/POs	COs/POs PO1 PO2 PO3 PO4 PO5 PO6 PO7 PO8 PO9 PO10 PO11 PO12 PS01 PS02													
CO1	2	1							1	2	2	1	2	3
CO2	3	2	1	1	1				2	3	3	2	3	2
CO3	3	2	1	1	3	2			2	3	3	2	2	2
CO4	CO4 3 2 1 1 3 2 2 3 3 2 3 2										2			
CO5	CO5 3 2 1 1 2 2 3 3 2 3 3													
	1 – Slight, 2 – Moderate, 3 – Substantial, BT- Bloom"s Taxonomy													

	ASSESSMENT PATTERN – THEORY									
Test / Bloom's Category*	Remembering (K1) %	Understanding (K2) %	Applying (K3) %	Analyzing (K4) %	Evaluating (K5) %	Creating (K6) %	Total %			
CAT1	20	20	60				100			
CAT2	10	30	60				100			
CAT3	15	25	60				100			
ESE	20	20	60				100			

* ±3% may be varied (CAT 1,2,3 – 50 marks & ESE – 100 marks)

20BCT24 - DATA STRUCTURES

Programme& Branch	B.Sc - Computer Systems and Design, Information Systems and Software Systems	Sem.	Category	L	Т	Р	Credit
Prerequisites	Nil	2	PC	3	0	0	3

Preamble To impart the knowledge of basic data structure operations and algorithms. This course also discusses the application of the data structures.

Unit - I Algorithms, Arrays and stacks:

Introduction: Definition, Structure and Properties of Algorithms – Development of an Algorithm – Data Structures and Algorithms – Data Structure-Definition and Classification – Analysis of Algorithms: Efficiency of Algorithms – Apriori Analysis – Asymptotic Notations – Time Complexity of an Algorithm Using O Notation – Polynomial Vs Exponential Algorithms – Average, Best and Worst Case Complexities - Arrays: Introduction – Array Operations – Number of Elements in an Array – Representation of Arrays in Memory – Applications of arrays: Sparse matrix- Stacks: Introduction- Stack Operations - Applications of Stacks: Evaluation of Postfix Expressions.

Unit - II Queues and Linked Lists:

Queues: Introduction – Operations on Queues – Circular Queues – Other Types of Queues –Application of Linear queues : Time sharing system– Linked Lists: Introduction – Singly Linked Lists - Circularly Linked Lists - Doubly Linked Lists – Application of Linked List: Polynomial Addition

Unit - III Trees:

Introduction – Trees Definitions and Basic Terminologies – Representation of Trees - Binary Trees: Basic Terminologies and Types - Representation of Binary Trees – Binary Tree Traversals – Threaded Binary Trees – Application of Tress: Expression trees – Binary Search Trees: Definition and Operations.

Unit - IV Graphs:

Introduction – Definitions and basic terminologies - Representation of Graphs – Graph Traversals: Breadth First Search – Depth First Search – Application of Graphs: Single Source Shortest Path Problem.

Unit - V Searching and Sorting:

Searching: Introduction - Linear Search - Binary Search – Internal Sorting: Introduction - Bubble Sort – Selection Sort – Merge Sort - Quick Sort – Heap Sort – Radix Sort.

TEXT BOOK:

1. Vijayalakshmi Pai G.A, "Data Structures and Algorithms – Concepts, Techniques and Applications", 1st Edition, McGraw Hill Education, New Delhi, 2017.

REFERENCES:

1. Tremblay Jean-Paul and Sorensen Paul, "An Introduction to Data Structures with Applications", 2nd Edition, Tata McGraw Hill, New Delhi, 2017.

 Brijesh Bakariya, "Data Structures and Algorithms Implementation Through C: Let's Learn and Apply", 1st Edition, BPB Publications, 2018.

Total:45

9

9

9

9

9



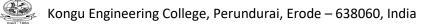
	URSE OUTCOMES: completion of the course, the students will be able to							
CO1	develop an algorithm for a problem statement	Understanding (K2)						
CO2	apply the concept of queue and linked list	Applying (K3)						
CO3	apply the concept of linked list for trees	Applying (K3)						
CO4	describe the functionalities of graph	Applying (K3)						
CO5	demonstrate sorting and searching techniques	Understanding (K2)						

					Mappir	ng of C	Os with	POs a	nd PSC)s				
COs/POs	PO1	PO2	PO3	PO4	PO5	PO6	P07	PO8	PO9	PO10	PO11	PO12	PSO1	PSO2
CO1	2	1											1	3
CO2	3	2	1	1									2	3
CO3	3	2	1	1									2	3
CO4	3	2	1	1									2	3
CO5	2	1											1	3

1 – Slight, 2 – Moderate, 3 – Substantial, BT- Bloom"s Taxonomy

	ASSESSMENT PATTERN – THEORY									
Test / Bloom's Category*	Remembering (K1) %	Understanding (K2) %	Applying (K3) %	Analyzing (K4) %	Evaluating (K5) %	Creating (K6) %	Total %			
CAT1	35	40	25	-	-	-	100			
CAT2	35	35	30	-	-	-	100			
CAT3	35	40	25	-	-	-	100			
ESE	25	25	50	-	-	-	100			

* ±3% may be varied (CAT 1,2,3 – 50 marks & ESE – 100 marks)



20BCL21 - ELECTRICAL AND ELECTRONICS ENGINEERING LABORATORY

Programme& Branch	B.Sc - Computer Systems and Design, Information Systems & Software Systems	Sem.	Category	L	Т	Р	Credit
Prerequisites	Nil	2	ES	0	0	4	2

F	Preamble	To provide the knowledge in the basic concepts of Electrical science. It emphasizes on providing fundamental
		concepts related to electrical and electronics engineering

List of Exercises / Experiments:

1. Verification of Ohm's Law. 2. Verification of Kirchhoff's Current Law. 3. Verification of Kirchhoff's Voltage Law. 4. Power Measurement in DC Circuits. 5. VI characteristics of PN junction diode 6. VI characteristics of Zener diode. 7. Line regulation of voltage regulator using zener diode. 8. Single phase Power Measurement Using Voltmeter and Ammeter. 9. Open circuit Test on D.C. Shunt Generator. 10. Load Test on Single Phase induction Motor.		
3. Verification of Kirchhoff's Voltage Law. 4. Power Measurement in DC Circuits. 5. VI characteristics of PN junction diode 6. VI characteristics of Zener diode. 7. Line regulation of voltage regulator using zener diode. 8. Single phase Power Measurement Using Voltmeter and Ammeter. 9. Open circuit Test on D.C. Shunt Generator.	1.	Verification of Ohm's Law.
 4. Power Measurement in DC Circuits. 5. VI characteristics of PN junction diode 6. VI characteristics of Zener diode. 7. Line regulation of voltage regulator using zener diode. 8. Single phase Power Measurement Using Voltmeter and Ammeter. 9. Open circuit Test on D.C. Shunt Generator. 	2.	Verification of Kirchhoff's Current Law.
5. VI characteristics of PN junction diode 6. VI characteristics of Zener diode. 7. Line regulation of voltage regulator using zener diode. 8. Single phase Power Measurement Using Voltmeter and Ammeter. 9. Open circuit Test on D.C. Shunt Generator.	3.	Verification of Kirchhoff's Voltage Law.
6. VI characteristics of Zener diode. 7. Line regulation of voltage regulator using zener diode. 8. Single phase Power Measurement Using Voltmeter and Ammeter. 9. Open circuit Test on D.C. Shunt Generator.	4.	Power Measurement in DC Circuits.
7. Line regulation of voltage regulator using zener diode. 8. Single phase Power Measurement Using Voltmeter and Ammeter. 9. Open circuit Test on D.C. Shunt Generator.	5.	VI characteristics of PN junction diode
8. Single phase Power Measurement Using Voltmeter and Ammeter. 9. Open circuit Test on D.C. Shunt Generator.	6.	VI characteristics of Zener diode.
9. Open circuit Test on D.C. Shunt Generator.	7.	Line regulation of voltage regulator using zener diode.
	8.	Single phase Power Measurement Using Voltmeter and Ammeter.
10. Load Test on Single Phase induction Motor.	9.	Open circuit Test on D.C. Shunt Generator.
	10.	Load Test on Single Phase induction Motor.

REFERENCES/MANUAL/SOFTWARE:

1. Laboratory Manual

	RSE OUTCOMES: ompletion of the course, the students will be able to	BT Mapped (Highest Level)
CO1	compute parameters in DC and AC circuits.	Applying (K3), Manipulation (S2)
CO2	conduct experiments to learn characteristics of PN junction diode and Zener diode.	Applying (K3), Precision (S3)
CO3	perform suitable test and analyze the performance of transformer and single phase induction motor	Applying (K3), Precision (S3)

	Mapping of COs with POs and PSOs													
COs/POs	P01	PO2	PO3	PO4	PO5	PO6	P07	PO8	PO9	PO10	PO11	PO12	PSO1	PSO2
CO1	3	2	1	1									2	3
CO2	3	2	1	1									2	3
CO3	3	2	1	1									2	3
1 – Slight, 2	2 – Mode	erate, 3	– Subs	tantial,	BT- Blo	om's T	axonom	ıy						

Total: 60

20BCL22 - PYTHON PROGRAMMING LABORATORY

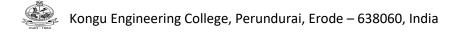
Programme& Branch	B.Sc - Computer Systems and Design, Information Systems & Software Systems	Sem.	Category	L	Т	Р	Credit
Prerequisites	Nil	2	PC	0	0	4	2

Preamble This course provides the knowledge in the core concepts of python programming. It emphasizes on developing python programs using core programming features.

List of Exercises / Experiments:

	i LAGIGISES / LAPERINIENTS.
	 Implementation of the conditional and looping statements:- a. Write a program to find the greatest among three numbers b. Program to accept any number and prints the number of digits in the given number. c. Write a program to generate square, triangle, diamond pattern using *.
2.	 Implementation the conditional and looping statements:- a. Write a program to read two numbers. Then find out whether the first number is a multiple of the second number. b. Write a program to sum the series 1**2/1+2**2/2++n**2/n c. Write a program to prints all the prime number for 50 to 1.
	 Implementation of functions:- a. Write a function is_prime() that returns a1 if the argument passed to it is a prime number and a 0 otherwise. b. Write a program that uses lambda function to multiply two numbers. c. Write a program to concatenate two strings using recursion.
4.	 Implementation of functions:- a. Demonstrate the various parameters passing type to the function which calculate that accepts three integers and returns True if any of the integers is 0, otherwise it returns False. b. Write a program to swap two variables that are defines as global variable. c. Write a program to print n terms of the Fibonacci series using recursion
5.	 Implementation of the various string operations:- a. Write a program to print the mirror of the given string.('abc'->'cba') and check for palindrome. b. Write a program to print to count the number of characters, words and lines in the given text. c. Write a program that accepts a comma separated sequence of words as input and prints the unique words of it.
6.	 Implementation of the regular expressions:- a. Write a program to check whether a string starts with specified character. b. Write a program to remove leading and trailing spaces from a sting. c. Write a program to match strings which starts with an upper case character followed by a digit and a '-'.
7.	 Implementation of the list operations:- a. Make a list of first ten letters of the alphabet, apply slice for the following Print the first three letters from the list Print any three letters from the middle of the list. Print the letters from any particular index to the end of the list. b. Write a program that creates a list of numbers from 1 to 75 that are either divisible by 4 or by 5. c. Write a program that creates a list ['a','b','c'] then create a tuple from that and do the vice versa.
8.	 Implementation of tuple and dictionary concepts:- a. Create a tuple that has just one element which in turn may have three elements 'a','b' and 'c'. Print the length of the tuple. b. Write a snake and ladder game program using dictionary. c. Write a program that has a dictionary of your friends name(key) and birthday. Print the items in the dictionary in a sorted order. Prompt the user to enter a name and check if it is present in the dictionary. If the name does not exit, then ask the user to enter the birthday and add it to the dictionary.
9.	 Implementation of classes and objects:- a. Write a python program to deposit or withdraw money in a bank account using class and object. b. Write a python program that has a class student that stores roll number, name and marks(in five subjects) of 10 students. Display all the information stored about 10 students.
10.	Implementation of polymorphism and Inheritance concepts:- a. Write a program to perform polymorphism. b. Write a program to demonstrate Multiple inheritance and Multi-level inheritance.

Total: 60



REFERENCES/MANUAL/SOFTWARE:

1. Laboratory Manual	
COURSE OUTCOMES:	BT Manned

	ompletion of the course, the students will be able to	(Highest Level)
CO1	solve problems using core python programming	Applying(K3), Imitation(S1)
CO2	implement function and data types for solving problems	Applying(K3), Manipulation(S2)
CO3	demonstrate polymorphism and inheritance	Applying(K3), Precision(S3)

	Mapping of COs with POs and PSOs													
COs/POs	PO1	PO2	PO3	PO4	PO5	PO6	PO7	PO8	PO9	PO10	PO11	PO12	PSO1	PSO2
CO1	3	2	1	1									2	3
CO2	3	2	1	1									2	3
CO3	3	2	1	1									2	3
1 – Slight, 2	– Slight, 2 – Moderate, 3 – Substantial, BT- Bloom's Taxonomy													

20BCL23 - DATA STRUCTURES LABORATORY

Programme& Branch	B.Sc - Computer Systems and Design, Information Systems & Software Systems	Sem.	Category	L	Т	Р	Credit
Prerequisites	Nil	2	PC	0	0	4	2

Preamble To implement linear and non linear data structure operations, algorithms and its applications.

List of Exercises / Experiments:

1.	Implementation of Stack operations
2.	Conversion of Infix expression to Postfix expression using Stack
3.	Implementation of Queue Operations
4.	Demonstration of Circular Queue Operations
5.	Implementation of Linked List Operations
6.	Polynomial addition using Linked List
7.	Binary Tree Creation and Traversal
8.	Performing Selection Sort and Quick Sort
9.	Performing Linear and Binary Search
10.	Implementation of Graph Representation

REFERENCES/MANUAL/SOFTWARE:

Laboratory Manual

1.

	COURSE OUTCOMES: On completion of the course, the students will be able to						
CO1	code the operations of stack and queue	Applying(K3), Imitation(S1)					
CO2	perform sorting and searching on a given dataset	Applying(K3), Manipulation(S2)					
CO3	solve the problem by applying programming skills	Applying(K3), Precision(S3)					

	Mapping of COs with POs and PSOs													
COs/POs	PO1	PO2	PO3	PO4	PO5	PO6	PO7	PO8	PO9	PO10	PO11	PO12	PSO1	PSO2
CO1	3	2	1	1									2	3
CO2	3	2	1	1									2	3
CO3	3	2	1	1									2	3
1 – Slight, 2	2 – Mode	erate, 3	– Subs	stantial,	BT- Blo	om's T	axonon	וע						

Total: 60



20BCT31 – JAVA PROGRAMMING

Programme & Branch	B.Sc – Computer Systems and Design, Information Systems and Software Systems	Sem.	Category	L	Т	Р	Credit
Prerequisites	NIL	3	PC	3	0	0	3

Preamble This course introduces the fundamentals of object-oriented features using java programming. It also emphasizes on developing java programs using packages, multithreading, exception handling and streams. Unit - I Introduction: 9 Java Evolution: Java History - Features - Java and WWW - Web Browsers - Overview of Java Language: Simple Java Program - Java Program Structure - Java Tokens - Java Statements - Installing and Configuring Java - Implementing a Java Program - Java Virtual Machine - Command Line Arguments - Constants, Variables and Data Types. 9

Unit - II Expressions, Decision Making Statements, Classes and Objects:

Operators and Expressions - Decision Making and Branching - Decision Making and Looping - Classes, Objects and Methods: Introduction to Class - Defining a Class - Methods Declaration - Creating Objects - Accessing Class Members - Constructors - Method Overloading - Static Members - Nesting of Methods - Inheritance - Overriding methods.

Unit - III Arrays, Strings, Vectors and Interfaces:

One Dimensional Array - Creating an Array - Two Dimensional Arrays – Strings – Vectors – Wrapper Classes - Interfaces: Defining Interfaces - Extending Interfaces - Implementing Interfaces - Accessing Interface Variables.

Unit - IV Packages and Multithreaded Programming:

Packages: Java API Packages - Using System Packages - Naming Conventions - Creating Packages - Accessing a Package - Using a Package - Adding a Class to a Package - Hiding Classes - Multithreaded Programming: Creating Threads - Extending the Thread Class - Stopping and Blocking a Thread - Life Cycle of a Thread - Using Thread Methods - Implementing the Runnable Interface.

Unit - V Exceptions, Managing I/O files, Collections:

Managing Errors and Exceptions: Types of Errors - Exceptions - Syntax of Exception Handling Code - Multiple Catch Statements Using Finally Statement - Managing I/O files: Concept of Streams - Stream classes - Byte Stream - Character stream - Using Streams - Other useful I/O Classes – Using the File Classes – Creation of Files – Reading Writing Characters - Reading Writing bytes - Java Collections: Overview of Interfaces – Overview of classes: ArrayList – Hashtable.

Total: 45

9

9

9

TEXT BOOK:

Balagurusamy E., "Programming with Java A Primer", 6th Edition, McGraw Hill Education Pvt. Ltd., New Delhi, 2019. 1.

REFERENCES:

Schildt Herbert, "Java: The Complete Reference", 11th Edition, McGraw Hill Education, New Delhi, 2018. 1.

2. Paul Deitel, Harvey Deitel., "Java How to Program", 11th Edition, Pearson Education, 2018.



COUR On cor	BT Mapped (Highest Level)		
CO1	explain the basics of Java and object-oriented programming	Understanding (K2)	
CO2	solve the real time problems using classes and objects	Applying (K3)	
CO3	apply the concepts of arrays, strings, vectors and interfaces	Applying (K3)	
CO4	apply multithreading concepts and create user defined packages	Applying (K3)	
CO5	implement exception handling techniques and I/O streams	Applying (K3)	

Mapping of COs with POs and PSOs														
COs/ POs	PO1	PO2	PO3	PO4	PO5	PO6	PO7	PO8	PO9	PO10	P011	PO1 2	PSO 1	PSO2
CO1	2	1											2	3
CO2	3	2	1	1									2	3
CO3	3	2	1	1									2	3
CO4	3	2	1	1									2	3
CO5	3	2	1	1									2	3
1 – Slight,	2 – Mod	erate, 3 -	- Substa	ntial, BT·	- Bloom":	s Taxono	omy					1		1

ASSESSMENT PATTERN – THEORY										
Test / Bloom's Category*	Remembering (K1) %	Understanding (K2) %	Applying (K3) %	Analyzing (K4) %	Evaluating (K5) %	Creating (K6) %	Total %			
CAT1	20	30	50	-	-	-	100			
CAT2	10	30	60	-	-	-	100			
CAT3	10	30	60	-	-	-	100			
ESE	20	30	50	-	-	-	100			

* ±3% may be varied (CAT 1,2,3 – 50 marks & ESE – 100 marks)

20BCT32- OPERATING SYSTEMS

Programme & Branch	B.Sc & Computer Systems and Design, Information Systems and Software Systems	Sem.	Category	L	Т	Р	Credit
Prerequisites	Nil	3	PC	3	0	0	3

Preamble To impart the role of operating system in managing the process, memory and storage. It also focuses on process synchronization, deadlocks and disk scheduling algorithms.

UNIT –I Overview of Operating System and System Calls:

Introduction: Role of Operating System – Operating System Operations – Resource Management – Virtualization – Computing Environments – Operating System Structures: Operating System Services – System Calls – Types of System Calls – Building and Booting an Operating System.

UNIT –II Process Management:

Process: Process Concept – Process Scheduling – Operation on Processes – Inter Process Communication – Threads: Overview – Multicore Programming – Multithreading Models – CPU Scheduling: Basic Concepts – Scheduling Criteria –Scheduling Algorithms.

UNIT- III Process Synchronization:

Synchronization Tools: Background – Critical Section Problem – Peterson's Solution – Mutex locks – Semaphores – Synchronization Examples: Classic Problems of Synchronization – The Bounded Buffer Problem – The Readers Writers Problem. Deadlock: System Model – Deadlock Characterization – Methods for handling Deadlock – Deadlock Prevention – Deadlock Avoidance – Deadlock Detection – Recovery from Deadlock.

UNIT– IV Memory Management:

Main Memory: Background – Contiguous Memory Allocation – Paging – Structure of Page Table – Swapping – Virtual Memory: Background – Demand Paging – Copy on Write – Page Replacement: FIFO – LRU – Optimal.

UNIT– V Storage Management and File System:

Mass Storage Structure: Overview – HDD Scheduling – File System Interface: File concept – Access Methods – Directory Structure – File System Implementation: File System Structure – File System Operations – Directory Implementation – Allocation Methods – Free space Management.

TEXT BOOK:

Total: 45

9

9

9

9

9

1. Silberschatz Abraham., Galvin B Peter and Gagne Greg, "Operating System Concept", 10th Edition, Wiley India Pvt. Ltd., New Delhi, 2018.

REFERENCES:

1. William Stallings, "Operating Systems Internals and Design Principles", 9th Edition, Prentice Hall, 2018.

2. Remzi H Arpaci–Dusseau , Andrea C Arpaci–Dusseau , "Operating Systems: Three Easy Pieces", 1st Edition, Create Space Independent Publishing Platform, 2018.



	SE OUTCOMES: mpletion of the course, the students will be able to	BT Mapped (Highest Level)
CO1	explain the role and types of operating systems	Understanding (K2)
CO2	implement various process scheduling algorithms	Applying(K3)
CO3	analyze the process synchronization issues and deadlock management	Analyzing(K4)
CO4	apply the page replacement algorithms for memory management	Applying (K3)
CO5	make use of disk scheduling algorithms in secondary storage management	Applying(K3)

	Mapping of COs with POs and PSOs													
COs/POs	PO1	PO2	PO3	PO4	PO5	PO6	PO7	PO8	PO9	PO10	P011	PO12	PSO1	PSO2
CO1	2	1											2	3
CO2	3	2	1	1									2	3
CO3	3	3	2	2	1								1	3
CO4	3	2	1	1	2								2	3
CO5	3	2	1	1	3								2	3
CO5	-	2	1 Substant		-								2	3

1 – Slight, 2 – Moderate, 3 – Substantial, BT– Bloom"s Taxonomy

	ASSESSMENT PATTERN – THEORY												
Test / Bloom's Category*	Remembering (K1) %	Understanding (K2) %	Applying (K3) %	Analyzing (K4) %	Evaluating (K5) %	Creating (K6) %	Total %						
CAT1	20	50	30				100						
CAT2	20	30	30	20			100						
CAT3	20	40	40				100						
ESE	25	30	30	15			100						



20BCT33 - DATABASE MANAGEMENT SYSTEMS

Branch	B.Sc & Computer Systems and Design, Information Systems, and Software Systems	Sem.	Category	L	Т	Р	Credit
Prerequisites	Nil	3	PC	3	0	0	3

Preamble This course interprets the knowledge about various aspects of database design, query languages and concurrency control mechanisms.

Unit – I Introduction and Database Design Model:

Introduction – Database System Applications – View of Data – Database Architecture – Introduction to the relational model – Database Schema – Keys – Relational Algebra – The Select Operation – The project Operation – Database Design and the E-R Model: Overview of the Design Process – The Entity–Relationship Model – Complex Attributes – Mapping Cardinalities – Primary Key – Removing Redundant Attributes in Entity Sets – Reducing E-R Diagrams to Relational Schemas - Extended E–R Features.

Unit – II Introduction to SQL:

Overview of SQL Query Language – SQL Data Definition – Basic Structure of SQL Queries – Additional Basic Operations – Set Operations – Null Values – Aggregate Functions – Nested Sub Queries – Modification of the Database.

Unit – III Intermediate and Advanced SQL:

Intermediate SQL – Join Expressions – Views – Materialized Views – Transactions – Commit – Rollback – Integrity Constraints -Assertions – SQL Data Types and Schemas – Authorization – Advanced SQL: Functions and Procedures – Triggers.

Unit – IV Relational Database Design:

Features of Good Relational Designs – Functional Dependency – Atomic Domains and First Normal Form – Second Normal Form – Third Normal Form – Boyce-Codd Normal Form – Multi-valued Dependency and Fourth Normal Form – Join Dependency and Fifth Normal Form.

Unit – V Transactions and Concurrency Control:

Transactions – Transaction Concept – A Simple Transaction Model – Storage Structure – Transaction Atomicity and Durability – Transaction Isolation – Serializability – Concurrency Control: Lock Based Protocols – Timestamp Based Protocols – Validation Based Protocols.

Total: 45

9

9

g

9

9

TEXT BOOK:

Silberschatz Abraham, Korth Henry F., and Sudarshan S., "Database System Concepts", 7th Edition, McGraw Hill Education Pvt. Ltd., New Delhi, 2020.

REFERENCES:

Elmasri Ramez, Navathe Shamkant B, "Fundamentals of Database Systems", 7th Edition, Pearson, 2016.

2 Ramakrishnan Raghu, Gehrke Johannes, "Database Management Systems", 3rd Edition, McGraw Hill Education, 2014



	SE OUTCOMES: npletion of the course, the students will be able to	BT Mapped (Highest Level)
CO1	develop E-R model and explore relational algebra operations	Applying (K3)
CO2	write basic SQL queries for database manipulations	Applying (K3)
CO3	execute intermediate and advanced SQL queries	Applying (K3)
CO4	apply normalization techniques in application development	Applying (K3)
CO5	interpret the transaction and concurrency control techniques	Understanding (K2)

					Маррі	ng of C	Os with	POs ar	nd PSOs	5				
COs/POs	PO1	PO2	PO3	PO4	PO5	PO6	PO7	PO8	PO9	PO10	P011	PO12	PSO1	PSO2
CO1	3	2	1	1									2	3
CO2	3	2	1	1									2	3
CO3	3	2	1	1									2	3
CO4	3	2	1	1									2	3
CO5	2	1											2	3
– Slight, 2 –	Modera	ate. 3 – 9	Substan	tial, BT-	- Bloom	"s Taxo	nomv							

Substantiai, Di Bloom's Laxonomy Siight, Z iviouerale, c 11.

	ASSESSMENT PATTERN – THEORY												
Test / Bloom's Category*	Remembering (K1) %	Understanding (K2) %	Applying (K3) %	Analyzing (K4) %	Evaluating (K5) %	Creating (K6) %	Total %						
CAT1	20	40	40				100						
CAT2	20	40	40				100						
CAT3	20	50	30				100						
ESE	10	40	50				100						

20BCT34 - COMPUTER ORGANIZATION

Programme& Branch	B.Sc – Computer Systems and Design, Information Systems and Software Systems	Sem.	Category	L	Т	Р	Credit
Prerequisites	Digital Principles and Logic Design	3	PC	3	1	0	4

Preamble To provide the basics of organization and architecture of a digital computer. It also emphasis on arithmetic operations, memory system, instruction processing and pipelining.

Unit– I Basic Structure and Machine Instructions:

Computer Types – Functional Units – Operational Concepts – Bus Structures – Software – Performance – Multiprocessors and Multicomputers. Machine Instructions: Memory Locations and Addresses Memory Operations – Instructions and Instruction Sequencing – Addressing Modes.

Unit – II Input/Output Organization:

Accessing I/O Devices– Interrupts: Interrupt Hardware – Enabling and Disabling Interrupts – Handling Multiple Devices – Controlling Device Requests – Exceptions – Use of interrupts in Operating Systems – Direct Memory Access – Buses: Synchronous Bus – Asynchronous Bus. Interface Circuits: Parallel Port – Serial Port.

Unit – III Memory System:

Basic Concepts – Semiconductor RAM Memories – Read–Only Memories – Speed, Size and Cost – Cache Memories: Mapping Functions – Replacement Algorithms – Example of Mapping Techniques – Examples of Caches in Commercial Processors – Virtual Memories

Unit – IV Arithmetic Operations:

Addition and Subtraction of Signed Numbers – Design of Fast Adders – Multiplication of Positive Numbers – Signed–Operand Multiplication – Fast Multiplication – Integer Division – Floating Point Numbers and Operations.

Unit – V Processing Unit and Pipelining:

Fundamental Concepts – Execution of a Complete Instruction – Multiple Bus Organization – Hardwired Control – Microprogrammed Control. Pipelining: Basic Concepts – Data Hazards – Instruction Hazards.

Lecture:45 Tutorial:15 Total:60

9+3

9+3

9+3

9+3

9+3

TEXT BOOK:

Hamacher Carl, VranesicZvonko, ZakySafwat, "Computer Organization", 5th Edition, McGraw Hill Education, Reprint 2016.

REFERENCES:

1 Stallings William, "Computer Organization and Architecture Designing for Performance", 10th Edition, Pearson Education, 2016.

2 John P.Hayes "Computer Architecture and Organization", 3rd Edition, McGraw Hill Education, Indian Edition, 2017.



	SE OUTCOMES: mpletion of the course, the students will be able to	BT Mapped (Highest Level)
CO1	implement the basic instruction formats and addressing modes	Applying (K3)
CO2	outline the input / output organization of computer	Understanding (K2)
CO3	interpret the different memory types of a system	Understanding (K2)
CO4	compute the various arithmetic operations	Applying (K3)
CO5	illustrate the processing units and pipelining concepts	Understanding (K2)

	Mapping of COs with POs and PSOs													
COs/POs	P01	PO2	PO3	PO4	PO5	P06	P07	PO8	PO9	PO10	P011	PO12	PSO1	PSO2
CO1	3	2	1	1									2	3
CO2	2	1											3	2
CO3	2	1											2	3
CO4	3	2	1	1									2	3
CO5	2	1											3	2

1-Slight,2-Moderate,3-Substantial,BT-Bloom"sTaxonomy

	ASSESSMENT PATTERN – THEORY												
Test / Bloom's Category*	Remembering (K1) %	Understanding (K2) %	Applying (K3) %	Analyzing (K4) %	Evaluating (K5) %	Creating (K6) %	Total %						
CAT1	20	50	30				100						
CAT2	30	70					100						
CAT3	20	50	30				100						
ESE	25	45	30				100						

20BCT35 – SOFTWARE ENGINEERING

	B.Sc – Computer Systems and Design, Information Systems and Software Systems	Sem.	Category	L	т	Р	Credit
Prerequisites	Nil	3	PC	3	1	0	4

Preamble This course introduces the software engineering concepts and software development lifecycle. It focuses on requirement analysis, design, risk management and testing.

Unit- I Software Process Models:

Introduction: Software Engineering – Software Process - A Generic Process Model – Defining a framework activity – Identifying a Task set – Process Patterns – Process Assessment and Improvement – Process Models: Prescriptive Process Models – Specialized Process Models - Unified Process – Case Study: Identification and analysis of process model.

Unit - II Requirements Engineering:

Requirements Engineering: Requirements Engineering Tasks – Establishing the Groundwork – Eliciting requirements – Developing Use cases – Building the Analysis Model – Negotiating Requirements –Requirements Monitoring – Validating Requirements – Requirements Modeling: Scenario-Based Methods – Class-Based Methods. Case Study: Requirements model for Web/Mobile Applications.

Unit - III Design Engineering:

Design Engineering: Design Process – Design concepts – The Design Model: Data Design Elements- Architectural Design Elements – Interface Design Elements – Component-level design Elements – Deployment-Level Design Elements. Component- Level Design: Component – Designing Class-Based Components-Conducting Component-level Design. Case Study: Component-Level Design for Mobile Apps.

Unit - IV Risk Management:

Risk Management: Reactive and Proactive Risk strategies – Software Risks - Risk Identification, Risk Projection and Risk Refinement – Risk Mitigation, Monitoring and Management – RMMM Plan. Estimation for Software Projects: COCOMO Model. Case Study: Effort Estimation using COCOMO model.

Unit - V Software Testing and Agile Development:

Software Testing: Issues – Unit Testing - Integration Testing – Validation Testing - System Testing - Black Box Testing - White Box Testing – Agile development: Agility – Agile Process – Extreme Programming –Scrum – A Tool set for the Agile Process. Case Study: Testing Mobile Apps.

Lecture:45, Tutorial:15, Total:60

TEXT BOOK:

Roger S.Pressman and Bruce R. Maxim, "Software Engineering- A Practitioner's Approach", 8th Edition, McGraw-Hill International, 2019.

REFERENCES:

1	Ian Sommerville, "Software Engineering", 10th Edition, Pearson Education, 2016.	
2	Pankaj Jalote, "An Integrated Approach to Software Engineering", 3rd Edition, Narosa Publishing House Pvt. Ltd., Reprint 2014	

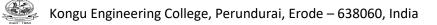
9+3

9+3

9+3

9+3

9+3



	COURSE OUTCOMES: On completion of the course, the students will be able to					
CO1	Illustrate the concepts of software processes and software process models	Understanding (K2)				
CO2	describe the scenario-based and class-based models of software systems	Understanding (K2)				
CO3	apply design concepts and frame conceptual models for a given project	Applying (K3)				
CO4	calculate effort estimation using COCOMO model	Applying (K3)				
CO5	explain the testing strategies for ensuring software quality and agile development process	Understanding (K2)				

	Mapping of Cos with Pos and PSOs										
02	PO3	PO4	PO5	PO6	P07	PO8	PO9	PO10	PO11		

COs/POs	PO1	PO2	PO3	PO4	PO5	PO6	PO7	PO8	PO9	PO10	PO11	PO12	PSO1	PSO2
CO1	2	1											2	3
CO2	2	2											2	3
CO3	3	2	2	1									3	3
CO4	3	2	1	1									2	3
CO5	2	1											1	3

Silgnt,2-iviouerate,3-Substantial,Bi-Bloom"s laxonomy .

	ASSESSMENT PATTERN - THEORY										
Test / Bloom's Category*	Remembering (K1) %	Understanding (K2) %	Applying (K3) %	Analyzing (K4) %	Evaluating (K5) %	Creating (K6) %	Total %				
CAT1	40	60					100				
CAT2	20	50	30				100				
CAT3	20	50	30				100				
ESE	30	40	30				100				

20BCL31 - JAVA PROGRAMMING LABORATORY

Programme& Branch	B.Sc - Computer Systems and Design, Information Systems and Software Systems	Sem.	Category	L	Т	Р	Credit
Prerequisites	NIL	3	PC	0	0	4	2

Preamble	This course provides knowledge in the core concepts and implementation of object-oriented features in Java
	programming.

List of Exercises / Experiments:

1.	Implementation of command line arguments in Java.
2.	Implement the concepts of classes and objects.
3.	Write a java program to implement overloading and constructors.
4.	Implementation of inheritance and method overriding.
5.	Implementation of multiple inheritances using interface.
6.	Create and import a user defined package.
7.	Implementation of multithreading concept.
8.	Implementation of exception handling mechanisms.
9.	Perform read and write operations in a text file.
10.	Write a java program to implement collections.

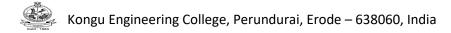
REFERENCES/MANUAL/SOFTWARE:

1. Laboratory Manual

	COURSE OUTCOMES: completion of the course, the students will be able to							
CO1	demonstrate constructors and method overloading using classes and objects.	Applying(K3), Manipulation(S2)						
CO2	implement inheritance and packages for an application.	Applying(K3), Precision(S3)						
CO3	experiment with multithreading, exception handling mechanism and collections.	Applying(K3), Precision(S3)						

	Mapping of Cos with Pos and PSOs													
COs/POs	PO1	PO2	PO3	PO4	PO5	P06	P07	PO8	PO9	PO10	PO11	PO12	PSO1	PSO2
CO1	2	1											2	3
CO2	3	2	1	1									2	3
CO3	3	2	1	1									2	3
1–Slight,2–M	-Slight,2-Moderate,3-Substantial,BT-Bloom"sTaxonomy													

Total: 60



20BCL32 - OPERATING SYSTEMS LABORATORY

Programme & Branch	B.Sc & Computer Systems and Design, Information Systems and Software Systems	Sem.	Category	L	Т	Р	Credit
Prerequisites	NIL	3	PC	0	0	4	2

Preamble	This course emphasis on Unix commands and C programming for the implementation of disk scheduling problems, file	
	and process control operations.	

List of Exercises / Experiments:

		Total: 60
10.	Implementation of file operations.	
9.	Implementation of FIFO page replacement algorithm.	
8.	Implementation of SJF scheduling.	
7.	Implementation of FCFS scheduling.	
6.	Write the C program to, Implement producer consumer problem.	
5.	Write a shell script program usinga. shell variables and commandsb. branching control structuresc. loop control structures	
4.	Execute the commands related to process creation in Unix environment.	
3.	Execute the commands related to regular expressions and disk management in Unix.	
2.	Execute the commands related to Standard I/O, Redirection Pipes and Filters in Unix.	
1.	a. Execute the basic Unix commands:b. Execute the Directory and File commandsc. Execute the commands related to file attributes and permission in Unix environment.	
	a Evenue the basis Univ commonder	

REFERENCES/MANUAL/SOFTWARE:

1. Lab Manual/ Linux OS

	SE OUTCOMES: mpletion of the course, the students will be able to	BT Mapped (Highest Level)
CO1	demonstrate various Unix commands related to file and process management	Applying(K3), Imitation(S1)
CO2	demonstrate inter process communication with the system calls	Applying(K3), Manipulation(S2)
CO3	perform scheduling and the page replacement problems	Applying(K3), Manipulation (S2)

	Mapping of COs with POs and PSOs													
COs/POs	PO1	PO2	PO3	PO4	PO5	P06	P07	PO8	PO9	PO10	P011	PO12	PSO1	PSO2
CO1 3 2 1 1 2 3												3		
CO2	3	2	1	1									2	3
CO3	3	2	1	1									2	3
1 – Slight, 2	– Modera	ate, 3 – 3	Substan	tial, BT-	Bloom"	s Taxon	omy							



20BCL33 - DATABASE MANAGEMENT SYSTEMS LABORATORY

Programme& Branch	B.Sc – Computer Systems and Design, Information Systems and Software Systems	Sem.	Category	L	Т	Р	Credit
Prerequisites	Nil	3	PC	0	0	4	2

To provide the knowledge in the basics of database management systems and it focuses on writing SQL queries to Preamble design and access the database.

List of Exercises / Experiments:

1.	Study of DDL commands, DML commands, DCL commands and TCL commands.
2.	Design relations to implement the integrity constraints (primary key, foreign key, unique and check constraints).
3.	Apply aggregate functions to group the values of multiple rows.
4.	Implement group by functions with having clause.
5.	Retrieval of data from one or more relations with nested sub queries.
6.	Apply join operations to retrieve data from multiple relations.
7.	Construct views from a single table/ multiple tables and demonstrate the manipulation of views.
8.	Develop PL/SQL functions with select and update statements.
9.	Develop stored and unnamed PL/SQL procedures to retrieve data from a relation.
10.	Demonstrate the execution of Triggers whenever the insertion or deletion event occurs in the database.
	Total: 60

REFERENCES/MANUAL/SOFTWARE:

1. Laboratory Manual

	SE OUTCOMES: npletion of the course, the students will be able to	BT Mapped (Highest Level)
CO1	design student and banking database.	Applying (K3), Manipulation (S2)
CO2	execute views and nested sub queries on a database.	Applying (K3), Manipulation (S2)
CO3	manipulate database using PL/SQL functions and procedures.	Applying (K3), Precision (S3)

	Mapping of COs with POs and PSOs													
COs/POs	P01	PO2	PO3	PO4	PO5	PO6	P07	PO8	PO9	PO10	PO11	PO12	PSO1	PSO2
CO1 3 2 1 1 2 3													3	
CO2	3	2	1	1									2	3
CO3	CO3 3 2 1 1 2 3													3
1 – Slight, 2 -	- Modera	ate, 3 – 8	Substan	tial, BT-	- Bloom	"s Taxo	nomy							



20BCT41 - OPEN SOURCE PROGRAMMING

Programme & Branch	B.Sc - Computer Systems and Design, Information Systems and Software Systems	Sem.	Category	L	Т	Р	Credit
Prerequisites	Web Programming	4	PC	3	0	0	3

Preamble To deal with the programming concepts in open source languages like PHP with MySQL and to develop database driven web applications.

UNIT - I Introduction to PHP Programming:

Basic HTML and PHP Syntax - Sending Data to The Web Browser - Adding Comments - Variables: Types of Variables – Quotation Marks - HTML Forms: Creating Simple HTML Forms – Receiving Form Data in PHP - Displaying errors.

UNIT - II Strings, Control Structures and Arrays:

Strings - Concatenating Strings – Encoding and Decoding Strings – Substrings - Control Structures: If conditional – types – Switch – For Loop – Array: Creating an Array – Adding items to an array – Multidimensional arrays – Sorting – Creating array from a form – Regular Expression.

UNIT- III Creating Web Applications and User-defined Functions:

Creating Templates – Using External Files – Constants – Date and Time – Sticky forms – Sending Emails – Understanding HTTP Headers - Functions: Creating and Using simple functions – Function call with arguments – Default arguments – Function with return values.

UNIT- IV Introduction to Database:

Introduction to SQL – Connecting to MySQL – Error Handling – Creating Table – Inserting Data to database – Securing Query data - Retrieving data – Deleting data – updating data in a database.

UNIT- V Cookies, Sessions and File Handling:

Creating Cookies – Manipulating Cookies – Creating a Session – Manipulating sessions - Files and Directories: File Permissions – Lock Files – File Uploads – Navigating Directories – Reading Files incrementally.

TEXT BOOK:

1. Larry Ullman, "PHP for the Web", 5th Edition, Pearson Education, 2016.

REFERENCES:

1. David Powers, "PHP Solutions: Dynamic Web Design Made Easy", 3rd Edition, Apress Publications, 2014.

2. Luke Welling and Laura Thomson, "PHP and MySQL Web Development", 5th Edition, Addison Wesley, 2016.

Total:45

9

9

9

9

9



	SE OUTCOMES: mpletion of the course, the students will be able to	BT Mapped (Highest Level)
CO1	outline the programming constructs of PHP	Understanding (K2)
CO2	create HTML forms using control structures and arrays	Applying (K3)
CO3	design web pages with user-defined functions	Applying (K3)
CO4	develop web applications with database connectivity	Applying (K3)
CO5	Implement various session handling techniques and file manipulations	Applying (K3)

	Mapping of COs with POs and PSOs													
COs/POs	PO1	PO2	PO3	PO4	PO5	PO6	PO7	PO8	PO9	PO10	P011	PO12	PSO1	PSO2
CO1	2	1											3	2
CO2	3	2	1	1									2	3
CO3	3	2	1	1									2	3
CO4	3	2	1	1									2	3
CO5	3	2	1	1									2	3
1 – Slight, 2 -	- Modera	te, 3 – S	Substanti	al, BT- E	Bloom's	Taxonor	ny							

	ASSESSMENT PATTERN - THEORY												
Test / Bloom's Category*	Remembering (K1) %	Understandin g(K2) %	Applyin g(K3) %	Analyzin g(K4) %	Evaluatin g(K5) %	Creatin g(K6) %	Total %						
CAT1	30	40	30				100						
CAT2	30	30	40				100						
CAT3	30	30	40				100						
ESE	20	30	50				100						

20BCT42 - COMPUTER NETWORKS

Branch	B.Sc - Computer Systems and Design, Information Systems and Software Systems	Sem.	Category	L	Т	Р	Credit
Prerequisites	Nil	4	PC	3	1	0	4

Preamble	This course will help the students to gain knowledge in computer network components, models and technolo further provides the functionalities of protocols in use at different layers of networks.	gies. It
UNIT -I	Introduction:	9+3

Overview of the Internet - Networks- Switching- The Internet- Accessing the Internet- Hardware and Software –Protocol Layering Scenarios-TCP/IP Protocol Suite-The OSI Model- Standards and Administration - Internet Standards - Internet Administration - Transmission Media: Guided Media-Unguided Media Wireless.

UNIT -II Application Layer: 9+3 Introduction - Providing Services-Application Layer Paradigm-Client-Server Paradigm - Application Programming Interface-Using Services of the Transport Layer-Standard Client-Server Applications - World Wide Web and HTTP-FTP-Electronic Mail-TELNET-Secure Shell (SSH)-Domain Name System (DNS)-Socket Interface Programming.

UNIT -III Transport Layer: 9+3 Introduction - Transport Layer Services- Transport Layer Protocols - Simple Protocol-Stop and Wait Protocol-Go Back N Protocol-Selective Repeat Protocol- Bidirectional Protocols Piggybacking - Internet Transport Layer Protocols-User Datagram Protocol (UDP) - User Datagram-UDP Services-UDP Applications-Transmission Control Protocol (TCP) - TCP Services - State Transition Diagram-Flow Control-Error Control-TCP Congestion Control.

UNIT -IV Network Layer:

Introduction - Network Layer Services - Network Layer Congestion - Structure of a router - Network Layer Protocols - IPv4 Datagram format - IPv4 Addresses - Next Generation IP - IPv6 Addressing - Unicast Routing - Routing algorithms - Unicast Routing Protocols.

UNIT - V Data Link Layer:

Introduction - Data Link Control (DLC) - Framing - Flow and Error Control - Error Detection and Correction - Two DLC Protocols -Multiple Access Protocols (MAC) - Random Access -Controlled Access – Link Layer Addressing - Wired LANs Ethernet Protocol -IEEE Project 802 - Standard Ethernet - Virtual LANs.

Lecture:45, Tutorial:15, Total:60

9+3

9+3

TEXT BOOK:

Forouzan Behrouz A, Moshrraf Firouz, "Computer Networks A Top-Down Approach", 1st Edition, Tata McGraw Hill Education, 2018.

REFERENCES:

1 Kurose F. James, Ross W. Keith, "Computer Networking A Top-Down Approach", 7th Edition, Pearson Education, 2018.

2 Andrew S.Tanenbaum, Nick Feamster, David J.Wetherall, "Computer Networks", 6th Edition, Pearson Education, 2020.

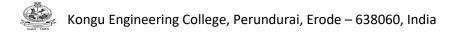


COURSE OUTCOMES: On completion of the course, the students will be able to	BT Mapped (Highest Level)
CO1 explain the overview of the Internet, layered architecture and the data transfer through the Internet.	Understanding(K2)
CO2 interpret the functionalities of network applications like HTTP, FTP, DNS and Email	Understanding(K2)
CO3 outline the end-to-end functionalities of transport layer protocols	Understanding (K2)
CO4 apply IP addressing to construct forwarding and routing solutions	Applying(K3)
CO5 experiment the flow control and error control techniques at data link layer level	Applying(K3)

	Mapping of COs with POs and PSOs													
COs/POs	P01	PO2	PO3	PO4	PO5	PO6	PO7	PO8	PO9	PO10	P011	PO12	PSO1	PSO2
CO1	2	1											1	3
CO2	2	1											2	3
CO3	2	1											2	3
CO4	3	2	1	1									2	3
CO5	3	2	1	1									2	3
1 – Slight 2 -	Modera	to 3 9	Substan	tial BT	Bloom	e Tayor								1

1 – Slight, 2 – Moderate, 3 – Substantial, BT- Bloom"s Taxonomy

ASSESSMENT PATTERN - THEORY Test / Bloom's Rememberin Understandin Analyzin Evaluatin Creatin Applyin Total g(K6) % Category* g(K1) % g(K2) % g(K3) g(K4) % g(K5) % % % CAT1 40 60 100 70 CAT2 30 100 CAT3 30 40 30 100 ESE 20 50 30 100



20BST41 - SOFTWARE TESTING

Programme& Branch	B.Sc – Software Systems	Sem.	Category	L	Т	Р	Credit
Prerequisites	Software Engineering	IV	PC	3	0	0	3

Preamble This course provides fundamentals of software testing and implements various testing methodologies to develop quality software.

Unit - I SDLC Models and Testing:

Phases of Software Project – Quality Assurance and Control – Testing, Verification and Validation – Process model to different phases – Life cycle models – White Box Testing: Definition – Static Testing-Static Testing by Human-Static Analysis Tools – Structural testing – Code Functional Testing-Code Coverage Testing-Code Complexity Testing-Challenges.

Unit - II Black Box Testing:

Definition – why and when to do black box testing – How to do black box testing – Integration Testing: Definition – Types – Phase of testing – Scenario Testing – Defect bash.

Unit - III System and Acceptance Testing:

Overview – Functional versus Non-functional testing – functional system testing – Non Functional Testing – Acceptance Testing – Summary of testing phases.

Unit - IV Performance Testing:

Introduction – Factors Governing Performance testing – Methodology – Tools – Process – Challenges – Regression Testing: Definition – Types – When and How to do Regression testing.

Unit - V Test Management and Automation:

Test Planning – Test Management – Test process – Test Reporting – Software Test Automation: Definition – Skills – Scope of Automation – Design and Architecture – Requirements – Process model.

Total:45

9

9

9

9

9

TEXT BOOK:

1. Srinivasan Desikan and Gopalaswamy Ramesh, "Software Testing: Principles and Practices", 1st Edition, Pearson Education, 2016.

REFERENCES:

1.	Paul Ammann and Jeff Offutt, "Introduction to Software Testing", 2nd Edition, Cambridge University Press, 2017.
2.	Ali Mili, Fairouz Tchier, "Software Testing: Concepts and Operations", 1st Edition, John Wiley & Sons, Inc, 2015.



	SE OUTCOMES: mpletion of the course, the students will be able to	BT Mapped (Highest Level)							
CO1	explore the process involved in testing and prepare test case for White Box Testing	Applying (K3)							
CO2	CO2 write test case for Black Box testing using different methods and perform the testing								
CO3	Illustrate the various functional and non functional testing in a software	Understanding(K2)							
CO4	outline the methodologies to carry out performance testing	Understanding(K2)							
CO5	O5 prepare test plan and use appropriate automation tools.								

	Mapping of COs with POs and PSOs													
COs/POs	P01	PO2	PO3	PO4	PO5	PO6	P07	PO8	PO9	PO10	P011	PO12	PSO1	PSO2
CO1	3	2	1	1									2	3
CO2	3	2	1	1									2	3
CO3	2	1											2	3
CO4	2	1											2	3
CO5	2	1											2	3
CO5 1 – Slight, 2 -	Z	1 ate. 3 – S	Substan	tial. BT-	Bloom"	s Taxon	omv						2	3

ASSESSMENT PATTERN - THEORY												
Test / Bloom's Category*	Rememberin g(K1) %	Understandin g(K2) %	Applying (K3) %	Analyzing (K4) %	Evaluating (K5) %	Creating (K6) %	Total %					
CAT1	20	50	30				100					
CAT2	30	50	20				100					
CAT3	40	60					100					
ESE	30	45	25				100					



20BCT44 - DATA WAREHOUSING AND DATA MINING

Programme & Branch	B.Sc - Computer Systems and Design, Information Systems and Software Systems	Sem.	Category	L	Т	Р	Credit
Prerequisites	Database Management Systems	3	PC	3	1	0	4

Preamble This course imparts the knowledge of data warehousing and data mining concepts and implements the various data mining algorithms.

UNIT –I Data Mining: 9+3 Introduction – Data mining – Evolution – Kinds of Data – Kinds of Patterns – Data Preprocessing: Need for Data Preprocessing – Major Tasks in Preprocessing – Data Cleaning – Data Integration – Data Reduction – Data Transformation and Discretization.

UNIT –II Data Warehousing and Online Analytical Processing:

Data Warehouse: Basic Concepts – Data Warehouse Modeling – Data Cube and OLAP – Data Warehouse Design and Usage: A Business Analysis Framework for Data Warehouse Design – Data Warehouse Design Process – DataWarehouse Usage for Information Processing – From Online Analytical Processing to Multidimensional Data Mining – Data Warehouse Implementation.

UNIT –III Association Rule Mining:

Mining Frequent Patterns, Associations and Correlations: Basic Concepts – Frequent Item Set Mining Methods – Apriori Algorithm: Finding Frequent Itemsets by Confined Candidate Generation – Generating Association Rules from Frequent Itemsets – Improving the Efficiency of Apriori – A Pattern–Growth Approach for Mining Frequent Itemsets – Mining Frequent Itemsets Using the Vertical Data Format – Mining Closed and Max Patterns – Pattern Evaluation Methods – Constraint–Based Frequent Pattern Mining.

UNIT –IV Classification:

Basic Concepts – Decision Tree Induction – Bayes Classification Methods – Bayes' Theorem – Naive Bayesian Classification – Rule–Based Classification – Bayesian–Belief Networks– Classification by Backpropogation.

UNIT– V Clustering:

Cluster Analysis: Requirements – Partitioning Methods – K-Means, K- Medoids – Hierarchical Methods – Agglomerative versus Divisive Hierarchical Clustering – Distance Measures in Algorithmic Methods – BIRCH: Multiphase Hierarchical Clustering Using Clustering Feature Trees – Chameleon: Multiphase Hierarchical Clustering Using Dynamic Modeling – Probabilistic Hierarchical Clustering – Outlier Detection: Outliers and Outlier Analysis – Outlier Detections Methods – Statistical Approaches.

TEXT BOOK:

Lecture: 45, Tutorial: 15, Total: 60

9+3

9+3

9+3

9+3

1. Jiawel Han, Micheline Kamber and Jian Pel. "Data Mining Concepts and Techniques", 3rd Edition, Elsevier, 2016.

REFERENCES:

Press, 2019.

Mehmed Kantardzic, "Data Mining Concepts, Models, Methods and Algorithms", 3rd Edition, Wiley, 2020.
 Parteek Bhatia, "Data Mining and Data Warehousing: Principles and Practical Techniques", 1st Edition, Cambridge University

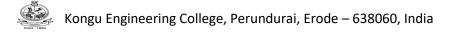


	SE OUTCOMES: mpletion of the course, the students will be able to	BT Mapped (Highest Level)						
CO1	interpret the basic concepts of data mining and preprocessing techniques	Understanding (K2)						
CO2	implement the various data warehousing techniques	Applying (K3)						
CO3	articulate frequent item sets in association rule mining	Applying(K3)						
CO4	analyze the various classification methods	Analyzing(K4)						
CO5	D5 demonstrate the clustering methods							

				N	lapping	of COs	s with P	Os and	PSOs					
COs/POs	P01	PO2	PO3	PO4	PO5	P06	P07	PO8	PO9	PO10	PO11	PO12	PSO1	PSO2
CO1	2	1											2	3
CO2	3	2	1	1									2	3
CO3	3	2	1	1	2	1			3				2	3
CO4	3	3	2	2	1	2			2				3	3
CO5	3	2	1	1	3	2			1				2	3
1 – Slight 2 -	Modera	to 3 S	ubetanti	al BT_	Bloom's	Tayono	mv							

1 – Slight, 2 – Moderate, 3 – Substantial, BT– Bloom's Taxonomy

	ASSESSMENT PATTERN - THEORY												
Test / Bloom's Category*	Rememberin g(K1) %	Understandin g(K2) %	Applyin g(K3) %	Analyzin g(K4) %	Evaluatin g(K5) %	Creatin g(K6) %	Total %						
CAT1	20	50	30				100						
CAT2	20	50	30				100						
CAT3	10	50	30	10			100						
ESE	20	40	30	10			100						



20BCT45 - OBJECT ORIENTED ANALYSIS AND DESIGN

Programme & Branch	B.Sc - Computer Systems and Design, Information Systems and Software Systems	Sem.	Category	L	Т	Р	Credit
Prerequisites	Nil	4	PC	3	0	0	3

Preamble To focus on analysis and design of objects and classes based on object oriented techniques and methodologies using UML.

UNIT - I Introduction: 9

An overview – Object basics: Object state and properties – Behavior – Methods – Messages – Information hiding – Class hierarchy – Polymorphism - Relationships – Associations – Aggregations- Identity – Dynamic binding – Persistence – Meta classes – Object oriented system development life cycle.

UNIT - II Methodologies and UML:

Introduction – Survey – Rumbaugh, Booch, Jacobson methods – Patterns - Frameworks – Unified Approach - Unified modelling language: Static and Dynamic models – UML diagrams – Class diagram – Use case diagrams – Interaction diagram – State chart diagram – Activity diagram - Component diagram – Deployment diagram – Dynamic modelling – Model organization – Extensibility – Case study.

UNIT- III Object Oriented Analysis:

Identifying Use case – Business object analysis – Use case driven object oriented analysis – Use case model – Documentation – Classification – Identifying object, relationships, attributes, methods: Associations - Super-sub class – A part of relationships - Identifying attributes and methods – Object responsibility – construction of class diagram for generalization, aggregation.

UNIT- IV Object Oriented Design:

Introduction - Design Process - Design Axioms – Corollaries – Design patterns - Designing Classes: Object oriented design Philosophy - UML object constraint language – Process - Class Visibility – Refining Attributes – Designing Methods and Protocols – Packages and Managing classes – Case study.

UNIT- V View Layer:

Introduction – UI design as a creative process – Designing view layer classes – Macro-level process - Micro-level process – Purpose of a view layer interface – Prototyping the UI – Case Study.

TEXT BOOK:

Total:45

9

9

9

9

1. Bahrami Ali, "Object Oriented Systems Development", 1st Edition, Tata McGraw Hill Publishing Company, New Delhi, 2017 **REFERENCES:**

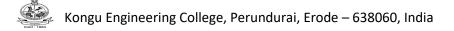
1. Martin Fowler, "UML Distilled: A Brief Guide to the Standard Object Modeling Language", 3rd Edition, Pearson Education, 2018

2. Bhuvan Unhelkar, "Software Engineering with UML", 1st Edition, CRC Press, 2017



	SE OUT			he stude	ents will	be able	to							BT Mappe ghest Lev		
CO1	interpre	t the ba	sics of o	bject ori	entation	and the	e system	develo	pment li	fecycle			Ur	Iderstandii	ng (K2)	
CO2	illustrate	e the me	thodolo	gies usi	ng UML	diagram	าร							Applying (K3)		
CO3	O3 demonstrate object oriented analysis by identifying usecases, classes and their relationships													Applying (K3)		
CO4 develop object oriented systems using axioms, corollaries Applying (K											(K3)					
CO5	show ho	ow user	interfac	e desigr	is carri	ed out ir	n view la	yer					Ur	Iderstandii	ng (K2)	
					N	lapping	of COs	with P	Os and	PSOs						
COs/	'POs	P01	PO2	PO3	PO4	PO5	P06	P07	PO8	PO9	PO10	P011	PO12	PSO1	PSO2	
С	01	2	1											2	3	
С	02	3	2	1	1	3								2	3	
С	O3	3	2	1	1	2								2	3	
С	04	3	2	1	1	2								2	3	
С	O5	2	1	1	1									1	3	
1 – Sli	ght, 2 –	Moderat	te, 3 – S	ubstanti	al, BT- E	Bloom's ⁻	Taxonor	ny								

		ASSESSMENT	PATTERN - TI	HEORY			
Test / Bloom's Category*	Rememberin g(K1) %	Understandin g(K2) %	Applyin g(K3) %	Analyzin g(K4) %	Evaluatin g(K5) %	Creatin g(K6) %	Total %
CAT1	30	50	20				100
CAT2	30	30	40				100
CAT3	30	40	30				100
ESE	30	30	40				100



20BCL41 - OPEN SOURCE PROGRAMMING LABORATORY

Programme & Branch	B.Sc - Computer Systems and Design, Information Systems and Software Systems	Sem.	Category	L	Т	Р	Credit
Prerequisites	Web Programming Laboratory	4	PC	0	0	4	2

Preamble To provide the knowledge in developing integrated web applications using PHP and MySQL.

List of Exercises / Experiments:

Write a PHP program for String Concatenation
Write a PHP code using constants and variables
Design a HTML page for validating form elements
Write a PHP program using arrays
Create a registration form with PHP and MYSQL and apply sticky forms in it
Write a PHP Program to implement user-defined functions
Create a web page to insert records to student table, department table (with key constraints) using database connectivity
Develop a PHP code to retrieve the records from student and department table
Write a PHP code with MYSQL for changing the password in student table
Design a web page for file uploading and handling sessions

REFERENCES/MANUAL/SOFTWARE:

Total: 60

1. Lab Manual

COURSE OUTCOMES.

	SE OUTCOMES: npletion of the course, the students will be able to	BT Mapped (Highest Level)
CO1	apply basic functionalities in PHP	Applying (K3), Manipulation (S2)
CO2	validate the web forms and accessing the array elements	Applying (K3), Manipulation (S2)
CO3	connect PHP with data base and manipulate the data base through PHP	Applying (K3), Precision (S3)

	Mapping of COs with POs and PSOs													
COs/POs	P01	PO2	PO3	PO4	PO5	PO6	P07	PO8	PO9	PO10	P011	PO12	PSO1	PSO2
CO1	3	2	1	1									2	3
CO2	3	2	1	1									2	3
CO3	3	2	1	1									2	3
1 – Slight, 2	– Slight, 2 – Moderate, 3 – Substantial, BT- Bloom's Taxonomy													

20BSL41 SOFTWARE TESTING LABORATORY

Programme& Branch	B.Sc - Software Systems	Sem.	Category	L	Т	Р	Credit
Prerequisites	Java Programming Laboratory	4	PC	0	0	4	2

Preamble To provide practical knowledge in testing of software and understand the automation test approach

List of Exercises / Experiments:

1.	Perform testing in the context sensitive mode using WinRunner
2.	Perform testing in the analog sensitive mode using WinRunner
3.	 Implement insertion sorting in java to arrange array elements and do the following draw the control flow graph find the cyclomatic complexity derive different test cases, execute these test cases and discuss the test results.(Ascending, descending, one, two and three elements,min/max as pivot element)
4.	Implement the binary search algorithm, determine the independent paths using this derive the test cases and analyze the test case results.
5.	Introduction to Selenium and its installation
6.	Implement positive and negative test cases for registration page.
7.	 Construct a java program and perform the following testing Code coverage Path coverage Condition coverage Loop coverage
8.	Write a java program to Open a Web Page using Chrome, Firefox browser and fetch the webpage details.
9.	Implement the Browser Navigation Commands and identify the web elements using tag name, link text, id and Xpath.
10.	Design a simple test script to validate each field of the registration page
	Total:60

REFERENCES/MANUAL/SOFTWARE:

1. Laboratory Manual / Selenium

	SE OUTCOMES: mpletion of the course, the students will be able to	BT Mapped (Highest Level)
CO1	experiment with user navigations and test the program flow.	Applying (K3), Precision (S3)
CO2	test the web sites using selenium tool.	Applying (K3), Manipulation(S2)
CO3	validate the web elements of a web page.	Applying (K3), Precision (S3)

	Mapping of COs with POs and PSOs													
COs/POs	PO1	PO2	PO3	PO4	PO5	PO6	PO7	PO8	PO9	PO10	PO11	PO12	PSO1	PSO2
CO1	3	2	1	1	2								2	3
CO2	3	2	1	1	1								2	3
CO3	3	2	1	1	1								2	3
1 - Slight, 2 -	Moderat	e, 3 - Su	bstantia	al, BT- B	Bloom"s	Taxono	my							

20BCL43 - OBJECT ORIENTED ANALYSIS AND DESIGN LABORATORY

Programme & Branch	B.Sc - Computer Systems and Design, Information Systems and Software Systems	Sem.	Category	L	Т	Р	Credit
Prerequisites	NIL	4	PC	0	0	4	2

Preamble To provide the knowledge in object oriented analysis and design using UML in Rational rose software.

List of Exercises / Experiments:

1.	Identify a software system that needs to be developed, formulate a problem statement and document its Software Requirements Specification (SRS)
2.	Identify use cases and develop the Use Case model
3.	Identify the conceptual classes and derive a Class Diagram from them
4.	Using the identified scenarios, find the interaction between objects and represent them using UML Sequence Diagrams
5.	Draw Collaboration diagrams for the system
6.	Draw relevant State Chart Diagrams for the same system.
7.	Draw Activity diagrams for the system
8.	Draw Component diagrams to depict high level physical components
9.	Draw deployment diagrams to show the configuration of run-time processing elements
10.	Generate a skeleton code structure from class diagram

REFERENCES/MANUAL/SOFTWARE:

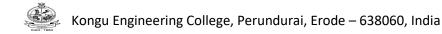
Lab Manual / Rational rose 1.

COURSE OUTCOMES

	SE OUTCOMES: npletion of the course, the students will be able to	BT Mapped (Highest Level)
CO1	formulate problem statement and prepare SRS	Understanding (K2), Manipulation(S2)
CO2	draw static UML models	Applying (K3), Precision (S3)
CO3	design dynamic UML models	Applying (K3), Precision(S3)

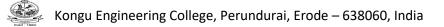
	Mapping of COs with POs and PSOs													
COs/POs	PO1	PO2	PO3	PO4	PO5	P06	PO7	PO8	PO9	PO10	P011	PO12	PSO1	PSO2
CO1	2	1											1	2
CO2	3	2	1	1	3								2	3
CO3	3	2	1	1	3								2	3
1 – Slight, 2 –	- Moderat	te, 3 – S	ubstanti	al, BT- I	Bloom"s	Taxono	my							

Total:60



SUGGESTED DOMAINS FOR CASE STUDY:

- 1. Passport automation system
- 2. Book bank
- 3. Exam registration
- 4. Stock maintenance system
- 5. Online course reservation system
- 6. Airline/Railway reservation system
- 7. Software personnel management system
- Credit card processing
 E-book management system
- 10. Recruitment system
- 11. Foreign trading system
- 12. Conference management system
- 13. BPO management system
- 14. Library management system
- 15. Student information system



20BCT51 - ARTIFICIAL INTELLIGENCE AND MACHINE LEARNING

Programme & Branch	B.Sc – Computer Systems and Design, Information Systems and Software Systems	Sem.	Category	L	Т	Р	Credit
Prerequisites	Nil	5	PC	3	0	0	3

Preamble This is an introductory course in Artificial Intelligence and Machine Learning which focuses on fundamentals of Artificial Intelligence concepts, Machine learning techniques and various machine learning algorithms.

9

9

9

9

9

Total:45

UNIT-I Artificial Intelligence :

Introduction to AI – Problem formulation – AI Applications – Problems – State Space and Search – Production Systems – Breadth first and Depth first – Travelling Salesman Problem – Heuristic search techniques: Generate and Test – Types of Hill Climbing.

UNIT – II Introduction to Machine Learning, Model Preparation and Evaluation:

Human Learning –Types – Machine Learning – Types – Problems not to be solved – Applications – Languages/tools in Machine Learning – Issue –.Machine Learning Activities –Types of data – Exploring structure of data – Data quality and remediation – Data Preprocessing – Selecting a model – Training a model – Model representation and interpretability– Model Evaluation – Improving performance of a model.

UNIT – III Supervised Learning - Classification and Regression:

Classification: Introduction – Example – Classification model – Learning steps– Common classification algorithms– K-Nearest Neighbor – Decision Tree – Support Vector Machines – Regression: Introduction – Example – Simple Linear Regression – Assumptions and Problems in Regression Analysis – Improving the Accuracy.

UNIT – IV Unsupervised Learning-Clustering:

Introduction – Unsupervised Learning Vs Supervised Learning – Applications – Clustering as a machine learning task – K-means Centroid-based Approach – K-medoids – Hierarchical clustering – Density based methods – DBSCAN.

UNIT- V Artificial Neural Network and other Learning methods

Introduction – Biological neuron – Artificial Neuron – Types of activation function – Architectures of NN – Learning process in ANN-Back propagation – Representation Learning – Ensemble learning algorithms – Regularization algorithm.

TEXT BOOK:

Elaine Rich, Kevin Knight and Shivashankar B. Nair, "Artificial Intelligence", 3rd Edition, Tata McGraw–Hill, 2017 for Unit I.
 Saikat Dutt, Subramanian Chandramouli and Amit Kumar Das, "Machine Learning", 1st Edition, 2019 Pearson Education, India, for Units II,III,IV and V.
 REFERENCES: Deepak Khemani, "A First Course in Artificial Intelligence", 1st Edition, McGraw Hill Education, India, 2017.

2. Tom M. Mitchell, "Machine Learning", Indian Edition, McGraw–Hill Education (India), 2017.

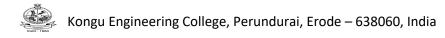
3 Stephen Marsland, "Machine Learning – An Algorithmic Perspective", 2nd Edition, Chapman and Hall/CRC Machine Learning and Pattern Recognition Series, 2014.



	SE OUTCOMES: mpletion of the course, the students will be able to	BT Mapped (Highest Level)
CO1	describe the fundamentals of artificial intelligence concepts and searching techniques	Understanding (K2)
CO2	recognize the need of data preprocessing techniques, machine learning model construction and evaluation	Understanding (K2)
CO3	analyze the performance of various classification and regression algorithms in terms of accuracy	Analyzing (K4)
CO4	implement various data clustering algorithms to cluster the given dataset	Applying (K3)
CO5	apply artificial neural network model for real life problems and describe other various learning techniques	Applying (K3)

	Mapping of COs with POs and PSOs													
COs/POs	PO1	PO2	PO3	PO4	PO5	PO6	P07	PO8	PO9	PO10	PO11	PO12	PSO1	PSO2
CO1	2	1	1	1					1	2	2	1	2	3
CO2	2	1	1	1					1	2	2	1	2	3
CO3	3	3	2	1					2	3	3	2	2	3
CO4	3	2	1	1					2	3	3	2	2	3
CO5	3	2	1	1					2	3	3	2	2	3
1 - Slight, 2 -	- Modera	te, 3 – S	ubstanti	al, BT– I	Bloom's	Taxono	my							

		ASSESSMENT	PATTERN – T	HEORY			
Test / Bloom's Category*	Remembering (K1) %	Understandin g(K2) %	Applying (K3) %	Analyzing (K4) %	Evaluating (K5) %	Creating (K6) %	Total %
CAT1	40	60					100
CAT2	20	20	40	20			100
CAT3	20	30	50				100
ESE	20	30	40	10			100



20BCT52 - MOBILE APPLICATION DEVELOPMENT

Programme& Branch	B.Sc – Computer Systems and Design, Information Systems and Software Systems	Sem.	Category	L	Т	Ρ	Credit
Prerequisites	Java Programming	5	PC	3	0	0	3

Preamble	To explore the fundamental knowledge and to create mobile applications using Android programming.		
Unit - I	Introduction:	9	l

Getting Started with Android Programming: Android- Android versions - Features of Android - Architecture of Android - Android Devices - Android Market - Android Studio - Android SDK - Creating AVDs - Launching the First Android Application - Using Android Studio for Android Development: Exploring the IDE- Using code completion - Debugging the application - Publishing the Application.

Unit - II Activities, Fragments and Intent:

Understanding Activities - Applying Styles and Themes to an Activity - Hiding the Activity Title - Dialog Window - Progress Dialog -Linking Activities using Intents - Returning Results from an Intent - Passing Data using Intent Object – Fragments - Adding Fragments Dynamically - Life Cycle of a Fragment - Interactions between fragments - Understanding the Intent Object - Using Intent Filters -Displaying Notifications.

Unit - III Android User Interface:

Understanding the Components of a Screen - Views and ViewGroups - FrameLayout - LinearLayout - TableLayout - RelativeLayout FrameLayout - ScrollView - Utilizing the Action Bar - Adding Action Items to the Action Bar - Designing User Interface with Views: Using Basic Views - Picker Views - List Views.

Unit - IV Pictures, Menus and Content Providers:

Using Images to Display Pictures - ImageView view - ImageSwitcher - GridView- Using Menus with Views - Creating the Helper Methods - Options Menu - Context Menu - Using WebView - WebView - Content Providers: Sharing Data in Android - Using a Content Provider - Creating and Using Content Provider.

Unit - V Data Persistence:

Saving and Loading User Preferences - Accessing Preferences using an Activity - Programmatically Retrieving and Modifying the Preferences Values - Persisting Data to Files - Saving to Internal Storage - Saving to External Storage - Choosing the Best Storage Option - Creating and Using Databases- Creating the DBAdapter Helper class - Using the Database Programmatically.

Total:45

9

9

9

9

TEXT BOOK:

1	J.F. DiMarzio, "Beginning Android Programming with Android Studio", 4th Edition, John Wiley & sons Inc., 2018.	
RE	FERENCES:	
1	Murat Yener, Onur Dundar, "Expert Android Studio", John Wiley & sons Inc., 2017	
2	John Horton, "Android Programming for Beginners", 2nd Edition, Packt Publishing Ltd, 2018.	1



	SE OUTCOMES: mpletion of the course, the students will be able to	BT Mapped (Highest Level)					
CO1	O1 explore the android studio environment and run the application using emulator.						
CO2	apply the activities, fragments and Intents in android applications.	Applying (K3)					
CO3	design the application using views and view groups.	Applying (K3)					
CO4	demonstrate the apps that handles images and menus.	Applying (K3)					
CO5	implement the different data storage mechanisms.	Applying (K3)					

	Mapping of COs with POs and PSOs													
COs/POs	PO1	PO2	PO3	PO4	PO5	PO6	P07	PO8	PO9	PO10	P011	PO12	PSO1	PSO2
CO1	2	1											1	3
CO2	3	2	1	1									2	3
CO3	3	2	1	1									2	3
CO4	3	2	1	1									2	3
CO5	3	2	1	1									2	3
1 – Slight, 2 -			Substan	tial, BT-	Bloom'	s Taxor	nomy						<u> </u>	0

	ASSESSMENT PATTERN – THEORY							
Test / Bloom's Category*	Remembering (K1) %	Understanding (K2) %	Applying (K3) %	Analyzing (K4) %	Evaluating (K5) %	Creating (K6) %	Total %	
CAT1	30	30	40				100	
CAT2	20	40	40				100	
CAT3	30	30	40				100	
ESE	20	30	50				100	



20BCL51 - MACHINE LEARNING LABORATORY

Programme & Branch	B.Sc – Computer Systems and Design, Information Systems and Software Systems	Sem.	Category	L	т	Ρ	Credit
Prerequisites	Python Programming	5	PC	0	0	4	2

Preamble This course provides the knowledge in Machine Learning platform and emphasizes on developing real time applications by applying Machine Learning algorithms.

List of Exercises / Experiments:

1.	Study of IDE and Cloud platform Spyder, Jupyter Notebook and Data repositories UCI and Kaggle
2.	Calculate mean, median, variance and standard deviation of the given numerical data
3.	Demonstrate plotting techniques and explore the relationship between variables of numerical data
4.	Implement k–NN algorithm for the given data.
5.	Write a program to find the attribute with maximum information gain and gain ratio for the given data
6.	Apply support vector machines algorithm
7.	Implement simple Linear regression algorithm
8.	Implement k-means clustering algorithm for the given data
9.	Explore various activation functions used in ANN
10.	Implement multi-layer Artificial Neural Network

Total: 60

REFERENCES/MANUAL/SOFTWARE:

1. Jupyter Notebook/Spyder/ Google Colab Cloud platform/Scikit–learn package

	SE OUTCOMES: mpletion of the course, the students will be able to	BT Mapped (Highest Level)
CO1	perform various data processing and plotting techniques	Applying (K3), Imitation (S1)
CO2	apply classification and clustering algorithms on the given data set	Applying (K3), Precision (S3)
CO3	develop a real time application using artificial neural network.	Applying (K3), Precision(S3)

	Mapping of COs with POs anPSOs													
COs/POs	P01	PO2	PO3	PO4	PO5	P06	P07	PO8	PO9	PO10	PO11	PO12	PSO1	PSO2
CO1	3	2	1	1	2						3	2	2	3
CO2	3	2	1	1	2						3	2	2	3
CO3	3	2	1	1	3						3	2	2	3
1 – Slight, 2 -	- Modera	te, 3 – S	ubstant	ial, BT–	Bloom"	s Taxon	omy							

20BCL52 - MOBILE APPLICATION DEVELOPMENT LABORATORY

Programme& Branch	B.Sc – Computer Systems and Design, Information Systems and Software Systems	Sem.	Category	L	Т	Р	Credit
Prerequisites	Java Programming Laboratory	5	PC	0	0	4	2

Preamble This course provides the knowledge in android programming and it emphasizes on the development of simple android applications.

List of Exercises / Experiments:

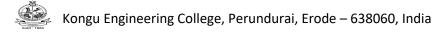
1.	Explore the android studio environment and display the "Hello World" Message.
2.	Implementation of simple activity.
3.	Implementation of fragments within the activity.
4.	Create intents to establish connection between the activities.
5.	Implementation of dialogs to interact with the users.
6.	Design the application with different views.
7.	Develop a simple calculator application.
8.	Create application to handle images using grid view and image switcher.
9.	Implementation of option menu and context menu.
10.	Create a SQLite Database application.
	Total:60

REFERENCES/MANUAL/SOFTWARE:

1. Laboratory Manual

	RSE OUTCOMES: Impletion of the course, the students will be able to	BT Mapped (Highest Level)
CO1	develop application using activities, fragments and intents.	Applying (K3), Manipulation(S2)
CO2	design the mobile application using views, viewgroups and images.	Applying (K3), Precision (S3)
CO3	create applications to handle menus and data storage.	Applying (K3), Precision (S3)

					Марр	ing of (COs wit	h POs a	and PS	Os				
COs/POs	PO1	PO2	PO3	PO4	PO5	PO6	P07	PO8	PO9	PO10	PO11	PO12	PSO1	PSO2
CO1	2	1											2	3
CO2	3	2	1	1									2	3
CO3	3	2	1	1									2	3
1 – Slight, 2	– Moder	rate, 3 –	Substa	antial, B	T- Blooi	n's Tax	onomy							



SEMESTER V - ELECTIVE - I

20BCE01 - CLOUD COMPUTING

Branch	B.Sc – Computer Systems and Design, Information Systems and Software Systems	Sem.	Category	L	Т	Р	Credit
Prerequisites	Computer Networks	5	PE	3	0	0	3

Preamble This course covers comprehensive and fundamental concepts of distributed computing and virtualization. It imparts the foundations and technologies related to the applications and services of cloud computing.	Unit - I	Distributed System Models:	9	1
	Preamble		rts the	•

Unit - I Distributed System Models:

Scalable Computing over the Internet – Technologies for Network-Based Systems – System Models for Distributed and Cloud Computing – Software Environments for Distributed Systems and Clouds.– Performance, Security, and Energy Efficiency

Unit - II Virtualization:

Implementation levels of Virtualization – Virtualization Structures – Tools and Mechanisms – Virtualization of CPU, Memory, I/O devices – Virtual Clusters and Resource Management – Virtualization for Data-Center Automation- Devops demonstration.

Cloud Platform Architecture over Virtualized Data Centers: Unit - III

Cloud computing and Service models – Data-Center Design and Interconnection Networks – Architectural Design of Compute and Storage Clouds - Public Cloud Platforms - Google App Engine - AWS - Microsoft Windows Azure - Inter-cloud Resource Management.

Unit - IV Cloud Programming and Software Environments:

Features of Cloud and Grid Platforms – Parallel and Distributed Programming Paradigms – Programming Support of Google App Engine – Programming on Amazon AWS and Microsoft Azure – Emerging Cloud Software Environments: Open Stack.

Unit - V Ubiquitous Clouds and the Internet of Things:

Cloud Trends in supporting Ubiquitous Computing – Performance of Distributed Systems and the Cloud – Enabling technologies for the Internet of Things – Innovative Applications of the Internet of Things.

TEXT BOOK:

Total:45

9

9

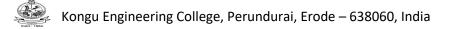
9

9

Kai Hwang, Geoffrey C Fox & Jack G Dongarra, "Distributed and Cloud Computing, From Parallel Processing to the Internet of Things", 1st Edition, Morgan Kauffmann, 2017.

REFERENCES:

1	aniel Kirsch, Judith Hurwitz, "Cloud Computing", 2nd Edition, Wiley, 2020.				
2	Marinescu, "Cloud Computing : Theory And Practice" , 2nd Edition, Elsevier India, 2020				

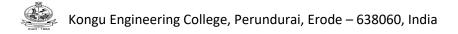


	SE OUTCOMES: npletion of the course, the students will be able to	BT Mapped (Highest Level)
CO1	explain the concepts, characteristics and benefits of Distributed System Models	Understanding (K2)
CO2	summarize the different virtualization technologies	Understanding (K2)
CO3	discuss the various cloud computing service models	Understanding (K2)
CO4	demonstrate the use of cloud platforms and software environments	Applying (K3)
CO5	explain the cloud trends that supports ubiquitous clouds and Internet of Things	Understanding (K2)

	Mapping of COs with POs and PSOs													
COs/POs	P01	PO2	PO3	PO4	PO5	P06	PO7	PO8	PO9	PO10	P011	PO12	PSO1	PSO2
CO1	2	1											3	2
CO2	2	1											3	2
CO3	2	1											3	2
CO4	3	2	1	1									2	3
CO5	2	1											3	2

1 – Slight, 2 – Moderate, 3 – Substantial, BT- Bloom"s Taxonomy

	ASSESSMENT PATTERN - THEORY												
Test / Bloom's Category*	Remembering (K1) %	Understanding (K2) %	Applying (K3) %	Analyzing (K4) %	Evaluating (K5) %	Creating (K6) %	Total %						
CAT1	40	60					100						
CAT2	40	60					100						
CAT3	25	45	30				100						
ESE	25	60	15				100						



20BSE01 - SOFTWARE QUALITY ASSURANCE

Programme& Branch	B.Sc – Software Systems	Sem.	Category	L	Т	Ρ	Credit
Prerequisites	Software Engineering	V	PE	3	0	0	3

Preamble To provide an overview of standards used to ensure software quality and define the ways to maximize the performance of software.

Unit - I Introduction and Role of Software Quality:

Introduction-Meaning of Quality -Challenge-Importance of Quality as a Business Driver – Software Quality Assurance Role in an Organization: Introduction – Organizational Framework for Software Quality Assurance – Understanding the Difference between Quality Assurance and Quality Control – Quality Assurance during SDLC Phases – Understanding the SQA Function

Unit - II Planning and Managing software Quality:

Introduction – Quality Policy, Quality Manual and the Quality Management System - Quality Management System and the Role of Management – QMS Expectations from Stakeholders View Point – Understanding Quality Assurance from SOX Compliance Perspective – Establishing the Quality Assurance Function – People's issues in Managing Software Quality Assurance – Quality Planning Dilemmas and Observations.

Unit - III Managing Software Quality Assurance Operations:

Introduction – Contents of the Quality Assurance Plan – Software Quality Assurance Organizational Level Initiatives – Defect Prevention – Quality Assurance Important Dimensions for the QA Analyst – New Technology Pilots and Change Management – Managing Process Changes – SQA Tools, Technologies, Methods and Integration.

Unit - IV ISO and Capability Maturity Models:

Introduction – Understanding the Constitution of ISO 9001 – Origin of ISO 9000 – ISO Function as an Organization – ISO Standards Development Process – ISO 9000 Family of Standards – ISO 9001:2008 – Organizational Need for ISO 9000 – ISO 9001 and Software Development – Capability Maturity Model: Introduction – Software Process Improvement (SPI) Models – Understanding High Maturity Practices – CMMI Version 1.3 overview.

Unit - V IT Service Quality, People Issues and Careers:

Introduction – Fundamental Concepts Related to Service – Service Quality Perceptions, Expectations and Measuring the Gaps – Measuring Service Quality – Quality Assurance People Issues and Careers: Introduction – Professional Growth – People Issues – Enhancing SQA Competency – Finding a Mentor – Roles for Quality Professions – Quality Certifications.

Total:45

9

9

9

9

9

TEXT BOOK:

1. Nina S. Godbole, "Software Quality Assurance: Principles and Practice for the New Paradigm", 2nd Edition, Narosa Publishing House, New Delhi, 2017.

REFERENCES:

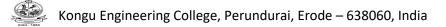
1.	Pressman Roger S, "Software Engineering: A Practitioner"s Approach", 7th Edition, McGraw-Hill, 2017.
2.	Stephan Goericke, "The Future of Software Quality Assurance", 1st Edition, Springer International Publishing, 2019.



	SE OUTCOMES: mpletion of the course, the students will be able to	BT Mapped (Highest Level)
CO1	interpret software quality and its role in an organization	Understanding (K2)
CO2	outline planning and managing of software quality	Understanding (K2)
CO3	make use of software quality assurance operations	Applying (K3)
CO4	review of ISO standards and capability maturity models	Understanding (K2)
CO5	inspect service quality and point out careers in software quality	Applying (K3)

	Mapping of COs with POs and PSOs													
COs/POs	PO1	PO2	PO3	PO4	PO5	P06	PO7	PO8	PO9	PO10	P011	PO12	PSO1	PSO2
CO1	2	1											1	3
CO2	2	1											3	2
CO3	3	2	1	1									2	3
CO4	2	1											3	2
CO5	3	2	1	1									2	3
1 – Slight, 2 –	Modera	ate, 3 – 8	Substan	tial, BT-	Bloom"	's Taxor	nomy							

	ASSESSMENT PATTERN - THEORY													
Test /Bloom's Category*	Rememberin g(K1) %	Understandin g(K2) %	Applying (K3) %	Analyzing (K4) %	Evaluating (K5) %	Creating (K6) %	Total %							
CAT1	40	60					100							
CAT2	30	60	10				100							
CAT3	30	50	20				100							
ESE	20	60	20				100							



20BSE02 - USER INTERFACE DESIGN

Programme& Branch	B.Sc – Software Systems	Sem.	Category	L	т	Ρ	Credit
Prerequisites	NIL	5	PE	3	0	0	3

Preamble To impart the common principles of user interface design and focus on maximizing usability with the user-friendly interfaces.

UNIT -I Introduction to User Interfaces, Graphical and Web User Interfaces:

Importance of User Interface -Interaction Styles-Graphical User Interface – Web User Interface – Merging of Graphical Business Systems and The Web – Principles of User Interface Design - The User Interface Design Process: Obstacles and Pitfalls in Development Path – Usability.

UNIT -II System Menus and Navigation Schemes:

Structures of Menus – Functions of Menus – Content of Menus – Formatting of Menus – Phrasing the Menu – Selecting Menu Choices – Navigating Menus – Kinds of Graphical Menus – Graphical Menu Examples.

UNIT -III Screen–Based Controls:

Operable Controls – Text Entry/Read – Only Controls – Selection Controls – Combination Entry/Selection Controls – Other Operable Controls – Custom Controls – Presentation Controls – Selecting the Proper Controls – Examples.

UNIT -IV Windows:

Window Characteristics – Components of Window – Window Presentation Styles – Types of Windows– Window Management – Organizing Window Functions –Web and the browser.

UNIT- V Feedback, Guidance, Assistance and Accessibility:

Providing the Proper Feedback – Guidance and Assistance – International Considerations: Localization – Cultural Considerations -Words and text – Images and symbols- Color, Sequence, and Functionality- Requirement's determination and testing- Accessibility: Types of Disabilities - Accessibility design.

Total:45

9

9

9

9

9

TEXT BOOK:

. Galitz O. Wilbert, "The Essential Guide to User Interface Design", 3rd Edition, Wiley Publications, New Delhi, 2015.

REFERENCES:

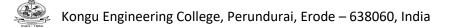
1.	Shneiderman Ben, Plaisant Catherine, Cohen Maxine and Jacobs Steven, "Designing the User Interface Strategies for Effective
	Human-Computer Interaction", 6th Edition, Pearson Education, New Delhi, 2017.
2.	Cooper Alan, "The Essentials of User Interface Design", 4th Edition, Wiley Dream Tech Ltd., New Delhi, 2014.



	SE OUTCOMES: mpletion of the course, the students will be able to	BT Mapped (Highest Level)
CO1	interpret the principles and importance of user interface design	Understanding (K2)
CO2	illustrate user interface with menus and navigation menu	Understanding (K2)
CO3	elaborate screen based and custom controls	Understanding (K2)
CO4	demonstrate window presentation styles and its types	Applying (K3)
CO5	apply the principles of screen design and technological considerations in interface design	Applying (K3)

	Mapping of COs with POs and PSOs													
COs/POs	PO1	PO2	PO3	PO4	PO5	PO6	PO7	PO8	PO9	PO10	PO11	PO12	PSO1	PSO2
CO1	2	1											3	2
CO2	2	1											3	2
CO3	2	1											3	2
CO4	3	2	1	1									2	3
CO5	3	2	1	1									2	3
1 – Slight, 2 -	– Modera	ate, 3 –	Substar	ntial, BT-	Bloom	's Taxo	nomy							

ASSESSMENT PATTERN - THEORY							
Test / Bloom's Category*	Remembering (K1) %	Understanding (K2) %	Applying (K3) %	Analyzing (K4) %	Evaluating (K5) %	Creating (K6) %	Total %
CAT1	50	50					100
CAT2	40	60					100
CAT3	30	50	20				100
ESE	30	50	20				100



ELECTIVE - II

20BCE04 - INTERNET OF THINGS

Programme & Branch	B.Sc - Computer Systems and Design, Information Systems and Software Systems	Sem.	Category	L	Т	Р	Credit
Prerequisites	Computer Networks	5	PE	3	0	0	3

Preamble To provide an in-depth introduction to IoT and to start off with a hands on approach towards building and analyzing IoT applications.

UNIT -I Introduction to IoT:

Introduction – IoT Ecosystem – IoT Reference Model – Level 1 Physical Devices and Controllers – Level 2 Connectivity – Level 3 Edge Computing – Level 4 Data Accumulation – Level 5 Data Abstraction – Level 6 Application – Level 7 Collaboration and Processes – Security in the IoT.

9

9

9

9

9

Total:45

UNIT- II Transducers, Sensors and Actuators:

Defining Transducers, Sensors and Actuators – Introduction to Transducers – Introduction to Sensors – Introduction to Actuators – Interfacing Concepts to Embedded Systems – Wireless Sensor Networks and its Technologies – Network Topologies in Wireless Sensor Networks – Issues and Challenges of a Wireless Sensor Networks – Participating Wireless Sensing Technologies – RFID – LoRa.

UNIT- III IoT Protocols, Domains and Platform Design:

IoT Protocols – Protocol Classification – MQTT – XMPP – DDS – AMQP – COAP – Representational State Transfer – Comparison of the Protocols - Domain Specific IoT: Introduction – Home Automation – Smart Cities – Environment – Retail – Logistics – Agriculture – Health and Lifestyle - IoT Platform Design methodology.

UNIT- IV IoT Physical Devises and Endpoints RaspberryPi:

Introduction to RaspberryPi – Exploring the RaspberryPi Learning Board – RaspberryPi Operating Systems – Operating System Setup on RaspberryPi – RaspberryPi Commands – Programming RaspberryPi with Python.

UNIT- V IoT Use Cases:

Asset Management – Introduction - Expected Benefits – Electronic Maintenance in the M2M Era - Hazardous goods management in the M2M Era - The Smart Grid – Introduction - Smart Metering - Smart House - Smart Energy City - Commercial Building Automation - Smart Cities.

TEXT BOOK:

1. Srinivasa K.G,Siddesh G.M. and Hanumantha Raju R. "Internet of Things", Cengage Learning India, Delhi, 2019 for UNIT I,II,III,IV.

2. Jan Holler., Vlasios Tsiatsis., Catherine Mulligan., Stamatis Karnouskos., Stefan Avesand., David Boyle." From Machine-to-Machine to the Internet of Things Introduction to a New Age of Intelligence", Academic Press, Elsevier, USA, 2014 for UNIT V.

REFERENCES:

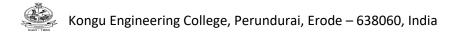
1.	Arshdeep Bahga and Vijay Madisetti"Internet of Things: A Hands-on Approach", Universities Press, Hyderabad, 2020
2.	Jamil Y.Khan and Mehmet R.Yuce."Internet of Things (IoT) Systems and Applications", Jenny Stanford Publishing, Singapore, 2019.



	SE OUTCOMES: mpletion of the course, the students will be able to	BT Mapped (Highest Level)
CO1	interpret the basics of Internet of Things and its recent trends.	Understanding (K2)
	acquire knowledge on how to initiate, activate, collect data using Transducers, Sensors and Actuators.	Understanding (K2)
CO3	summarize IoT protocols, domains and higher level design platforms for developing IoT applications.	Understanding (K2)
CO4	develop prototypes of IoT using Raspberry Pi.	Applying (K3)
CO5	identify some of the core use cases for M2M and IoT	Applying (K3)

	Mapping of COs with POs and PSOs													
COs/POs	PO1	PO2	PO3	PO4	PO5	P06	P07	PO8	PO9	PO10	P011	PO12	PSO1	PSO2
CO1	2	1											2	3
CO2	2	1											2	3
CO3	2	1											2	3
CO4	3	2	1	1									3	2
CO5	3	2	1	1									3	2
1 – Slight, 2 -	- Modera	te, 3 – S	ubstanti	al, BT- E	Bloom's	Taxonor	ny							

	ASSESSMENT PATTERN - THEORY										
Test / Bloom's Category*	Remembering (K1) %	Understanding (K2) %	Applying (K3) %	Analyzing (K4) %	Evaluating (K5) %	Creating (K6) %	Total %				
CAT1	30	70					100				
CAT2	30	70					100				
CAT3	20	50	30				100				
ESE	20	60	20				100				



20BSE03 - ENTERPRISE RESOURCE PLANNING

Programme& Branch	B.Sc - Software Systems	Sem.	Category	L	т	Р	Credit
Prerequisites	Database Management Systems	V	PE	3	0	0	3

Preamble	This course is intended to provide the basic concepts of ERP, technologies, pre and post implementation activiti modules of various business functions.	es and
Unit - I	Overview:	9

Introduction - Business Functions and processes - Integrated Management Information - Enterprise Role - Business Model - Integrated Data Model – Introduction to ERP: ERP myths - Advantages of ERP - Risks of ERP - Benefits of ERP.

Unit - II ERP and Technology:

Business Intelligence - Business Process Reengineering - Product Life Cycle Management - Supply Chain Management - Customer Relationship Management - ERP Security.

Unit - III ERP Pre-Implementation Tasks:

Implementation Challenges - ERP Implementation Strategies - ERP Implementation Life Cycle - Pre-Implementation Tasks - ERP Project Teams - Process Definition - Vendors and Consultants.

Unit - IV ERP Implementation Activities:

Data Migration - Project Management and Monitoring - Post Implementation Activities - Success and Failure of an ERP Implementation – Case study: SAP at Coca-Cola Hellenic Bottling company - SAGE at Reuters Market Light (RML).

Unit - V ERP Modules:

ERP Modules: Business Modules of an ERP Package - Finance - Manufacturing - Human Resource - Plant Maintenance - Materials Management - Quality Management - Marketing - Sales, Distribution and Service – Case study: EPICOR at Howe Corporation - SAP at Tata Iron and Steel Co Ltd (Tisco).

Total:45

9

9

9

9

1. Alexis Leon, "ERP Demystified", 3rd Edition, Mcgraw Hill Education, 2018.

TEXT BOOK: REFERENCES:

1. K. Ganesh, Sanjay Mohapatra, S. P. Anbuudayasankar, P. Sivakumar, "Enterprise Resource Planning Fundamentals of Design and Implementation", 1st Edition, Springer 2016.

2. Alexis Leon, "Enterprise Resource Planning", 3rd Edition, Tata McGraw-Hill, New Delhi, 2017.

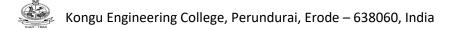


	COURSE OUTCOMES: On completion of the course, the students will be able to				
CO1	describe the business model and ERP myths and benefits.	Understanding (K2)			
CO2	interpret the management of the product, supply chain and customer relationship.	Understanding (K2)			
CO3	infer the challenges faced and contracts signed during the implementation of ERP.	Understanding (K2)			
CO4	demonstrate the success and failure factors to be notified while implementing the ERP.	Applying(K3)			
CO5	apply the various modules to be analyzed in term of ERP.	Applying(K3)			

	Mapping of COs with POs and PSOs													
COs/POs	PO1	PO2	PO3	PO4	PO5	P06	PO7	PO8	PO9	PO10	PO11	PO12	PSO1	PSO2
CO1	2	1							1				2	3
CO2	2	1							1				3	2
CO3	2	1							1				3	2
CO4	3	2	1	1					2	1			2	3
CO5	3	2	1	1					2	1			2	3
1 – Slight, 2 –	Modera	te 3_9	Substan	tial RT-	Bloom	s Taxor	omv							

1 – Slight, 2 – Moderate, 3 – Substantial, BT- Bloom"s Taxonomy

ASSESSMENT PATTERN - THEORY											
Test / Bloom's Category*	Remembering (K1) %	Understanding (K2) %	Applying (K3) %	Analyzing (K4) %	Evaluating (K5) %	Creating (K6) %	Total %				
CAT1	40	60					100				
CAT2	40	60					100				
CAT3	20	60	20				100				
ESE	30	50	20				100				



20BSE04 - Software Metrics

Programme & Branch	B.Sc & Software Systems	Sem.	Category	L	Т	Р	Credit
Prerequisites	Software Engineering	v	PE	3	0	0	3

Preamble	To impart knowledge about assessing software development projects with basic measurements and data collection	า
	techniques.	

UNIT -I Basics of Measurement :

Measurement in Everyday life – Measurements in Software Engineering – Scope of Software metrics – Basics of Measurement: Representational theory of measurement – Measurement and models – Measurement Scales and Scale Types.

UNIT -II Goal based framework for software measurement:

A Goal based Framework for software Measurement – Classifying Software Measures – Determining What to Measure – Empirical investigation: Principles of Empirical studies – Planning Experiments – Process Model for Performing Experiments – Key Experimental design concepts – Types of experiment design – Selecting an experiment design.

UNIT -III Software metrics data collection:

Defining good data – Data collection for incident reports – Problem with problems – Failures – Faults – Changes – How to collect data – Data collection Forms – Tools – Reliability of Data Collection Procedures.

UNIT -IV Measuring Internal Product Attributes:

Size – Properties of software size – Code size – Design size – Requirements analysis and specification size – Functional size measures and Estimators – Measuring internal product attributes: Structure – Aspects of structural measures – Control flow structure of program units.

UNIT- V Measuring External Product attributes:

Modeling software quality – Early models – Define your own Models – ISO standard quality models – Measuring aspects of quality – Usability measures – Maintainability measures – Security measures – External view of security – Internal attributes affecting security.

TEXT BOOK:

Total: 45

9

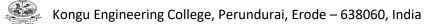
9

9

9

9

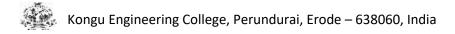
1.	Norman Fenton, James Bieman, "Software Metrics: A Rigorous and Practical Approach", 3rd Edition, CRC Press, Florida, 2015.
RE	FERENCES:
	Ravindranath Pandian . C "Software Metrics – A guide to Planning ,Analysis and Application " AUERBACH Publications 2011 Special Edition
2.	Pressman Roger S, "Software Engineering: A Practitioner"s Approach", 7th Edition, McGraw-Hill, 2017.



	SE OUTCOMES: mpletion of the course, the students will be able to	BT Mapped (Highest Level)
CO1	outline the fundamentals of software measurement	Understanding (K2)
CO2	illustrate the framework of measurement and empirical investigation	Understanding (K2)
CO3	interpret the data collection for software measurements	Understanding (K2)
CO4	apply the size and structural measures in software analysis	Applying (K3)
CO5	make use of the external product attributes	Applying (K3)

	Mapping of COs with POs and PSOs													
COs/POs	P01	PO2	PO3	PO4	PO5	PO6	P07	PO8	PO9	PO10	P011	PO12	PSO1	PSO2
CO1	2	1											2	3
CO2	2	1											2	3
CO3	2	1											2	3
CO4	3	2	1	1									2	3
CO5	3	2	1	1									3	3
– Slight, 2 –	Moderat	te, 3 – S	ubstantia	al, BT- E	Bloom's T	Faxonon	ny	I		1	1			1

	ASSESSMENT PATTERN - THEORY													
Test / Bloom's Category*	Remembering (K1) %	Understanding (K2) %	Applying (K3) %	Analyzing (K4) %	Evaluating (K5) %	Creating (K6) %	Total %							
CAT1	40	60					100							
CAT2	40	60					100							
CAT3	30	40	30				100							
ESE	20	60	20				100							



SEMESTER VI – ELECTIVE III

20BCE07 – DEEP LEARNING

Branch	B.Sc & Computer Systems and Design, Information Systems and Software Systems	Sem.	Category	L	т	Р	Credit
Prerequisites	Artificial Intelligence and Machine Learning	6	PE	3	0	0	3

Preamble To focus on the fundamental concepts, applications and architecture of deep neural networks and open-source framework for Deep Learning.

Unit – I Fundamentals of Neural networks:

The Learning Machines – Linear Algebra – Scalars – Vectors – matrices – Tensors – Hyperplanes – Relevant Mathematical Operations – Converting Data into Vectors – Types of Machine Learning – Classification Problem – The Regression Problem – Overfitting and Underfitting – Bias and Variance – Overview of Artificial Neural Networks – Biological Neurons – Types of Artificial Neural Networks – Optimization Techniques – Vanishing Gradient Problem – Exploding Gradient Problem – Weight Initialization – Deep Learning.

Unit – II Convolutional Neural Network:

Introduction – Components of CNN Architecture – Convolution Layer – Pooling of Downsampling Layer – Flattening layer – Fully Connected Layer – Rectified Liner Unit Layers – Exponential Linear Unit – Unique Properties of CNN – Architectures of CNN – Applications of CNN.

Unit – III Recurrent Neural Network:

Introduction – Simple Recurrent Neural Network – Training an RNN – Backpropagation Through Time Illustration – RNN Topology – Challenges with Vanishing Gradients – Bidirectional and Stateful RNNs – Long Short Term Memory – LSTM Implementation – Gated Recurrent Unit – Deep Recurrent Neural Network.

Unit – IV Autoencoder:

Introduction – Features of Autoencoder – Types of Autoencoder – Vanilla Autoencoder – Multilayer Autoencoder – Stacked Autoencoder – Deep Autoencoder – Denoising Autoencoder – Convolutional Autoencoder – Regularization in Autoencoder.

Unit – V Restricted Boltzmann Machine and Open source Frameworks for Deep Learning:

Boltzmann Machine – Relation to Hopfield Networks – RBM Architecture – Example – Types of RBM – Environmental Setup – Deep Learning with Python – Scientific Python – Frameworks – Hardware Support for Deep learning.

Total: 45

9

9

g

9

9

TEXT BOOK:

1 Lovely Rose S, Ashok Kumar L and Karthika Renuka, "Deep Learning Using Python", 1st Edition, Wiley India Pvt. Ltd, New Delhi, 2020.

REFERENCES:

1 Ian Goodfellow, Yoshua Bengio and Aaron Courville, "Deep Learning", 1st Edition, MIT Press, 2016.

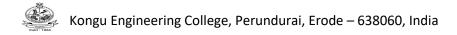
2 Josh Patterson and Adam Gibson, "Deep Learning A practitioner's Approach", 1st Edition, O'Reilly Media Inc., 2017.



	OURSE OUTCOMES: completion of the course, the students will be able to								
CO1	explain the fundamentals of neural networks	Understanding (K2)							
CO2	design the layers of convolutional neural network	Applying (K3)							
CO3	apply the concepts of recurrent neural network	Applying (K3)							
CO4	summarize the features and types of autoencoders	Understanding (K2)							
CO5	illustrate the open source frameworks for deep learning	Understanding (K2)							

	Mapping of COs with POs and PSOs													
COs/PO s	PO1	PO2	PO3	PO4	PO5	PO6	P07	PO8	PO9	PO10	P011	PO12	PSO1	PSO2
CO1	2	1											2	3
CO2	3	2	1	1									2	3
CO3	3	2	1	1									2	3
CO4	2	1											2	3
CO5	2	1											2	3
– Slight, 2 –	Modera	ate, 3 – S	Substan	tial, BT-	- Bloom	"s Taxo	nomy							

	ASSESSMENT PATTERN – THEORY													
Test / Bloom's Category*	Remembering (K1) %	Understanding (K2) %	Applying (K3) %	Analyzing (K4) %	Evaluating (K5) %	Creating (K6) %	Total %							
CAT1	40	50	10				100							
CAT2	40	40	20				100							
CAT3	40	60					100							
ESE	40	40	20				100							



20BSE05 - ETHICAL HACKING

Programme& Branch	B.Sc – Software Systems	Sem.	Category	L	Т	Р	Credit
Prerequisites	Software Engineering	VI	PE	3	0	0	3

Preamble To impart the security fundamentals, networking concepts and technical foundation related to ethical hacking. The course discloses all the methodology and issues related to hacking and threats Unit - I Introduction to Ethical Hacking: 9 Security Fundamentals : Goals --- Risk, Assets, Threats, and Vulnerabilities - Backing Up Data - Exploit - Risk Assessment - Security Testing : Black Box, White Box, Gray Box – Types- Hacker and Cracker Descriptions- Ethical Hackers : Required Skills – Modes of Ethical Hacking Unit - II **Technical Foundations of Hacking:** 9 The Attacker's Process : Performing Reconnaissance and Footprinting – Scanning and Enumeration – Gaining Access – Escalation of Privilege – Maintaining Access- Covering Tracks and Planting Backdoors – Ethical Hacker's Process – Security and the Stack : OSI Model Anatomy of TCP/IP Protocols Unit - III Footprinting and Scanning: 9 Information Gathering: Documentation – Organization's Website – Job Boards – Employee and People Searches – EDGAR Database – Google Hacking – Usenet – Registrar Query – DNS Enumeration – Determining the Network Range – Identifying Active Machines – Finding Open Prot and Access Points.

Unit - IV Fingerprinting and System Hacking:

OS Fingerprinting – Fingerprinting Services– Mapping the Network Attack Surface – System Hacking: Password Attacks – Guessing – Sniffing –key logging- Owning the Box – Windows and Linux Authentication Types – Cracking Passwords – Rootkits -File Hiding and Covering Tracks

Unit - V Malware Threats::

Viruses and Worms –Types – Payloads – well-known viruses –Tools – Trojans- Types - Goals – Infection Mechanisms- Tools–Convert Communication – Keystroke Logging and Spyware- Hardware – Software- Malware Countermeasures- Detecting Malware – Antivirus -Analyzing Malware

Total:45

9

9

TEXT BOOK:

1. Michael Gregg, "Certified Ethical Hacker (CEH) Version 9 Cert Guide", 2 Edition, Pearson Publication, 2018.

REFERENCES:

1.	Dr. Allen Harper, Stephen Sims, Micheal Baucom, "Gray Hat Hacking The Ethical Hacker's Handbook", 5 Edition, 2018.
2	Detrick Engeherateen, "The Decise of Lecking and Departmention Testing", 2 Edition, Election Syngroup Dublications, 2012

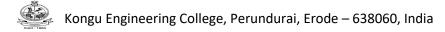
2. |Patrick Engebretson, "The Basics of Hacking and Penetration Testing", 2 Edition, Elsevier Syngress Publications, 2013.



	SE OUTCOMES: npletion of the course, the students will be able to	BT Mapped (Highest Level)							
CO1	Understanding (K2)								
CO2	Understanding (K2)								
CO3	discriminate the foot printing and scanning	Applying (K3)							
CO4	investigate finger printing and scanning	Applying (K3)							
CO5	categorize malware threats like viruses and worms								

	Mapping of COs with POs and PSOs														
COs/POs	PO1	PO2	PO3	PO4	PO5	PO6	PO7	PO8	PO9	PO10	PO11	PO12	PSO1	PSO2	
CO1	2	1											1	2	
CO2	2	1											1	2	
CO3	2	1											1	2	
CO4	3	2	1	1									2	3	
CO5	3	3	2	2	1								3	3	
I – Slight, 2 –	Moderate	ə, 3 – Su	bstantia	I, BT- Bl	oom's Ta	axonomy	/								

	ASSESSMENT PATTERN - THEORY									
Test / Bloom's Category*	Remembering (K1) %	Understanding (K2) %	Applying (K3) %	Analyzing (K4) %	Evaluating (K5) %	Creating (K6) %	Total %			
CAT1	50	50					100			
CAT2	30	50	20				100			
CAT3	15	25	40	20			100			
ESE	15	40	30	15			100			



20BCE09 BLOCKCHAIN TECHNOLOGIES

Programme & Branch	B.Sc - Computer Systems and Design, Information Systems and Software Systems	Sem.	Category	L	Т	Р	Credit
Prerequisites	Computer Networks	6	PE	3	0	0	3

Preamble This course covers the conceptual application aspects of blockchain, fundamental design and architectural primitives along with various use cases from different application domains.

9

9

9

9

9

Total:45

UNIT -I Introduction to Blockchain:

Processing a financial Transactions-Ledger-Concept of trustless system-General elements of blockchain-Types of blockchain-Byzantine generals problem- Components and structure of blockchain: blocks – chain – hashing – digital signatures– miners – validators – smart contracts - speed – decentralization Vs distributed systems

UNIT -II Cryptography and Mechanics Behind Blockchain:

Principles of security– historical perspectives – classical cryptography- types of cryptography – symmetric – asymmetric – signatures – hashing. Bitcoin: History – Why bitcoin – keys and addresses – transactions – blocks – bitcoin network – wallets.

UNIT- III Consensus, Cryptocurrency wallets, Hyperledger:

Practical Byzantine fault tolerance algorithm – Proof of Work - Proof of Stake - Proof of Authority - Proof of Elapsed time. Cryptocurrency Wallets: Introduction to cryptocurrency wallets: Transactions - Types of cryptocurrency wallets – Tenancy. Hyperledger and Enterprise Blockchains: Hyperledger Sawtooth - Hyperledger Fabric.

UNIT- IV Ethereum:

Introducing Ethereum - Components of Ethereum - Ethereum accounts - Ethereum network - Ethereum clients - Ethereum gas - Ethereum virtual machine - Ethereum block - Ether.

UNIT- V Solidity & Smart Contracts:

Basics of solidity- Programming in solidity: Laying out a solidity file- Importing Files- Commenting-Tags-Structure of a contract: State variables-Functions-Events-Types-Reference Type- Mapping-Ethereum Development.

TEXT BOOK:

1. Brenn Hill, Samanyu Chopra, Paul Valencourt, "Blockchain Quick Reference: A guide to exploring decentralized blockchain application development", 1st Edition, Packt Publishing, 2018

REFERENCES:

1. Andreas Antonopoulos, "Mastering Bitcoin: Programming the open blockchain", 2nd Edition, O"Reilly Media, 2017

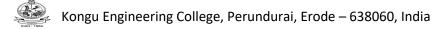
2. Melanie Swan, "Blockchain: Blueprint for a New Economy", 1st Edition, O"Reilly Media, 2015.



	COURSE OUTCOMES: On completion of the course, the students will be able to						
CO1	illustrate the workings of blockchain	Understanding (K2)					
CO2	explain various cryptographic algorithms in blockchain	Understanding (K2)					
CO3	outline cryptocurrency and consensus used in blockchain.	Understanding (K2)					
CO4	describe the working principle of Ethereum and Virtual Machine.	Understanding (K2)					
CO5	develop a distributed application using Ethereum and Solidity	Applying (K3)					

Mapping of COs with POs and PSOs														
COs/POs	PO1	PO2	PO3	PO4	PO5	PO6	P07	PO8	PO9	PO10	PO11	PO12	PSO1	PSO2
CO1	2	1											2	3
CO2	2	1	3										2	3
CO3	2	1	2	1	3	2			2				2	3
CO4	2	1	2	2	2	3			1				2	3
CO5	3	2	1	1	1	2			3				2	3

	ASSESSMENT PATTERN - THEORY									
Test / Bloom's Category*	Remembering (K1) %	Understanding (K2) %	Applying (K3) %	Analyzing (K4) %	Evaluating (K5) %	Creating (K6) %	Total %			
CAT1	40	60					100			
CAT2	30	70					100			
CAT3	30	70					100			
ESE	40	40	20				100			



SEMESTER VI - ELECTIVE IV

20BCE10 - BIG DATA ANALYTICS

Programme& Branch	B.Sc – Computer Systems and Design, Information Systems and Software Systems	Sem.	Category	L	Т	Р	Credit
Prerequisites	DATABASE MANAGEMENT SYSTEMS	6	PE	3	0	0	3

Preamble This course imparts the knowledge about Big Data, develop skill set in analyzing of Big data and get insights on data streaming.

9

9

9

9

9

Total: 45

Unit – I Digital Data and Big Data:

Types of Digital Data: Classification of Digital Data – Introduction to Big Data: Characteristics of Data – Evolution – Definition – Challenges – Volume, Velocity and Variety – Other Characteristics of Big Data – Need for Big Data – Information Consumer or We Produce Information – Traditional BI vs Big Data – Typical Data Warehouse Environment – Hadoop Environment – New Today – Changing in Realms of Big Data.

Unit – II Big Data Analytics and Technology Landscape:

Big Data Analytics: Introduction – Sudden Hype – Classifications of Analytics – Greatest Challenges – Top Challenges Facing Big Data – Importance of Big Data Analytics – Kind of Technologies – Data Science – Data Scientist – Terminologies Used in Big Data Environment– Base – Top Analytical Tools – Big Data Technology Landscape: NoSQL – Hadoop.

Unit – III Hadoop and Map Reduce:

Hadoop: Introduction – Need for Hadoop – Why not RDBMS – RDBMS vs Hadoop – Distributed Computing Challenges – History – Hadoop Overview – Use Case of Hadoop – Hadoop Distributors – Hadoop Distributed File System – Processing Data with Hadoop – Managing Resources and Applications with Hadoop Yarn – Interacting with Hadoop Eco System – Map Reduce Programming: Introduction – Mapper – Reducer – Combiner – Partitioner – Searching – Sorting – Compression.

Unit – IV Cassandra:

Apache Cassandra – Features of Cassandra – CQL Data Types – CQLSH – Keyspaces – Crud – Collections – Using a Counter – Time to Live –Alter Commands – Import and Export – Querying System Tables – Practice Examples.

Unit – V Spark and Streaming:

Spark and Big data analytics: Introduction – Spark – Introduction to data analysis with Spark – Programming using RDD and MLIB – Data ETL – Analyting, Reporting and Visualizing – Spark Streaming: Introduction – Data stream concept and Management – Stream computing aspects – Frequent Itemset – Real – Time Analytics platform.

TEXT BOOK:

- 1. Seema Acharya , Subhashini Chellapan, "Big Data And Analytics", 2nd Edition, Wiley, 2019 for Unit I,II,III,IV.
- 2. Raj Kamal, Preeti Saxena, "Big Data Analytics, Introduction to Hadoop, Spark, and Machine–Learning",1st Edition, McGraw Hill Education Private Limited,2019 for Unit V.

REFERENCES:

1.	Bill Franks, "Taming the Big Data Tidal Wave", 1st Edition, Wiley Reprint, 2014.	j
2.	DJ Editorial Services, "Big Data Black Book", 1st Edition, Dreamtech Press, 2016.	



	RSE OUTCOMES: mpletion of the course, the students will be able to	BT Mapped (Highest Level)
CO1	outline the concepts of digital data and big data	Understanding(K2)
CO2	interpret the big data analytics and technology landscape	Understanding(K2)
CO3	illustrate Hadoop and map reduce framework	Understanding(K2)
CO4	design Cassandra query expressions	Applying (K3)
CO5	apply Spark tool to process real time data from various sources	Applying (K3)

	Mapping of COs with POs and PSOs													
COs/POs	P01	PO2	PO3	PO4	PO5	P06	PO7	PO8	PO9	PO10	PO11	PO12	PSO1	PSO2
CO1	2	1											2	3
CO2	2	1	3										2	3
CO3	2	1	2	1	3	2			2				2	3
CO4	3	2	2	2	2	3			1				3	3
CO5	3	2	1	1	1	2			3				3	3
1 – Slight 2 -	- Modera	te 3 - S	uhstanti	al BT_	Bloom's	Taxono	mv							

1 – Slight, 2 – Moderate, 3 – Substantial, BT– Bloom's Taxonomy

ASSESSMENT PATTERN – THEORY Test / Bloom's Remembering Understanding Applying Analyzing Evaluating Creating Total (K5) % (K3) % Category* (K1) % (K2) % (K4) % (K6) % % 70 CAT1 30 100 CAT2 70 100 30 CAT3 10 50 40 100 ESE 20 50 30 100

20BSE06 - AGILE SOFTWARE DEVELOPMENT

Programme& Branch	B.Sc – Software Systems	Sem.	Category	L	Т	Ρ	Credit
Prerequisites	Software Engineering	VI	PE	3	0	0	3

Preamble To implement agility anywhere that enables to cope with changes in our life, in our team and in our organizations. Agility focuses on change, trust, quality measures, globalization and leadership in software development.

Unit - I Introduction to Agile Software Development and Teamwork:

Perspectives on Software Engineering - Agile Manifesto – Applications of Agile Software Development - Data about Agile Software Development in Learning Environments-Teamwork: Role Scheme in Agile Teams - Dilemmas in Teamwork - Teamwork in Learning Environments.

Unit - II Customers, Users and Time:

Conceptual Framework for Change Introduction - Transition to an Agile Software Development Environment - Leadership: Leaders -Coaches - Delivery - Cyclicality.

Unit - III Measures, Quality, Learning and Abstraction:

Measures - Quality: The Agile Approach to Quality Assurance - Test Driven Development - Measured TDD –Learning- Abstraction: Abstraction Levels in ASD.

Unit - IV Trust, Globalization and Reflection:

Software Intangibility and Process Transparency - Game Theory Perspective in Software Development - Ethics in Agile Teams -Diversity - Globalization: The Agile Approach in Global Software Development - Application of Agile Principles in Non-Software Projects - Reflection: Reflective Practitioner Perspective - Retrospective

Unit - V Change, Leadership, Delivery and Cyclicality:

Conceptual Framework for Change Introduction - Transition to an Agile Software Development Environment - Leadership: Leaders · Coaches - Delivery - Cyclicality.

Total: 45

9

9

9

9

9

1. Hazzan Orit, Dubinsky Yael, "Agile Software Engineering", 1st Edition, Springer, 2014.

TEXT BOOK: REFERENCES:

1.	Stober Thomas, Hansmann Uwe, "Agile Software Development: Best Practices for Large Software Development Projects", 1st Edition, Springer, 2014.
2.	James A. Crowder, Shelli Friess, "Agile Project Management: Managing for Success", 1st Edition, Springer, 2016.



	DURSE OUTCOMES: n completion of the course, the students will be able to						
CO1	outline the perspectives of software engineering, applications and teamwork of agile software development	Understanding (K2)					
CO2	explain about users of software, time related issues and time management in the agile projects	Understanding (K2)					
CO3	compute the quality measures and abstraction levels of agile software development	Applying (K3)					
CO4	elucidate the perspective, ethics, diversity and globalization of agile software development	Understanding (K2)					
CO5	apply conceptual framework , development environment and leadership of Agile software engineering	Applying (K3)					

	Mapping of COs with POs and PSOs													
COs/POs	PO1	PO2	PO3	PO4	PO5	P06	P07	PO8	PO9	PO10	PO11	PO12	PSO1	PSO2
CO1	2	1											3	2
CO2	2	1							2		2	1	1	3
CO3	3	2	1	1	2				1		3	2	2	3
CO4	2	1	2	3	3				3		3	3	3	2
CO5	3	2	1	1	2				2		2	2	2	3
1 – Slight, 2 –	Modera	ate, 3 – S	Substan	tial, BT-	Bloom"	s Taxor	nomy							

ASSESSMENT PATTERN - THEORY											
Test / Bloom's Category*	Remembering (K1) %	Understanding (K2) %	Applying (K3) %	Analyzing (K4) %	Evaluating (K5) %	Creating (K6) %	Total %				
CAT1	40	60					100				
CAT2	30	60	10				100				
CAT3	40	50	10				100				
ESE	40	50	10				100				



20BCE12-SOFTWARE PROJECT MANAGEMENT

	B.Sc – Computer Systems and Design, Information Systems and Software Systems	Sem.	Category	L	Т	Р	Credit
Prerequisites	Software Engineering	6	PE	3	0	0	3

Preamble To apply the managerial aspects of software and focus on planning, monitoring and controlling various activities in a project.

Unit- I Introduction:

Introduction to Software Project Management – Project Evaluation and Programme Management: Introduction – A Business Case – Project Portfolio Management - Evaluation of Individual Projects - Cost benefit Evaluation Techniques - Risk Evaluation - Programme Management - Managing the Allocation of Resources - Strategic Programme Management - Creating a Programme - Aids to Programme Management - Some Reservation about Programme Management - Benefits Management.

Unit - II Project and Activity Planning:

An Overview of Project Planning - Activity Planning: Introduction – The Objectives of Activity Planning – When to Plan - Project Schedules - Projects and Activities – Sequencing and Scheduling Activities - Network Planning Models – Formulating a Network Model – Adding the Time Dimensions – The Forward and Backward Pass – Identifying Critical Path – Activity Float – Shortening the Project Duration - Identifying Critical Activities – Activity on Arrow Networks.

Unit - III Resource Allocation and Progress Monitoring:

Resource Allocation: Introduction – Nature of Resources – Resource Requirements – Scheduling Resources – Creating Critical Paths – Counting the Cost – Publishing the Resource Schedule – Cost Schedules – Scheduling Sequence - Monitoring and Control: Introduction - Creating the Framework - Collecting the Data - Review-Project Termination Review – Visualizing Progress - Cost Monitoring - Earned Value Analysis - Prioritizing Monitoring - Getting the Project Back to Target - Change Control.

Unit - IV Managing Contracts and People in Software Environment:

Managing Contracts: Introduction - Types of Contract - Stages in Contract Placement - Typical Terms of a Contract - Contract Management – Acceptance – Managing People in Software Environments: Introduction - Understanding Behaviour – Organizational Behaviour - Selecting Right Person – Instruction – Motivation – Oldham Hackman Model – Stress – Healthy and Safety - Ethical and Professional Concerns.

Unit - V Working in Teams:

Introduction – Becoming a Team - Decision Making – Organization and Team Structures - Coordination Dependencies – Dispersed and Virtual Teams – Communication Genres – Communication Plans – Leadership.

Total:45

9

9

9

g

9

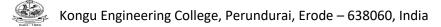
TEXT BOOK:

1 Hughes Bob, Cotterell Mike and Mall Rajib, "Software Project Management", 6th Edition, Tata McGraw- Hill, New Delhi, 2018.

REFERENCES:

1 Roger S Pressman, "Software Engineering- A practitioners Approach", 8th Edition, McGraw-Hill, New York, 2019.

2 Gray Clifford F. and Larson Erik W., "Project Management, the Managerial Process", 7th Edition, McGraw-Hill, New Delhi, 2017.



	COURSE OUTCOMES: On completion of the course, the students will be able to					
CO1	evaluate projects and their characteristics in software development	Applying (K3)				
CO2	apply basic steps in project management and construct network planning models	Applying (K3)				
CO3	describe the issues in project monitoring and control	Understanding (K2)				
CO4	acquire knowledge on project and activity planning	Understanding (K2)				
CO5	summarize different roles in team work	Understanding (K2)				

	Mapping of Cos with Pos and PSOs													
COs/POs	P01	PO2	PO3	PO4	PO5	P06	P07	PO8	PO9	PO10	PO11	PO12	PSO1	PSO2
CO1	3	2	1								2		2	3
CO2	3	2	1								2		2	3
CO3	2	1									2		2	3
CO4	2	1									2		2	3
CO5	2	1							2	2	2		2	3
1-Slight 2-M	Inderate	3_Subs	tantial I	RT-Bloo	m"eTav	onomy								

1-Slight,2-Moderate,3-Substantial,BT-Bloom"sTaxonomy

ASSESSMENT PATTERN-THEORY											
Test / Bloom's Category*	Remembering(K1)%	Understanding(K2)%	Applying(K 3)%	Analyzing(K 4)%	Evaluating(K 5)%	Creating(K 6)%	Total %				
CAT1	30	30	40				100				
CAT2	30	40	30				100				
CAT3	20	50	30				100				
ESE	30	40	30				100				